Campbell Systematic Reviews 2008:16

First published:6 November, 2008Last updated:6 November, 2008

Mentoring Interventions to Affect Juvenile Delinquency and Associated Problems

Patrick Tolan, David Henry, Michael Schoeny, Arin Bass



Colophon

Title	Montoning interventions to effect invenile delinguance and accorded	
The	Mentoring interventions to affect juvenile delinquency and associated problems	
Institution	The Campbell Collaboration	
Authors	Tolan, Patrick, Ph.D., Henry, David, Ph.D. Schoeny, Michael, Ph.D. Bass, Arin, B.A.	
DOI	10.4073/csr.2008.16	
No. of pages	112	
Last updated	6 November, 2008	
Citation	Tolan P, Henry D, Schoeny M, Bass A. Mentoring interventions to affect juvenile delinquency and associated problems. Campbell Systematic Reviews 2008:16 DOI: 10.4073/csr.2008.16	
Copyright	© Tolan et al. This is an open-access article distributed under the terms of the Creative Commons Attribution License, which permits unrestricted use, distribution, and reproduction in any medium, provided the original author and source ar credited.	
Co-registration	None stated.	
Keywords		
Contributions	Patrick Tolan (PT), David Henry (DH), and Michael Schoeny (MS) wrote the text of the protocol. Arin Bass (AB) and MS conducted the searches which PT directed. PT and DH wrote the text of the review, DH, MS, and PT responded to editorial comments and those from external referees.	
Support/Funding	Institute for Juvenile Research, Department of Psychiatry, University of Illinois at Chicago, USA Jerry Lee Foundation, USA	
Potential Conflicts of Interest	None stated.	
Corresponding author	Patrick Tolan, Ph.D. Institute for Juvenile Research University of Illinois at Chicago 1747 W. Roosevelt Rd. Chicago, IL 60608 USA Telephone: +1 312 413 1893	

Campbell Systematic Reviews

Editors-in-Chief	Mark W. Lipsey, Vanderbilt University, USA	
	Arild Bjørndal, Norwegian Knowledge Centre for the Health Services &	
	University of Oslo, Norway	
Editors		
Crime and Justice	David B. Wilson, George Mason University, USA	
Education	Chad Nye, University of Central Florida, USA Ralf Schlosser, Northeastern University, USA	
Social Welfare	Julia Littell, Bryn Mawr College, USA Geraldine Macdonald, Queen's University, UK & Cochrane Developmental, Psychosocial and Learning Problems Group	
Managing Editor	Karianne Thune Hammerstrøm, The Campbell Collaboration	
Editorial Board		
Crime and Justice	David Weisburd, Hebrew University, Israel & George Mason University, USA Peter Grabosky, Australian National University, Australia	
Education	Carole Torgerson, University of York, UK	
Social Welfare	Aron Shlonsky, University of Toronto, Canada	
Methods	Therese Pigott, Loyola University, USA Peter Tugwell, University of Ottawa, Canada	
	The Campbell Collaboration (C2) was founded on the principle that systematic reviews on the effects of interventions will inform and help improve policy and services. C2 offers editorial and methodological support to review authors throughout the process of producing a systematic review. A number of C2's editors, librarians, methodologists and external peer- reviewers contribute.	
	The Campbell Collaboration P.O. Box 7004 St. Olavs plass 0130 Oslo, Norway www.campbellcollaboration.org	

Mentoring Interventions to Affect Juvenile Delinquency and Associated Problems

1.0 Coversheet Title of Review: Mentoring Interventions to Affect Juvenile Delinquency and Associated Problems.

Reviewers: Patrick Tolan Ph.D., David Henry, Ph.D., Michael Schoeny Ph.D., & Arin Bass B.A.

Dates

Final Review Published 6 November 2008

Contact Information for Lead Reviewer:

Institute for Juvenile Research University of Illinois at Chicago 1747 W. Roosevelt Rd. Chicago, IL 60608 Telephone: (312) 413-1893 E-mail: <u>Tolan@uic.edu</u>

Sources of Support

Institute for Juvenile Research, Department of Psychiatry, University of Illinois at Chicago Jerry Lee Foundation

Contributors to the Review

Patrick Tolan (PT), David Henry (DH), and Michael Schoeny (MS) wrote the text of the protocol. Arin Bass (AB) and MS conducted the searches which PT directed. PT and DH wrote the text of the review, DH, MS, and PT responded to editorial comments and those from external referees.

We also want to acknowledge the generous aid in regard to databases and advice from Mark Lipsey, David DuBois, and Steven Aos.

Acknowledgements

The review was conducted with support from the University of Illinois Institute for Juvenile Research and the Jerry Lee Foundation.

Potential Conflicts of Interest

None known.

Synopsis

Mentoring is one of the most commonly-used interventions to prevent, divert, and remediate youth engaged in, or thought to be at risk for delinquent behavior, school failure, aggression, or other antisocial behavior. We conducted a meta-analytic review of selective and indicated mentoring interventions that have been evaluated for their effects on delinquency outcomes for youth (e.g., arrest or conviction as a delinquent, self-reported involvement) and key associated outcomes (aggression, drug use, academic functioning). Of 112 identified studies reported published between 1970 and 2005, 39 met criteria for inclusion. Mean effects sizes were significant and positive for each outcome category. Effects were largest (still moderate by Cohen's differentiation) for delinquency and aggression. However, these categories also showed the most heterogeneity across studies. The obtained patterns of effects suggest mentoring may be valuable for those at-risk or already involved in delinquency and for associated outcomes. Moderator analyses found stronger effects in RCTs compared to quasi-experimental studies, for studies where emotional support was a key process involved in mentoring, and where professional development was a motivation for mentors. However, the collected set of studies are less informative than expected with quite limited detail in studies about what comprised mentoring activity and key implementation characteristics. This limitation encourages caution particularly in interpreting the moderated effects. These findings add to the longstanding calls for more careful design and testing of mentoring efforts to provide the needed specificity to guide effective practice of this popular approach.

Abstract Background

In recent years, mentoring has drawn substantial interest from policymakers, intervention theorists, and those interested in identifying promising and useful evidence-based approaches to interventions for criminal justice and child welfare outcomes (Grossman & Tierney, 1998; Jekliek et al., 2002). Mentoring is one of the most commonly-used interventions to prevent, divert, and remediate youth engaged in, or thought to be at risk for, delinquent behavior, school failure, aggression, or other antisocial behavior (DuBois, Holloway, Valentine, & Cooper, 2002). One account lists over 4500 organizations within the United States that use mentoring to promote youth wellbeing and reduce risk (Rhodes, 2002). Definitions of mentoring vary, but there are common elements. For the purpose of this review, mentoring was defined by the following 4 characteristics: 1) interaction between two individuals over an extended period of time, 2) inequality of experience, knowledge, or power between the mentor and mentee (recipient), with the mentor possessing the greater share, 3) the mentee is in a position to imitate and benefit from the knowledge, skill, ability, or experience of the mentor, 4) the absence of the role inequality that typifies other helping relationships and is marked by professional training, certification, or predetermined status differences such as parent-child or teacher-student relationships. A total of 39 topic and methodologically eligible studies were identified for inclusion in the meta-analysis (out of 112 outcome reports) on delinquency, aggression, drug use, and academic achievement, which are each associated consistently with delinquency involvement or risk for such involvement.

Objectives

This systematic review had the following objectives:

- a) To statistically characterize the evidence to date on the effects of mentoring interventions (selective and indicated) for delinquency (e.g. arrest, reported delinquency), and related problems of aggression drug use, school failure.
- b) To attempt to clarify the variation in effects of mentoring related to program makeup and delivery, study methodology, and participant characteristics.
- c) To help define mentoring in a more systematic fashion than has occurred to date to, in turn, help clarify what constitutes mentoring and what might be key components for future research.
- d) To identify gaps in this research area and make recommendations for further research.
- e) To inform policy about the value of mentoring and the key features for utility.

Search Strategy

The authors of three meta-analyses on mentoring or related topics (1) DuBois et al. (2002) on mentoring in general, 2) Lipsey and Wilson (1998) on delinquency interventions in general, and 3) Aos et al. (2004) on interventions for delinquency and associated social problems) were contacted for databases on reports and coding approaches. In addition, we searched various databases including PsychINFO, Criminal Justice Abstracts, Criminal Justice Periodicals Index, Social Sciences Citation Index (SSCI), Science Citation Index (SCI), Applied Social Sciences Indexes and Abstracts (ASSIA), MEDLINE, Science Direct, Sociological Abstracts, Dissertation Abstracts, Database of Abstracts of Reviews of Effectiveness, and ERIC (Education Resources

Information Center) and the Social, Psychological, Educational and Criminological Trials Register (SPECTR), the National Research Register (NRR, research in progress), and SIGLE (System for Information on Grey Literature in Europe). Finally, the reference lists of primary studies and reviews in studies identified from the search of electronic resources were scanned for any not-yet identified studies that were relevant to the systematic review.

Selection Criteria

- 1. Studies that focused on youth who were at risk for juvenile delinquency or who were currently involved in delinquent behavior. Risk is defined as the presence of individual or ecological characteristics that increase the probability of delinquency in later adolescence or adulthood.
- 2. We included interventions focusing on prevention for those at-risk (selective interventions) and treatment (indicated interventions) that included mentoring as the intervention or one component of the intervention and at least measured impact of the program. We excluded studies in which the intervention was explicitly psychotherapeutic, behavior modification, or cognitive behavioral training and indicated provision of helping services as part of a professional role.
- 3. We required studies to measure at least one quantitative effect on one of the four outcomes (delinquency, aggression, substance use, academic achievement) in a comparison of mentoring to a control condition. Experimental and high quality quasi-experimental designs were included.
- 4. The review was limited to studies conducted within the United States or another predominately English-speaking country and reported in English and to studies reported between 1970 and 2005.

Data collection and Analysis

All eligible studies were coded using a protocol derived from three related prior meta-analyses, with 20% double-coded. The intervention effect for each outcome was standardized using well established methods to calculate an effects size with 95% confidence intervals for each of the four outcomes (if included in that study): delinquency, aggression, drug use and academic achievement. Meta-analyses were then conducted for each independent study within a given outcome (delinquency, aggression, drug use, and academic achievement). Effect sizes for each study were scaled so that a positive effect indicated a desirable outcome (i.e., lower delinquency, drug use, and aggression or higher academic achievement).

Main Results

112 studies were identified as meeting inclusion criteria as focused on delinquency and mentoring. Of these, 39 met the additional criteria for inclusion in the quantitative analyses. 22 were randomized controlled trials and 17 were quasi-experimental studies involving non-random assignment, but with matched comparison groups as was described above. Twenty studies reported delinquency outcomes, 19 reported academic achievement outcomes, 6 reported drug use outcomes, and 6 reported aggression outcomes.

Main effects sizes were positive and statistically significant for all four outcomes, though some studied showed zero or negative effects. Significant variation across studies was also present. For delinquency substantial heterogeneity was found among studies' results (Q(19) = 71.2, p < 0.2)

.01; Range: SMD = -0.18 to SMD = 1.73) and the mean effect size using random effects calculation was SMD = 0.23, 95% CI = 0.11 - 0.36. For aggression some heterogeneity was found among studies' results (Q(19) = 9.78, p < .10; SMD = -0.05 to SMD = 0.95) and the mean effect size using random effects calculation was SMD = 0.40, 95% CI = 0.06 - 0.74. For drug use heterogeneity was substantial (Q(5) = 18.5, p < .01; SMD = -0.13 to SMD = 0.34). The mean effect size using random effects calculation was SMD = 0.13, 95% CI = -0.02 - 0.28. Academic achievement results did not show evidence of heterogeneity (Q(19) = 25.4, ns; SMD = -0.21 to SMD = 0.63), and the weighted random effects estimate of effect size was SMD = 0.08, 95% CI = 0.01 - 0.15.

We compared effect sizes of those studies that were random assignment experimental designs with those that were quasi-experimental and found RCTS had a larger average effect size. We conducted moderator analyses to attempt to determine whether effects differed according to the criteria for selecting participants, key processes of mentoring interventions, presence of other interventions in the study, motivations of mentors, or assessment of quality or fidelity of the intervention. To do so we combined effects across outcomes to provide adequate power for valid analyses and because analyses to check for bias in effects due to outcome suggested no such effect. The analyses were limited due to the relatively limited information about these characteristics extractable from many reports and perhaps may have some limitation in direct application due to this combining of outcomes. We found evidence for moderation when professional development was a motive for becoming a mentor and when emotional support was emphasized within the intervention. Effect sizes did not differ by whether or not other components were used, how risk was identified (environmental versus individual characteristics) or if fidelity adherence and implementation features were assessed.

Reviewers' Conclusions

This analysis of 39 studies on four outcomes measuring delinquency or closely related outcomes suggests mentoring for high-risk youth has a modest positive effect for delinquency, aggression, drug use, and achievement. However, the effect sizes varied by outcome with larger effects for delinquency and aggression than for drug use and achievement. Also, effect sizes varied more for delinquency and aggression than for drug use or academic achievement. We also identified some characteristics that moderated effects that provide some additional understanding for further studies and program preference. RCTS had larger effect sizes than quasi-experimental studies. Effects tended to be stronger when emotional support was a key process in mentoring interventions, and when professional development was an explicit motive for participation of the mentors. While these findings support viewing mentoring as a useful approach for intervention to lessen delinquency risk or involvement, due to limited description of content of mentoring programs and substantial variation in what is included as part of mentoring efforts detracts from that view. The valuable features and most promising approaches can not be stated with any certainty. In fact, there is a remarkable lack of description of key features or basic program organization that is typically provided in empirical reports of effects with not much increase in quality of reports over the time period studied here. Given the popularity of this approach, the promise of benefits should be seen as a strong argument for a concerted effort through quality randomized trials to specify the theoretical and practical components for effective mentoring with high-risk youth. Concordantly, lacking such features, further trials may not add useful knowledge.

2.0 Background for the Review

Mentoring is one of the most commonly-used interventions to prevent, divert, and remediate youth engaged in, or thought to be at risk for, delinquent behavior, school failure, aggression, or other antisocial behavior (DuBois, Holloway, Valentine, & Cooper, 2002). It is the centerpiece of the work of the Boys and Girls Clubs of America. A recent account lists over 4500 organizations within the United States that use mentoring to promote youth wellbeing and reduce risk (Rhodes, 2002).

Definitions of mentoring vary, but there are common elements that can be identified across definitions (DuBois & Karcher, 2005). Most commonly the central feature is a one-on-one relationship between a provider (mentor) and a recipient (mentee) for the potential of benefit for the mentee. For the purpose of this review, mentoring will be defined by the following 4 characteristics: 1) interaction between two individuals over an extended period of time, 2) inequality of experience, knowledge, or power between the mentor and mentee (recipient), with the mentor possessing the greater share, 3) the mentee is in a position to imitate and benefit from the knowledge, skill, ability, or experience of the mentor, 4) absence of role inequality between provider and recipient that typifies most helping or intervention relationships whether based in professional training or certification of the provider or as occurs inherent in parent-child, teacherstudent, or other professional-client relationships. Thus, mentoring differs from professional-client relationships.

When applied to delinquency and other similar outcomes, mentoring usually involves older, usually adult, persons in the community who provide opportunities for imitation, gaining advice, pleasurable recreational activities that show care and interest in the mentee, and emotional support, information, and advocacy through a one-to-one relationship. Such opportunities are thought to foster healthy development and diversion from risk-elevating activities and attitudes (Jekielek, Moore, Hair, & Scarupa, 2002; Rhodes, Spencer, Keller, Lian, & Noam, 2006).

In recent years, mentoring has drawn substantial interest from policymakers, intervention theorists, and those interested in identifying promising and useful evidence-based approaches to interventions for criminal justice and child welfare outcomes (Grossman & Tierney, 1998; Jekielek et al., 2002). The popularity and extensive anecdotal praise for mentoring makes it important to have sound, evidence-based, understanding of its promise. In this study, we conduct a meta-analytic review of mentoring interventions that have been evaluated for their effects on delinquency (e.g., arrest or conviction as a delinquent, self-reported involvement) and three outcomes (aggression, drug use, academic achievement) that often co-occur with delinquency, share risk factors, are often also targets of delinquency interventions and show effects from such efforts (Tolan, 2002).

Unlike many types of intervention, there are a substantial number of studies that evaluate the effects of some form of youth mentoring (Rhodes, Bogat, Roffman, Edelmena, & Galasso, 2002). Critical reviews have focused on the potential benefits of mentoring and characteristics that might be associated with positive effects from mentoring (Hall, 2003; Rhodes, 2002). More recently, several meta-analyses have considered mentoring programs in relation to youth risk, including delinquency (Aos, Lieb, Mayfield, Miller, & Pennucci, 2004, DuBois et al., 2002;

Lipsey & Wilson, 1998). Thus, unlike some areas of intervention for delinquency and related problems, the accumulated literature on mentoring is substantial and has had conceptual and statistical scrutiny. None of the meta-analyses to date correspond exactly with the focus of the present review, but they were very helpful in planning this review. They suggest standards against which to evaluate the completeness of study inclusion and choices about coding and methodological requirements.

Many of the conceptual reviews have been focused on the potential of mentoring as a general approach to youth development promotion and to reduce risk among high risk populations (Jekielek et al., 2002; Rhodes, 2002). The meta-analysis, by DuBois et al. (2002) focused on mentoring efforts related to youth development. Although there was differentiation of "problembehavior" from other outcomes (e.g. educational attainment, vocational) there was not clear emphasis on delinquency indicators as a separate area. Lipsey and Wilson (1998) organized their review around an interest in serious juvenile offenders. Therefore, inclusion was not about delinquency risk in general, precursors such as aggression level, or related outcomes such as substance use or academic functioning. Also, the interventions were coded in such a way that interventions that included mentoring in an array of interventions could not be distinguished from those that focused primarily or exclusively on mentoring. Mentoring was denoted by its mention in the description of a study, but often was considered as one member of a class of interventions with similar features. Aos et al. (2004), undertook their meta-analysis to inform a state legislature about the potential impact, costs and benefits of many empirically tested interventions for delinquency and other youth problems such as early pregnancy. Thus, their emphasis was on specific programs rather than mentoring as a general approach. Moreover, that review only examined the relative effect sizes in relation to costs and potential cost savings rather than the usual focus on methodological issues and other moderators of effects. In addition, they were interested in programs with a high level of empirical support for effects, so that their inclusion criteria were more restrictive than was used here.

The aforementioned conceptual and statistical reviews provided excellent perspectives on mentoring evaluation and valuable benchmarks for guiding this review. In addition, they provided strong data bases from which to organize this review. Because of the generous sharing of information about content and methods by these reviewers (including access to their databases in some cases), this review was able to build efficiently from their prior efforts in determining coding. These prior reviews also helped reduce worry about file drawer and grey material that might be important to consider but not found without thorough searching. Of course, we conducted an independent search to verify the applicable literature, published or not.

The accumulated reviews and the variations in the studies they included also point to the value of this review. Each suggested mentoring programs can have important effects on delinquency and related outcomes. In the DuBois et al. (2002) review, the overall category of problem behavior, which includes delinquency, had the largest effect sizes of any outcome category. However, that review and others noted the variation in effects even among well-designed and completed studies; variation that undercut confidence in the mean effect findings. The field is marked by mixed results (significant positive and negative effects) among the methodological stronger studies (e.g. McCord, 1992; O'Donnell, Lydgate, & Fo, 1979). As that review excluded the McCord Cambridge-Somerville and another major mentoring study, the Diversion Project of

Davidson and colleagues (Davidson & Redner, 1988), the implications for mentoring as a criminal justice intervention are not clear. Both are studies that carried likely substantial impact on overall effect estimates and for design impact or moderator interpretation. Also, a scan of the literature at the outset of the review showed several new pertinent studies since the prior reviews.

Understanding Mentoring Effects

While a relatively large number of studies with some minimal evaluation design features have been found and utilized in prior evaluations of mentoring, there are characteristics of this field that have limited how informative reviews and meta-analyses have been. A major limitation is the lack of specificity in describing the activities and key processes of a given mentoring program and a way to discern clearly what constitutes a mentoring intervention and what are the important or necessary components for mentoring to have occurred (Roberts, Liabo, Lucas, DuBois, & Sheldon, 2004). Among the reports and reviews there is considerable variation in what activities are considered mentoring essentials and which are optional (DuBois & Karcher, 2005). In addition, there has been relatively little work on what might differentiate mentoring from other helping relationships (Rhodes, 2002). Limited intervention description may be because mentoring arose as a voluntary and "indigenous" approach to youth intervention. Thus, many mentoring efforts arose within a given setting without intention to formalize and standardize performance and activities. The practitioners who developed their particular approach may have had less training in and interest in formal evaluation features. As a field of intervention services and as a research focus, there appears to be mixed interest in facilitating more formal operations that will vield more informative and comparable results. Also, because one common basis for mentoring is a view that the positive influence of an interested person providing a supportive relationship is what is helping, there is less interest in trying to specify what activities and processes constitutes mentoring and what among these could explain any benefits derived. For both reasons formalized protocols and systematic training approaches may not have been a priority. Consequently the body of research is remarkable in the limited emphasis on intervention content and interest in relating to a common set of principles, theorized processes, or requisite structures and components. There seems to remain, limited valuing and perhaps even some reluctance to aim for continuity across the field or specificity in applying and describing mentoring efforts that might facilitate scientific understanding of effects. Hence, there are few training, implementation, and dosage parameters that can be identified as having consensus. There are few indications of what is considered essential or critical for mentoring and helpful in distinguishing mentoring from other helping relationships and approaches. Similarly, the reports reviewed here continue an unfortunate tradition of having limited information by intervention science standards and are less informative than needed about what may account for benefits accrued. One of the goals of this effort was to code, to the extent possible, processes, training or implementation features, and activities or components within the mentoring programs to help advance understanding of mentoring, effects found, and potential for further study and use.

One important area to understand the implications of mentoring and its value for affecting juvenile delinquency is the implication that a strong personal relationship between the mentor and mentee is a key to any benefits derived (DuBois et al., 2002; Rhodes et al., 2006). In most cases, a corollary is that the mentor is undertaking this activity, not as a professional in the helping or social service professions, but because of personal interest or sense of duty, often as a

volunteer (Rhodes, 2002). When a person with professional background or duties to provide such services offers mentoring, the emphasis is more on the relationship and the personal interest in the mentee than on specific skills, activities, or formal protocols. Thus, it has been noted that one limitation of mentoring may be that providers may be less accountable as they are volunteers and/or may not be well prepared for challenges of developing and maintaining a relationship with sometimes challenging and less appreciative youth (Grossman & Tierney, 1998). Non-specificity about features such as attrition of providers, motivation of mentors, the use of training, structuring of activities, and adherence of those trained may leave it uncertain why some interventions are helpful and others are not (DuBois et al., 2002). More understanding of what motivates mentors and how different reasons for undertaking mentoring affect mentoring would help in improving effects and understanding effect variations. Similarly, the extent to which there is emphasis on following these procedures and principles thought to be helpful should relate to effect levels.

A second question of importance about mentoring is the relative value of mentoring as a highrisk selective and/or indicated approach (Tolan & Guerra, 1994). Mentoring studies have been applied to high-risk, identified, and general populations of youth with variation within such populations in delinquency specifically or as part of a more general definition of high-risk behavior (DuBois et al., 2002). Some have argued that mentoring represents an alternative view about youth risk, a focus on promoting healthy or positive development through strengthening abilities rather than minimizing exposure to risk or remediation of undesirable behavior and characteristics (Jekielek, et al, 2002). There is evidence that preventive effects for high-risk youth may be quite different from those accrued for the general population (Tolan & Gorman-Smith, 2003). For example, it may be that mentoring is not valuable in affecting delinquency or related outcomes of high risk youth because it is not structured enough and focused on multiple risk factors thought to drive that behavior (Lipsey & Wilson, 1998). Thus, there is a policy interest in whether targeting high-risk youth (selective inclusion) is useful. Therefore, the review undertaken here was focused on youth defined as high-risk for or already engaged in delinquency (Tolan & Gorman-Smith, 2003).

As noted above, theoretical summaries of the field and attempts to relate mentoring to prevention science, developmental psychopathology, and/or youth development literature in general have suggested some likely key features of mentoring (Lipsey & Wilson, 1998; McCord, 1992). From the accumulated writing it can be extracted that mentoring processes of interest are 1) identification of the recipient with the mentor that helps with motivation, behavior, and bonding to conventions; 2) provision of information that might aid the recipient in managing social, educational, legal, family, and peer challenges; 3)advocacy for the recipient in various systems and settings; and 4)emotional support and friendliness to promote self-efficacy, confidence, and sense of mattering (DuBois et al., 2002; Rhodes et al., 2002). Given this abstracted set of potentially contributing processes/activities within mentoring, we coded studies for evidence of each to permit examining how their inclusion may have affected outcome.

Similarly, as others have noted it is common for mentoring to occur as part of a multi-component program, whether as one of several components or as a central focus augmented by additional supporting activities (Aos et al., 2004). This leaves open an important question of the extent to which effects attributed to mentoring might actually be coincidental inclusion with other

effective components. It also leaves undifferentiated to what extent it matters if the delivery with other components is simply as one of a set of substantial program features or if the program is primarily mentoring with some augmentation to help support and enhance the mentoring impact. These questions of interest suggest coding of these features, where discernible might improve understanding of the value of mentoring.

DuBois et al. (2002) recognized these issues in large part and incorporated coding of many such features into their meta-analysis. They denoted an index of what could be considered best practices in youth mentoring based on recommendations of prior reviews and recommendations for establishing effective mentoring programs, such as the National Mentoring Working Group (1991) and coded to the extent possible from source data, each intervention report (DuBois et al., 2002). They included 11 program features to mark how methodic inclusion in the program was, whether mentors and mentees are matched on demographic characteristics, how structured or prescribed activities were, and the frequency or extent of contact. These codes were then amalgamated into an overall index of extent of desired features. While an informative advance about how the extent of features considered useful for good mentoring related to effect size, because it is a single score across many areas it can not indicate the importance of specific features. Also, it may have obscured how many of the reports did not have adequate reporting to fully assess the 11 features.

We attempt to build on efforts of DuBois et al. (2002) to code theoretically and empirically linked valued characteristics, activities, and organization by focusing on the moderating effects of each of several key features related to 1) selectivity in inclusion (high risk versus universal or no selectivity within the population); 2)explicit attention to presence of four key processes such as modeling, emotional support, advocacy, and teaching; 3) whether or not mentoring is a standalone approach in that study or was undertaken along with some other components: 4) the motivation of the mentors in participating; and 5) the extent to which quality of work and fidelity were assessed or emphasized. This coding was considered useful for suggesting what might differentiate mentoring from other similarly intended youth interventions. That despite prior identification of specificity of such features as a major limitation of the mentoring literature, we did not find much improvement over time in the ability to determine details needed to code many of these features for this review. We had to limit our analyses to those features that could be coded for enough studies to enable some useful comparison.

3.0 Objectives of the Review

This systematic review had the following objectives:

- 1. To statistically characterize the evidence to date on the effects of mentoring interventions (preventive and treatment) for delinquency (e.g. official records and self-reported), and the associated problems of aggression drug use, and school failure.
- 2. To examine the heterogeneity of effects for each outcome and the role of methodology in the effects found.
- 3. To examine the relation of a few key aspects of mentoring interventions (e.g. selection vs. universal inclusion, mentor motivation, quality and fidelity control, presence of important features of mentoring, and presence of other interventions) to effects found.

- 4. To suggest important features of existing literature to be further developed and supported to improve how informative evaluations can be and to increase comparability across mentoring efforts.
- 5. To identify gaps in this research area and make recommendations for further research.
- 6. To inform policy about the value of mentoring and the key features for utility.

4.0 Methods

In order to provide a review that is as free of bias as possible, we adopted a systematic review strategy for the research on the effects of mentoring interventions. Prior to beginning this review, the title and associated protocol were reviewed and accepted as a Campbell Collaboration Systematic Review (http://www.campbellcollaboration.org/frontend2.asp?ID=102).

Search strategy for identifying relevant studies.

Three authors have conducted prior meta-analyses on mentoring or related topics: 1) DuBois et al. (2002) on mentoring in general, 2) Lipsey and Wilson (1998) on delinquency interventions in general, and 3) Aos et al. (2004) on interventions for delinquency and associated social problems. Prior to conducting this review, each of these authors allowed us access to some of the materials used in their analyses. Drs. Lipsey and Aos and their colleagues released the actual databases used for their analysis. We found that one or more of these authors had already located many of the studies to be included in this analysis. However, we conducted our own review to locate studies done since these earlier reviews were completed and to locate other studies, including those that were unpublished at the time of these previous analyses. We used dates, sample sizes, authorship, and information provided on studies to determine whether two effects on the same outcome came from the same study. We did not count effect sizes at different follow-up points as independent effects.

Search terms and databases.

We based our search terms on those used by prior meta-analyses. We used a combination of terms in searching electronic databases and research registers. Table 1 shows the search terms used, although slight deviations in key words (including derivative forms of the listed terms) required modification to achieve equivalent searches in some databases (e.g., choosing a broader search term when a narrower term was not supported in the database). We also provide details of combinations of the search terms and some examples of resulting search combinations (shown in the inner cells) in Table 2. We searched the databases using combinations of terms, each of which contained: 1) one of four outcomes (and derivative forms of these terms): delinquency, aggression, substance use, or academic achievement; 2) a cognate of mentoring; and 3) a cognate of intervention

Databases searched.

Databases were selected based on their potential relevance to the topic and to the outcomes of delinquency, academic achievement, aggression, and substance use more generally. The databases searched included PsychINFO, Criminal Justice Abstracts, Criminal Justice Periodicals Index, Social Sciences Citation Index (SSCI), Science Citation Index (SCI), Applied Social Sciences Indexes and Abstracts (ASSIA), MEDLINE, Science Direct, Sociological Abstracts, Dissertation Abstracts, Database of Abstracts of Reviews of Effectiveness, and ERIC (Education Resources Information Center). The following research registers were also searched:

the Social, Psychological, Educational and Criminological Trials Register (SPECTR), the National Research Register (NRR, research in progress), and SIGLE (System for Information on Grey Literature in Europe). Finally, the reference lists of primary studies and reviews in studies identified from the search of electronic resources were scanned for any not yet identified that were relevant to the systematic review.

4.1 Criteria for inclusion and exclusion of studies in the review

Only studies that satisfy all of the following inclusion criteria and none of the following exclusion criteria were included in this review:

Outcomes measured

We focused this systematic review on outcomes related to juvenile delinquency. We included studies with outcome measures of juvenile delinquency, reported by the individual or by others, or derived from archival sources such as arrest or juvenile court records. We also included studies focusing on precursors of delinquency such as aggression or high levels of externalizing problems and studies with two outcomes that are correlated with and frequently co-occur with criminal involvement or delinquency risk (drug abuse and academic achievement/ school failure). As noted above, the specific terms for each outcome are provided in Table 1.

Types of participants

Juvenile delinquency is typically defined as antisocial or criminal behavior by persons under age 18 (Tolan, 2002). In this systematic review of mentoring interventions, we included studies that involved youth who were included because they were currently showing behavior that would constitute juvenile delinquency or were identified and included because they were "at-risk" for juvenile delinquency. At-risk is defined as the presence of individual or ecological characteristics that increase the probability of delinquency in later adolescence or adulthood (Tolan, 2000). Ecological characteristics include family and parenting influences on behavior, residence in neighborhoods with high levels of poverty or crime, exposure to gangs, and other social setting factors (Tolan & Gorman-Smith, 2003). Individual characteristics include high scores on screening measures for aggression, evidence of oppositional defiant or conduct disorders, school failure, or attitudes and beliefs consistent with elevated use of aggression or antisocial behavior (Farrington, 2004).

Intervention Type.

We included interventions focusing on prevention and treatment (referred to as selective and indicated population interventions). In the initial phase of study selection, we sought out any studies that described their interventions as mentoring, that mentioned mentoring as any part of their intervention strategy, or had interventions characterized by any of the four characteristics noted above, whether or not they specifically mentioned mentoring.

Regarding, the defining characteristic of absence of formalized role inequality, previous reviews have differed on the inclusion of studies using professionals as mentors. DuBois et al. (2002) excluded interventions using professional providers, with the exception that some studies that employed mental health professionals as mentors were included under certain conditions (see DuBois et al., 2002; Rhodes, 2002 for those criteria). We differed from this prior review by including studies with mental health providers as mentors if their involvement was unstructured

or limited to a non-specific or support intervention (not psychotherapeutic). Functionally this means inclusion here of some critical studies for the current focus that were not included in the DuBois review, such as the McCord Cambridge-Somerville study(McCord, 1978, 1979).

We then excluded studies in which the intervention was explicitly psychotherapeutic, behavior modification, or cognitive behavioral training. Although we included studies in which mentoring was done as a part of another structured intervention, those studies that were conducted without providing results for the mentoring intervention separately were coded as including either an additional primary intervention (i.e., a major component in addition to mentoring) or an additional secondary intervention (i.e., a minor component in addition to mentoring).

In addition to requiring that studies investigate the effects of a mentoring intervention, as described above, we followed three additional criteria based on those used by Lipsey and Wilson (1998) in their meta-analysis of intervention effects on delinquency. We only included studies that measured at least one quantified outcome variable for the outcome of interest among the four considered here and that provided sufficient data to allow calculate an effect size and decipher its direction. When studies measured a delinquency-related outcome but did not report sufficient detail to allow calculation of an effect size, we attempted to contact the author to obtain additional information. Because of access to the Aos and Lipsey data bases we had a relatively complete rendering of the studies from which such information could be extracted. There were, therefore, very few studies that we were uncertain about whether additional information was obtainable

Research Design

The second criterion for inclusion in this review was that the study design involves a comparison that contrasted an intervention condition involving mentoring with a control condition. Control conditions could be "no treatment," "waiting list," "treatment as usual," or "placebo treatment". To ensure comparability across studies we made an a priori rule to not include comparisons to another experimental or actively applied intervention beyond treatment as usual. However, there were no such cases among the studies otherwise meeting criteria for inclusion.

We coded studies according to whether they were experimental or quasi-experimental designs. To qualify as experimental or quasi-experimental for the purposes of this review, we required each study to meet *at least one* of three criteria: 1) random assignment of subjects to treatment and control conditions or assignment by a procedure plausibly equivalent to randomization; 2) Individual subjects in the treatment and control conditions were prospectively matched on pretest variables and/or other relevant personal and demographic characteristics; 3) Use of a comparison group with demonstrated retrospective pretest equivalence on the outcome variables and demographic characteristics as described below

Randomized controlled trials that met the above conditions were clearly eligible for inclusion in the review. At the other end of inclusion eligibility, single-group pretest-posttest designs (studies in which the effects of treatment are examined by comparing measures taken before treatment with measures taken after treatment on a single subject sample) were never eligible. A few nonequivalent comparison group designs (studies in which treatment and control groups were compared even though the research subjects were not randomly assigned to those groups) were

included. Such studies were only included if they matched treatment and control groups prior to treatment on at least one recognized risk variable for delinquency, had pretest measures for outcomes on which the treatment and control groups were compared and found to be essentially equivalent. We required that non-randomized quasi-experimental studies employed pre-treatment measures of delinquent, criminal, or antisocial behavior, or significant risk factors for such behavior, that were reported in a form that permitted assessment of the initial equivalence of the treatment and control groups on those variables.

Time Period and English Language Criteria

We limited the review to those studies conducted within the United States or another predominately English-speaking country and reported in English. Juvenile subjects did not need to speak English. A study conducted in the United States or Canada with resident Hispanic youth, for example, could have been included.

We limited the review to studies published since 1970. The 35+-year time frame between 1970 and the present (time of completion of search to conduct coding, 2005) is consistent with the time interval used by the review of the literature on delinquency conducted by Lipsey and Wilson (1998).

Coding of Article Characteristics

We double-coded 20% of the new articles (N=24), and calculated inter-coder reliability coefficients for study type (e.g., randomized trial), study quality, participant selection criteria (e.g., individual or behavioral risk), mentor motivations (e.g., survivor of abuse, professional development), and intervention components (e.g., modeling, teaching) using Cohen's *kappa*. We found high reliabilities for study type ($\kappa = 1.0$), study quality ($\kappa = .93$), and selection criteria ($\kappa = .81$). Coders easily determined some mentor motivations such as being a survivor of abuse ($\kappa = .90$), but tended to confuse civic duty and professional development ($\kappa = .68$). Not all categories were coded by either coder in the random sample of studies that were double coded. For example, of the mentoring components (modeling/identification, teaching, and emotional support) only modeling was found in the studies randomly selected for double coding. Final kappa reliabilities all were above .6, a level Landis and Koch (1977) suggested represented full agreement. Coders sought consensus with their supervisors, particularly on difficult-to-code categories such as mentor motivations.

We conducted a separate meta-analysis for each outcome. Each grouping of studies was based on the outcome, such that some studies might be included in more than one meta-analysis due to measuring more than one outcome. This affected 13 studies, two of which had three outcomes. We tested for influence of these studies on effects and found that the effect sizes in studies with single outcomes (SMD = 0.15, 95% CI = 0.06 - 0.24, Z = 3.35, p < .01) were slightly but not significantly lower than the effect sizes in studies with multiple outcomes (SMD = 0.29, 95% CI= 0.12 - 0.45, Z = 3.45, p < .01). Cross-tabulation of multiple outcomes by moderator variables revealed a single significant difference. Studies with a single outcome were more likely to have mentors that were coded as mentoring for professional development reasons than were studies that reported multiple outcomes, $\chi 2$ (1, N=33) = 4.01, p < .05.

Statistical Procedures.

For this study we used inverse-variance meta-analysis with a random-effects model, performed and plotted through the *Metagen* routine in the *R* statistical language. The random effects model addresses the research question of whether the average effects of an intervention in the population are significantly different from zero (Bailey, 1987; Raudenbush, 1994), whereas the fixed effects model addresses the question of the average effect of an intervention in the particular sample. Because our interest was in the population effects of mentoring, we chose to evaluate the random effects model for all variables.

The inverse variance method, as its name suggests, weights individual studies by the inverse of variance of their effect size. Thus, this method requires the calculation of standard errors of the effect sizes. For this purpose, we estimated variances for each effect size according to Hedges and Olkin's (1985, p. 86) Formula 14:

$$\hat{\sigma}_{d_i}^2 = \frac{(n_e + n_c)}{(n_e * n_c)} + \frac{d_i^2}{(n_e + n_c)}$$

where σ_{di}^2 is the estimated variance of the effect size, n_e is the number of experimental subjects, n_c is the number of control subjects, and d_i^2 is the square of the effect size of the study. Finally, we ran each meta-analysis two ways: 1) as an un-weighted model, and 2) weighted by the inverse of the estimated variance.

The effect sizes of the interventions under evaluation were calculated in units of Cohen's (1988) *d*. For studies reporting means, standard deviations, and *N*s of numeric data, the effect size was calculated by dividing the treatment difference less the control difference over the pooled treatment and control standard deviation:

 $d = \frac{((\text{ME2} - \text{ME1}) - (\text{MC2} - \text{MC1}))}{\sqrt{\frac{((\text{NE2} - 1)\text{SE1}^2 + (\text{NC2} - 1)\text{SC1}^2)}{(\text{NE1} + \text{NC1} - 2)}} ,$

where: $M = mean$	S = standard deviation
E = treatment	C = control
1 = pretest	2 = posttest

For studies that reported dichotomous outcomes, we calculated odds ratios and converted them into an equivalent standardized mean difference effect size estimate (Lipsey & Wilson, 1998). Chinn (2000) noted that dividing the natural log of an odds ratio by $\pi/\sqrt{3}$ produces an excellent approximation of the standardized mean difference effect size.

5.0 Results

5.1 Main Effect Meta-Analyses Results

In the first phase of the literature search we identified 112 studies that were further evaluated for basic criteria for outcome and intervention type. Of these studies, 37 (33%) were determined to have none of the target outcomes. The remaining 75 were subjected to further scrutiny in order

to determine their methodological suitability for the meta-analysis. Of these 32 (29%) had research designs that did not meet minimum quality standards for inclusion. and 4 (4%) did not provide sufficient information for calculating effect sizes related to the outcomes in question This left 39 (35%) studies that were included in the quantitative review. The 73 excluded studies can be found in Table 7.

Table 3 provides details on the 39 studies selected for the meta-analysis, including citation, sample characteristics, design type, component and intervention information obtained for moderation analyses, and basic findings. Of the 39 studies included, 22 were randomized controlled trials and 17 were quasi-experimental studies involving non-random assignment, but with matched comparison groups as was described above. Twenty-one studies reported delinquency outcomes, 19 reported academic achievement outcomes, 6 reported drug use outcomes, and 6 reported aggression as an outcome.

Prior to calculating the mean effect size, we evaluated the heterogeneity of study effect sizes using multiple homogeneity measures, standard errors, and associated probability levels, including Cochrane's Q, and I^2 (Higgins, Thompson, Deeks & Altman, 2003). Cochrane's Q is an indicator of heterogeneity that is distributed as a *chi-square*. Significant values of Q indicate heterogeneity. The degree of heterogeneity can be seen in the I² statistics. This indicates the approximate proportions of variance across compared studies that are due to heterogeneity of effects.

We used forest plots of the effects and confidence intervals to explore potential outlying studies as reasons if heterogeneity of effects was detected. Our procedure was, after identifying possible outlying studies we repeated the meta-analyses, successively eliminating such studies in order to determine whether removal of up to five outlying studies would reduce or eliminate the heterogeneity.

As can be seen in Table 4, heterogeneity of effects were substantial for delinquency and academic achievement, regardless of whether or not the effect size was weighted (see Table 4). Also, examination of forest plots and re-analysis with removal of outliers successively did not reduce appreciably the heterogeneity of effects of mentoring for either delinquency or academic achievement. It seems evident there is substantial heterogeneity among studies in effects for delinquency and academic achievement.

In order to assist in understanding the heterogeneity in effect sizes, we conducted an analysis to determine whether the effect sizes differed substantially between randomized controlled trials (RCTs) and quasi-experimental designs. Using the Z-test recommended by Hedges and Pigott (2004, formulas 11-12, p. 432) for contrasting group mean effect sizes in meta-analysis, we tested the effect sizes obtained in quasi-experimental studies against those obtained in RCTs. The results are shown in Table 5. As can be seen there, although effect sizes were numerically larger in RCTs for every outcome, a significant difference was obtained only in studies with delinquency as the outcome variable, Z = 2.00, p < .05.

Based on the finding of heterogeneity across studies , a random effects models is justified. This is a conservative strategy for estimating effects. For each outcome we calculated an average

effect size and 95% confidence interval and a related *Z* statistic. To facilitate interpretation, we scaled all outcomes so that positive effect sizes represent effects in the desired direction, i.e., lower delinquency, aggression and drug use, higher academic achievement or lower school failure. Table 4 reports the results for the meta-analysis for each of the four studied outcomes.

As can be seen in Table 4 the 21 studies with a delinquency outcome yielded an average effect size of d = .32 for the unweighted calculation (d = .15 to .53, 95% confidence interval). Weighted for sample size the mean effect was d = .25 (d = .12 to .38, 95% confidence interval).

As can be seen in Table 4 the 6 studies with Aggression outcome yielded an average effect size of d = .39 for the unweighted calculation (d = .07 to .70, 95% confidence interval). Weighted for sample size the mean effect was d = .40 (d = .06 to .74, 95% confidence interval).

As can be seen in Table 4 the 6 studies with Drug Use outcome yielded an average effect size of d = .16 for the unweighted calculation (d = .04 to .28, 95% confidence interval). Weighted for sample size the mean effect was d = .13 (.d = -.02 to .28, 95% confidence interval).

As can be seen in Table 4 the 19 studies with Academic Achievement outcome yielded an average effect size of d = .18 for the unweighted calculation (d = .02 to .35, 95% confidence interval). Weighted for sample size the mean effect was d = .14 (d = .03 to .24, 95% confidence interval).

We also created forest plots for each outcome to show the variation in individual studies about the aggregate effect size. These are the effect sizes weighted by sample size. These are provided in Figures 1-4, corresponding to Delinquency, Aggression, Drug Use, and Academic Achievement respectively. Across the four outcomes the pattern is one of relatively consistent direction and size of effect sizes within a given outcome, albeit with a few studies showing confidence intervals that include zero or negative effects for each outcome. However, across the four groups, only one study showed a negative effect that did not include zero effect in the 95 percent confidence interval, with the effect being for Delinquency (Fo & O'Donnell, 1972).

The patterns of effect sizes and the Forest Plots suggest the average effect sizes represent robust estimates of mentoring on each outcome. The effect sizes, while modest, are all positive and statistically significant.

5.2 Moderator Analyses

We conducted analyses to determine whether the effects of the mentoring interventions varied by five key aspects of the intervention approach and characteristics. Potential moderators that were tested were:

- 1) selectivity in inclusion (high individual risk, high environmental risk, or no such selectivity)
- 2) explicit attention to presence of four key processes: modeling/identification promotion, emotional support, advocacy, and teaching
- 3) whether or not mentoring is a stand-alone approach in that study or was undertaken along with a) some other major intervention components or b) some relatively minor add-ons

- 4) the motivation of the mentors in participating (civic duty, professional development, own experience)
- 5) the extent to which quality of work and fidelity were assessed or emphasized.

Inspection of the coding across studies indicated there we had to simplify some moderation analyses due to sparse or no studies noting a particular characteristic of interest. For selection of participants, none of the interventions were coded as a universal intervention, thus, under selection we could only test for moderation by the presence or absence of selection for individual risk and selection for environmental or ecological risk. Under key processes, no mentoring interventions involved advocacy. Thus, our moderation tests focused on emotional support, promotion of modeling or identification, and teaching as moderators. We could not consider personal experience as a motivation as there we no studies in which this was measured or was able to be coded. Thus moderation tests of mentor motivations were conducted separately for presence or absence of civic duty and for professional development as motivation.

Only the tests of inclusion of other interventions with mentoring included all 39 studies. Other moderator analyses were limited by whether coders could determine whether the moderating factor was present or absent. In analyses of selection by environmental risk as a moderator, only 17 studies were available, due perhaps to few studies explicitly stating that environmental risk was or was not a key factor in selection.

To conduct the analyses we utilized all studies across the four outcomes to calculate an overall effect size by moderator condition (i.e., the mean of all effect sizes reported in each study). This was done because of the limited number of studies for testing moderation available even if examined collectively. We also reasoned that the interest was in testing moderation of mentoring for studies of this topic rather than for each specific outcome.

We also tested for bias in effects due to this aggregation (e.g. effects are limited to one outcome or heavily dependent on specific outcome). To do so we conducted a series of sensitivity analyses. The purpose of sensitivity analysis is to assess the effects on conclusions of changes in the inputs of an analysis (Morgan & Henrion, 1990). Accordingly, we conducted analyses to determine (1) the consistency of effect sizes obtained with different outcome variables, and (2) the consistency of outcomes within different levels of the moderated analyses. For the first set of analyses, we employed Hedges and Pigott's (2004, formulas 11-12, p. 432) method for contrasting group mean effect sizes in meta-analysis to contrast effect sizes from studies reporting delinquency outcomes against those reporting each outcome against those reporting on the other three outcomes. These results produced no evidence that effect sizes differed substantially by any given outcome, which would mean moderation relations were not due to a true relation with only a single outcome, *Z* (delinquency-aggression) = -0.36, *ns*; *Z* (delinquency-drug use) = 0.88, *ns*; *Z* (delinquency-academic) = 1.12, *ns*; *Z* (aggression-drug use) = 1.33, *ns*; *Z* (aggression-academic) = 1.18, *ns*; and *Z* (academic-drug use) = -0.12, *ns*.

For the second sensitivity analysis, we coded outcomes of each study according to the outcome variables used (e.g., 1-4 = Delinquency, Aggression, Drug Use, Academic Achievement) .We then cross-tabulated these codes with categorical scores for whether a given moderator could be

coded. No significant results were obtained. Only a one moderator, professional development as a motivation for mentoring showed even a marginally higher than expected frequency by outcome (for academic achievement) $\chi^2(5, n=32) = 9.70, p < .10$.

These results provided sufficient confidence that moderation analyses collapsed across outcomes would be not biased or misrepresenting an overall relation for mentoring programs.

As can be seen in the final three rows of Table 4, where the overall effect sizes are reported, there was substantial heterogeneity in the effect sizes of different outcomes. Such heterogeneity, when not due to artifacts such as measurement error, may be indicative of moderation.

We tested for moderation by calculating meta-analysis statistics separately by levels of the moderators (Hunter & Schmidt, 2004, p. 402). Table 6 reports the standardized mean difference effect sizes by levels of each moderator, their significance tests, and lower and upper limits of the 95% confidence intervals for each random effect estimate. We also used Hedges and Pigott's (2004) method for contrasting group mean effect sizes in meta-analysis to construct one-tailed Z tests of the difference between *SMD*s across levels of the moderators.

This procedure was applied to five sets of potential moderators as listed above. We provide plots for Selection Methods (based on Individual or Environmental Risk) in Figure 5. As can be seen in Figure 5 there was considerable overlap for each risk designation factor, undercutting that effects were moderated by inclusion criteria.

In regard to Key Processes of mentoring interventions, significant moderation was found by whether or not there was emphasis on Emotional Support (Z = 1.88, p < .05, see Figure 6). While the graph suggests that emphasis on Teaching tended to relate to a larger effect size this is not supported by the Z test (see Table 6).

As can be seen in Figure 7 and Table 6, test for moderation by the types of Motivation for Mentoring, yielded a significant effect for Professional Development as motivation for being a mentor, with such a motivation relating to larger effects (*Z*-test, Z = 2.24, p < .05). While the graphical representation suggested a similar relation for Civic Duty as a motivation, this was not supported by the *z test*. It should be remembered, however, that there was a marginally higher proportion of studies involving academic achievement as an outcome that could be coded for this moderator. It may be these results have more applicability for academic outcome than for the others studied here.

Notably, there was no moderation in effect size due to whether or not other interventions were included. Similarly, there was no moderation by whether or not fidelity or quality of implementation were monitored.

6.0 Conclusions

This review of the methodologically adequate studies on mentoring for high risk youth found positive effects for delinquency and for three other associated outcomes: aggression, drug use, and academic performance. The effects are significantly different from zero for all four outcomes. The most reliably evident and strongest effects were for delinquency and its close

surrogate, aggression. In both cases the estimate of effect was about .3 to .4 SD units, with few incidents of studies reporting negative effects. More modest effect sizes were found for substance use and academic achievement.

These results suggest mentoring, at least as represented by the included studies, has positive effects for these important public health problems, albeit from small to modest in effect size. However, there were several limitations that preclude statements with much more specificity and certainty about what within mentoring is the basis for these effects. Perhaps most notably, the collected set of articles are limited in how much is described about the specific intervention and even more limited in how the intervention organization, components, and delivery are thought to relate to desired effects. As we noted in the introduction and as we attempted to code, there are key characteristics thought to distinguish it from other helping relationships and to be the basis for benefits and therefore should be common across studies and their quality relate to effect size.

However, we were unable to code many studies for many of these characteristics. There is a notable lack of adequate reporting of specific components, implementation procedures and adherence, and measurement of targeted processes thought to be affected by the intervention across the accumulated literature. This unfortunate characteristic seems distinct in comparison to other areas of intervention outcome studies and does not seem to be improving over time (Tolan & Guerra, 1994). Thus, we have limited ability to help explain what differentiated which mentoring approaches or programs might be most helpful or what directions might be most important to further study.

We were able to conduct some moderator analyses despite these limitations. The results were not very powerful but did suggest that effects were larger when the program included emphasis on emotional support for the recipient and if the mentor was motivated to undertake this role as part of professional advancement.

Although the review focused on selective and indicated populations (those with risk characteristics or already exhibiting delinquency as a basis for inclusion) we did not find moderation by whether inclusion depended on individual risk characteristics or environmental or other-than-individual characteristics. While duly cautious about interpreting these null effects, the finding may suggest that either approach may be viable for effective targeting.

We also did not find effect differences by whether or not other interventions were included with mentoring or mentoring was part of a multi-component intervention than when it was offered on its own. This leaves open whether or not the effects when other interventions are present is attributable to mentoring but does suggest that mentoring, at least as represented in these collected studies, has effects apart from those attributable to other interventions. Within the overall concern about the quality of information about mentoring programs there is much need to consider designs that might consider mentoring singularly and as part of a package or in comparison to other singular interventions. This could not only help clarify the relative importance of other components but also the relative value in comparison to other interventions that might be alternatives. As issues such as cost effectiveness, ease of training and implementation, and sustainability come into consideration, such information is increasingly important.

These findings are consistent with prior meta-analyses that overlap in focusing on mentoring. As reported by Lipsey & Wilson (1998) and DuBois et al. (2002) these analyses suggest general support for mentoring for intervention related to delinquency and closely associated outcomes. However, as with those analyses, the information obtainable about the "inside" of these interventions termed mentoring is limited. Thus, the conclusions to be drawn must remain very sketchy about what it is that makes mentoring effective. This persistent characteristic of the field undercuts ability to recommend it for use as it is not clear what should be recommended. Further, while the positive effects suggest promise, the lack of standard types of information and formal approaches to documentation that characterizes the best studies in most areas of behavioral intervention seriously impedes incremental progress in best practices. Thus, while consistent with prior findings, there seems to be little additional certainty of the nature of mentoring and information to guide further development, sound training and management of the programming, and adequate tracking of effects to activities, staffing, and other features. Unfortunately this seems to be qualitatively the same state of need as was identified in our consideration of mentoring in a review of violence prevention 14 years ago (Tolan & Guerra, 1994). This is not the case for most areas of delinquency intervention.

As noted in the introduction and as can be easily noted in examining youth development efforts, delinquency programming, and popular interest in prevention mentoring is one of the most common and most favored approaches. It is also one with considerable presence in the scientific literature. While of the 112 studies located only 39 met criteria for inclusion, this does not mean the other 73 were of no value for informing science. Yet, after reviewing these we do note there is consistency across these in the lack of attention to common features in descriptions of other interventions, theoretical formulations about other interventions, and in systematic organization of reports, irrespective of methodological quality by our standards.

Thus, we can only suggest some tentative and general statements about what might affect mentoring impact. Perhaps the more striking statement to be made is that despite its popularity and the apparent benefits it provides, there is little understanding of just what makes an intervention mentoring and what about such labeled interventions is related to benefits derived. It seems striking that given its prominence in attempts to address these critical public health and youth problems there is such a lack of systematic attempts to unpack mentoring and to understand it within a conventional framework for evaluating intervention. It is also striking that funding and promotion of these efforts proceeds without more stringent evaluation, including more careful identification of population of interest, inclusion criteria, skills and training of providers, content and theorized processes of component effects, fidelity tests, and implementation levels for intent to treat. Perhaps most fundamentally the co-occurring popularity and the general promise of these findings point to the critical need for concerted efforts for substantial and probably large scale evaluation that can efficiently provide more clear and directing information about what about mentoring is the reason positive effects are derived. In particular it may be that the promise suggested in the reasonable effect sizes yielded here is only a base estimation of potential benefit. If suggested organization was brought to the application and evaluation of mentoring to affect delinquency and related problem, it may be that the benefits might be greater than estimated from this meta-analysis.

7.0 Plans for updating the Review

The review will be updated every 3 years.

8.0 Review References 8.1 References for Report

- Aos, S., Lieb, R., Mayfield, J., Miller, M. & Pennucci, A. (2004). Benefits and costs of prevention and early intervention programs for youth. Olympia: Washington State Institute for Public Policy.
- Bailey, K. R. (1987). Inter-study differences: How should they influence the interpretation and analysis of results? *Statistics in Medicine*, *6*, 351–358.
- Beier, S. R., Rosenfeld, W. D., Spitalny, K. C., Zansky, S. M., & Bontempo, A. N. (2000). The potential role of an adult mentor in influencing high-risk behaviors in adolescents. *Archives of Pediatrics & Adolescent Medicine*, 154, 327-331.
- Chinn, S. (2000). A simple method for converting an odds ratio to effect size for use in metaanalysis. *Statistics in Medicine, 19*, 3127-3131.
- Cohen, J. (1988). *Statistical power analysis for the behavioral sciences* (2nd ed.). Hillsdale, NJ: Lawrence Erlbaum Associates.
- Davidson, W. S., & Redner, R. (1988). The prevention of juvenile delinquency: Diversion from the juvenile justice system. In R. H. Price, E. L. Cowen, R. P. Lorion, & J. Ramos-McKay (Eds.), *Fourteen ounces of prevention: Theory, research, and prevention* (pp. 123–137). New York: Pergamon.
- DuBois, D. L., Holloway, B. E., Valentine, J. C., & Cooper, H. M. (2002). Effectiveness of mentoring programs for youth: A meta-analytic review. *American Journal of Community Psychology*, 30, 157-197.
- DuBois, d. L., & Karcher, J. J. (2005). Youth mentoring: Theory, research, and practice. In D. L. DuBois & M. J. Karcher (Eds), Handbook of youth mentoring pp2-12). Thousand Oaks, CA: Sage
- Grossman, J. B., & Tierney, J. P. (1998). Does mentoring work? An impact study of the Big Brothers Big Sisters program. *Evaluation Review*, *22*, 403–426.
- Hall, J. C. (2003). *Mentoring and young people: A literature review*. Glasgow, Scotland: The SCRE Centre, University of Glasgow.
- Hedges, L. V., & Olkin, I. (1985). *Statistical methods for meta-analysis*. New York: Academic Press.
- Hedges, L. V., and Pigott. T. D. (2004). The power of statistical tests for moderators in metaanalysis. *Psychological Methods 9*, 426–445.
- Higgins, J. P. T., Thompson, S. G., Deeks, J. J., & Altman, D. G. (2003). Measuring inconsistency in meta-analyses. *British Medical Journal*, 327, 557-560.
- Hunter, J. E., & Schmidt, F. L. (2004). *Methods of Meta-Analysis: Correcting Error and Bias in Research Findings (2nd ed.)*. Newbury Park: Sage Publications.
- Jekielek, S. M., Moore, K. A., Hair, E. C., & Scarupa, H. J. (2002). *Mentoring: A promising strategy for youth development* (research brief). Washington, DC: Child Trends.

- Lipsey, M. W., & Wilson, D. B. (1998). Effective intervention for serious juvenile offenders: A synthesis of research. In R. Loeber & D. Farrington (Eds.), Serious and violent juvenile offenders: Risk factors and successful interventions. (pp. 313-341). Thousand Oaks, CA: Sage.
- Landis J.R., & Koch G.G. (1977). The measurement of observer agreement for categorical data, *Biometrics*, 33, 159-174.
- McCord, J. (1978). A thirty-year follow-up of treatment effects. *American Psychologist, 33*(3), 284-289.
- McCord, J. (1979). Following up on Cambridge-Somerville: Response to Paul Wortman. *American Psychologist*, 34(8), 727.
- McCord, J. (1992). The Cambridge–Somerville study: A pioneering longitudinal experimental study of delinquency prevention. In J. McCord & R. J. Tremblay, (Eds.), *Preventing antisocial behavior: Interventions from birth through adolescence* (pp. 196–206). New York: Guilford.
- Morgan, G., & Henrion, M. (1990). Uncertainty: A guide to dealing with uncertainty in quantitative risk and policy analysis. Cambridge: Cambridge University Press.
- National Mentoring Working Group. (1991). *Mentoring: Elements of effective practice.* Washington, DC: National Mentoring Partnership.
- O'Donnell, C. R., Lydgate, T., & Fo, W. S. (1979). The buddy system: Review and follow-up. *Child Behavior Therapy*, *1*, 161–169.
- Raudenbush, S. W. (1994). Random effects models. In: H. Cooper & L. V. Hedges (eds.), *The handbook of research synthesis*. New York: Russell Sage Foundation.
- Rhodes, J. E. (2002). *Stand by me: The risks and rewards of mentoring today's youth.* Cambridge, MA: Harvard University Press.
- Rhodes, J. E., Bogat, G. A., Roffman, J., Edelman, P. & Galasso, L. (2002). Youth mentoring in perspective: Introduction to special issue. *American Journal of Community Psychology*, 30, 149-155.
- Rhodes, J. E., Spencer, R., Keller, T. E. Liang, B. & Noam, G. (2006) A model for the influence of mentoring relationships on youth development. Journal of Community Psychology, 34(6), 691-707
- Roberts, H., Liabo, K., Lucas, P., DuBois, D., & Sheldon, T. A. (2004). Mentoring to reduce antisocial behavior in childhood. *British Medical Journal*, 328, 512-514.
- Tolan, P.H. (2002). Crime prevention: Focus on youth. In J.Q. Wilson & J. Petersilia (Eds.), *Crime* (pp. 109-128). Oakland, CA: Institute for Contemporary Studies Press.
- Tolan, P.H., & Gorman-Smith, D. (2003). What violence prevention can tell us about developmental psychopathology. *Developmental and Psychopathology*.
- Tolan, P. H., & Guerra, N. G. (1994). *What works in reducing adolescent violence: An empirical review of the field.* Boulder: University of Colorado, Center for the Study and Prevention of Youth Violence.

8.1 References for Studies Included in Systematic Review

- Abbott, D. A., Meredith, W. H., Self-Kelly, R., & Davis, M. E. (1997). The influence of a Big Brothers program on the adjustment of boys in single-parent families. *Journal of Psychology*, 131, 143-156.
- Aiello, H. S. (1988). Assessment of a mentor program on self-concept and achievement variables of middle school underachievers. (Doctoral dissertation, Virginia Polytechnic Institute and State University, 1988). Dissertation Abstracts International, 49(07), 1699A.
- Anderson, P. S. (1977). Volunteers in criminal justice: A three-year evaluation of the Clark County, Washington program. Vancouver, WA: Health and Welfare Planning Council.
- Aseltine, R. H., Dupre, M. & Lamlein, P. (2000). Mentoring as a drug prevention strategy: An evaluation of Across Ages. *Adolescent and Family Health*, 1(1), 11-20.
- Barnoski, R. (2002). Preliminary findings for the Juvenile Rehabilitation Administration's Mentoring Program. Olympia, WA: Washington State Institute for Public Policy. (WSIPP Doc # 02-07-1202)
- Berger, R. J. & Gold, M. (1978). An evaluation of a juvenile court volunteer program. *Journal of Community Psychology*, *6*, 328-333.
- Blechman, E. A., Maurice, A., Buecker, B., Helberg, C. (2000). Can mentoring or skill training reduce recidivism? Observational study with propensity analysis. *Prevention Science*, 1(3), 139-155.
- Brooks, L. J. (1995). An evaluation of the VCU Mentoring Program (Doctoral dissertation, Virginia Commonwealth University, 1995). *Dissertation Abstracts International*, 57(04), 1481A.
- Buman, B., & Cain, R. (1991). The impact of short term, work oriented mentoring on the employability of low-income youth. Minneapolis, MN: Minneapolis Employment and Training Program. (Available from Minneapolis Employment and Training Program, 510 Public Service Center, 250 S. 4th St., Minneapolis, MN 55415).
- Cavell, T. A., & Hughes, J. N. (2000). Secondary prevention as context for assessing change processes in aggressive children. *School Psychology*, *38*(*3*), 199-235.
- Davidson, W. S., II (1976). The diversion of juvenile delinquents: An examination of the processes and relative efficacy of childhood advocacy and behavioral contracting. (Doctoral dissertation, University of Illinois at Urbana-Champaign, 1976). *Dissertation Abstracts International*, 37(01), 601. (University Microfilms No. AAT 7616113)
- Davidson, W. S., II. & Redner, R. (1988). Prevention of juvenile delinquency: Diversion from the juvenile justice system. In R. H. Price, E. L. Cowen, R. P. Lorion, & J. Ramos-McKay (Eds.), *Fourteen Ounces of Prevention: A Casebook for Practitioners* (pp. 123-137). Washington, D.C.: American Psychological Association.
- Davidson, W. S., II., Amdur, R. L., Mitchell, C. M., & Redner, R. (1990). Alternative Treatments for Troubled Youth: The Case of Diversion from the Justice System. New York: Plenum Press.

- Davidson, W. S., Seidman, E., Rappaport, J., Berck, P. L., Rapp, N. A., Rhodes, W., & Herring, J. (1977). Diversion program for juvenile offenders. *Social Work Research and Abstracts*, 13(2), 40-49.
- Davidson, W.S., & Redner, R. (1988). The prevention of juvenile delinquency: Diversion from the juvenile justice system. In R.H. Price, E.L. Cowen, R.P. Lorion, & J. Ramos-McKay (Eds.), *Fourteen ounces of prevention: Theory, research, and prevention* (pp. 123-137). Washington D.C: American Psychological Association.
- Davis, H. (1988). A mentor program to assist in increasing academic achievement and attendance of at-risk ninth grade students (Doctoral dissertation, University of Pittsburgh, 1988). *Dissertation Abstracts International*, 50(03), 0580A.
- Dicken, C., Bryson, R., & Kass, N. (1977). Companionship therapy: A replication of experimental community psychology. *Journal of Consulting and Clinical Psychology*, *45(4)*, 637-646.
- Flaherty, B. P. (1985). An experiment in mentoring for high school students assigned to basic courses. (Doctoral dissertation, Boston University, 1985). *Dissertation Abstracts International*, 46(02), 0352A.
- Fo, W. S. O. & O'Donnell, C. R. (1972). The Buddy System model: Community-based delinquency prevention utilizing indigenous nonprofessionals as behavior change agents. Washington, DC: U.S. Department of Health, Education & Welfare Office of Education. (ERIC Document Reproduction Service No. 074-394)
- Fo, W. S. O. & O'Donnell, C. R. (1979). The Buddy System: Relationship and contingency conditions in a community intervention program for youth with nonprofessionals as behavior change agents. In J. S. Stumphauzer (Ed.), *Progress in behavior therapy with delinquents* (pp.302-316). Springfield, IL: Charles C. Thomas.
- Fo, W.S. O, & O'Donnell, C. R. (1975). The Buddy System: Effect of community intervention on delinquent offenses. *Behavior Therapy*, *6*, 522-524.
- Grossman, J. B. & Tierney, J. P. (1998). Does mentoring work? An impact study of the Big Brothers Big Sisters Program. *Evaluation Review 22(3)*, 403-426.
- Grossman, J. B., & Rhodes. J. E. (2002). The test of time: Predictors and effects of duration in youth mentoring relationships. *American Journal of Community Psychology*, *30(2)*, 199-219.
- Hanlon, T. E., Bateman. R. W., Simon, B. D., O'Grady, K. E., & Carswell, S. B. (2002). An early community-based intervention for the prevention of substance abuse and other delinquent behavior. *Journal of Youth and Adolescence 31(6)*, 459-471.
- Harmon, M. A. (1995). Reducing drug use among pregnant and parenting teens: A program evaluation and theoretical examination. (Doctoral dissertation, University of Maryland at College Park, 1995). *Dissertation Abstracts International*, *56*(08), 3319A.
- Hayes, G. L. (1998). An evaluation of a staff mentor program for at-risk students in an Oregon high school: CAKE (Caring About Kids Effectively). (Doctoral dissertation, Portland State University, 1998). *Dissertation Abstracts International, 59(05)*, 1517A.

- Johnson, A. (1999). Sponsor-a-Scholar: Long-term impacts of a youth mentoring program on student performance. Retrieved November 12, 2003 from http://www.cmwf.org/programs/youth/johnson_sp-a-sch_355.
- Johnson, A. W. (1997). Mentoring at-risk youth: A research review and evaluation of the impacts of the Sponsor-A-Scholar Program on student performance (Doctoral dissertation, University of Pennsylvania, 1997). *Dissertation Abstracts International, 58(03),* 813A.
- Keating, L. M. (1996). Mentorship as prevention of juvenile delinquency (Doctoral dissertation, California School of Professional Psychology, San Diego, 1996). *Dissertation Abstracts International*, 57(04), 2869. (University Microfilms No. AAT 9626966)
- Keating, L. M., Tomishima, M. A., Foster, S., & Alessandri, M. (2002). The effects of a mentoring program on at-risk youth. *Adolescence*, *37(148)*, 717-734.
- Kelley, T. M. (1973). I. Student volunteer effectiveness in a delinquency prevention experiment.
 II. Validation of a selection device for volunteer probation officers. (Doctoral dissertation, Wayne State University, 1972). *Dissertation Abstracts International, 33(11)*, 140.
- Kelley, T. M., Kiyak, H. A., & Blak, R. A. (1979). The effectiveness of college student companion therapists with predelinquent youths. *Journal of Police Science and Administration*, 7(7), 186-195.
- Kemple, J. J., & Scott-Clayton, J. (2004). *Career academies: Impacts on labor market outcomes and educational attainment*. New York: Manpower Demonstration Research Corporation.
- Ku, R. & Blew, C. H. (1977). A University's approach to delinquency prevention: The Adolescent Diversion Project: An exemplary project. Rockville, MD: National Institute of Justice. (NCJRS Document Reproduction Service No. 38510)
- Lattimore, C. B., Mihalic, S. F., Grotpeter, J. K., & Taggart, R. (1998). *Blueprints for violence prevention, book four: The Quantum Opportunities Program.* Boulder, CO: Center for the Study and Prevention of Violence.
- LoSciuto, L., Rajala, A. K., Townsend, T. N., & Taylor, A. S. (1996). An outcome evaluation of Across Ages: An intergenerational mentoring approach to drug prevention. *Journal of Adolescent Research*, 11(1), 116-129.
- Maxfield, M., Schirm, A., & Rodriguez-Planas, N. (2003, August). *The Quantum Opportunity Program demonstration: Implementation and short-term impacts*. MPR Reference No. 8279-093. Washington, D.C.: Mathematica Policy Research, Inc.
- McCord, J. (1978). A thirty-year follow-up of treatment effects. *American Psychologist, 33(3)*, 284-289.
- McCord, J. (1979). Following up on Cambridge-Somerville: Response to Paul Wortman. *American Psychologist, 34*(8), 727.
- Moore, R. H. & Levine, D. (1974). *Evaluation research of a community-based probation program*. Lincoln, NE: University of Nebraska at Lincoln, Department of Psychology. (ERIC Document Reproduction Service No. 132497)

- Moore, R. H. (1987). Effectiveness of citizen volunteers functioning as counselors for high-risk young male offenders. *Psychological Reports, 61*, 823-830.
- Newton, F. R. (1994). A study of the effectiveness of using collegiate mentors to reduce violent behavior, improve self concept, and increase academic success in an urban middle school (at risk). (Doctoral dissertation, The College of William and Mary, 1994). *Dissertation Abstracts International, 55(06-A)*, 1440.
- O'Donnell, C. R., Lydgate, T., & Fo, W. S. O. (1979). The Buddy System: Review and Follow-Up. *Child Behavior Therapy*, 1(2), 161-169.
- Polit, D., Kahn, J., & Stevens, D. (1985). *Final impacts from Project Redirection: A program for pregnant and parenting teens.* New York: Manpower Demonstration Research Corporation.
- Quint, J. (1991). Project Redirection: Making and measuring a difference. *Evaluation and Program Planning, 14,* 75-86.
- Reyes, O., & Jason, L. A. (1991). An evaluation of a high school dropout prevention program. *Journal of Community Psychology, 19,* 221-230.
- Rhodes, J., J. Grossman, & Resch, N. (2000). Agents of change: Pathways through which mentoring relationships influence adolescents' academic adjustment. *Child Development*, 71(6), 1662-1671.
- Rowland, R. G. (1992). An evaluation of the effects of a mentoring program on at-risk students in selected elementary schools in the North East Independent School District. (Doctoral dissertation, Texas A&M University, 1991). Dissertation *Abstracts International, 53(1)*, 0039A.
- Royse, D. (1998). Mentoring high-risk minority youth: Evaluation of the Brothers Project. *Adolescence*, 33(129), 145-158.
- Schinke, S. P., Cole, K. C., & Poulin, S. R. (2000). Enhancing the educational achievement of atrisk youth. *Prevention Science*, 1(1), 51-60.
- Seidman, E., Rappaport, J., & Davidson, W. S., II (1980). Adolescents in legal jeopardy: Initial success and replication of an alternative to the criminal justice system. In R. R. Ross, & P. Gendreau (Eds.), *Effective correctional treatment* (pp. 103-123). Toronto: Butterworth.
- Taylor, A. S., LoSciuto, L., Fox, M., Hilbert, S. M., & Sonkowsky, M. (1999). The mentoring factor: Evaluation of the Across Ages' intergenerational approach to drug abuse prevention. In V.S. Kuehne (Ed.), *Intergenerational programs: Understanding what we have created* (pp. 77-99). New York: Haworth Press.
- Taylor, A. S., LoSciuto, L., Fox, M., Hilbert, S. M., & Sonkowsky, M. (1990). The mentoring factor: Evaluation of the across ages' intergenerational approach to drug abuse prevention. *Child Youth Services*, 20(1/2), 77-99.
- Watson, S. H. (1996). A study on the effects of four different types of mentoring plans using retired community individuals and college students as mentors on Hispanic "at risk" students' grades and attendance (Master's thesis, Stephen F. Austin State University, 1996). *Masters Abstracts International*, 35(05), 1133.

8.3 References for Coded Studies Excluded From Systematic Review Analyses

- Abcug, L. (1991). Teachers Achieving Success With Kids (TASK): A teacher-student mentorship program for at-risk students (Unpublished M.S. Practicum, Nova University, Fort Lauderdale, FL). (ERIC Document Reproduction Service No. ED330974)
- Baldwyn Separate School District, MS. (1982). *A gifted model designed for gifted students in a small, rural high school*. Washington, DC: Office of Elementary and Secondary Education. (ERIC Document Reproduction Service No. ED233847)
- Banta, T. W., & Lawson, S. S. (1980). Evaluation of the Lenoir City Schools (Tennessee) Retirement Power in Education Project, 1979-1980. Knoxville, TN: Bureau of Educational Research and Service. (ERIC Document Reproduction Service No. ED201044)
- Barron-McKeagney, T., Woody, J. D., & D'Souza, H. J. (2001). Mentoring at-risk Latino children and their parents: Impact on social skills and problem behaviors. *Child Adolescent Social Work*, 18(2), 119-136.
- Bellamy, N. D., Springer, U. F., Sale, E. W., & Espiritu, R. C. (2004). Structuring a multi-site evaluation for youth mentoring programs to prevent teen alcohol and drug use. *Journal of Drug Education*, *34(2)*, 197-212.
- Blakely, C. H., Menon, R., & Jones, D. C. (1995). *Project BELONG: Final report*. College Station, TX: Texas A&M University, Public Policy Research Institute.
- Blinn-Pike, L., Kuschel, D., McDaniel, A., Mingus, S., & Mutti, M. P. (1998). The process of mentoring pregnant adolescents: An exploratory study. *Family Relations*, 47(2), 119-127.
- Bruce, D., & Mueller, E. J. (1994). *Mentoring: A Cincinnati Youth Collaborative program. Evaluation of outcomes 1993–1994*. Cincinnati, OH: Cincinnati Youth Collaborative.
- Cave, G., & Quint, J. Manpower Demonstration Research Corporation. (1990). Career beginnings impact evaluation: Findings from a program for disadvantaged high school students. New York: Manpower Demonstration Research Corporation. (ERIC Document Reproduction Service No. ED325598)
- Colley, H. (2003). Engagement mentoring for "disaffected" youth: A new model of mentoring for social inclusion. *British Educational Research Journal, 29(4)*, 521-542.
- Colley, H. (2003). Engagement mentoring for socially excluded youth: Problematising an "holistic" approach to creating employability through the transformation of habits. *British Journal of Guidance & Counselling*, *31(1)*, 77-99.
- Colson, S., Godsey, R., Mayfield B., Nash, W. R., & Borman, C. (1978). Evaluating career education for gifted and talented students. *Journal of Research and Development in Education*, *12*, 51-62.
- Dance, L.J. (2001). Shadows, mentors, and surrogate fathers: Effective schooling as critical pedagogy for inner-city boys. *Sociological Focus*, *34(4)*, 399-415.
- Dappen, L., & Isernhagen, J. C. (2002). TeamMates: A model to support mentoring in rural schools. *Journal of Research in Rural Education*, 17(3), 154-161.

- Davis, T., & Haney, J. R. (2003). The role of family support, mentor support, peer behavior, and gang involvement in predicting externalizing behavior for inner-city youth. *Dissertation Abstracts International*, 63, 12-B.
- Davison, A. R. (1994). A culturally-enriched career and tutorial program and the vocational interests and career beliefs of at-risk middle school students (Doctoral dissertation, Lehigh University, 1994). *Dissertation Abstracts International*, *56(2)*, 492A.
- DuBois, D. L., & Silverthorn, N. (2005). Natural mentoring relationships and adolescent health: Evidence from a national study. *American Journal of Public Health*, 95, 518-524.
- Frazier, C. E., Richards, P. J., & Potter, R. H. (1981). Evaluation of Florida Project Diversion (September 1, 1980-January 31, 1981): Final Report (1st ed). Rockville, MD: National Institute of Justice. (NCJRS Document Reproduction Service No. 81816)
- Galvin, P. F. (1989). Concept mapping for planning and evaluation of a big brother/big sister program. *Evaluation and Program Planning*, *12*, 53-57.
- Garate-Serafini, T., Balcazar, F. E., Keys, C. B., & Weitlauf, J. (2001). School-based mentoring for minority youth: Program components and evaluation strategies. In R. Majors (Ed.), *Educating Our Black Children: New Directions and Radical Approaches* (214-257). London: Routledge.
- George, A. Z. (1986). Big Brothers of Greater Los Angeles: An evaluation from a social learning theory approach (Doctoral dissertation, California School of Professional Psychology, 1986). *Dissertation Abstracts International*, *46(08)*, 2806B.
- Goodman, S. (1972). *Companionship therapy: Studies in structured intimacy*. San Francisco: Jossey-Bass.
- Graber, M. (1985, March). *The effects of an internship program on the psychosocial development of high school students*. Paper presented at the annual meeting of the American Educational Research Association, Chicago, IL.
- Green, B. C. (1979). An evaluation of a Big Brothers' program for father-absent boys: An ecobehavioral analysis (Doctoral dissertation, New York University, 1979). *Dissertation Abstracts International*, *41(02)*, 0671B.
- Guetzloe, E. (1997). The power of positive relationships: Mentoring programs in the school and community. *Preventing School Failure, 41(3),* 100-104.
- Hayward, B. J., & and Tallmadge, G. K. (1995). Strategies for keeping kids in school: Evaluation of dropout prevention and reentry projects in vocational education.
 Washington, D.C.: U.S. Department of Education. (ERIC Document Reproduction Service No. ED385767)
- Heard, C. A. (1990). The preliminary development of the Probation Mentor Home Program: A community-based model. *Federal Probation*, *54(4)*, 51-56.
- Herrera, C., Sipe, C. L., & McClanahan, W. S. (2000). Mentoring school-age children: Relationship development in community-based and school-based programs. Philadelphia: Public/Private Ventures.

- Hill, M. J. (1972). *Partners: Community volunteer and probationer in a one-to-one relationship.* Juneau, AL: Department of Health and Social Services, Division of Corrections.
- Hines, M. H. (1988). Effect of first year of matching on the self-esteem of big and little brothers. Journal of Humanistic Education and Development, 27, 61-69.
- Howitt, P. S., Moore, E. A., & Gaulier, B. (1998). Winning the battles and the wars: An evaluation of comprehensive, community-based delinquency prevention programming. *Juvenile and Family Court Journal, 49*, 39-49.
- Huisman, C. (1992). *Student Mentoring Program 1989-1992: Evaluation report*. Portland, OR: Oregon Community Foundation. (ERIC Document Reproduction Service No. ED356701)
- Joseph, J. A. (1992). *Improving self-esteem of at-risk students*. (Educational Specialist Practicum, Nova University). (ERIC Document Reproduction Service No. ED343106)
- Keenan, J. T. (1992). Evaluation of a Big Brothers/Big Sisters program for children of alcoholics (Doctoral thesis, University of Pennsylvania, 1992). *Dissertation Abstracts International*, 53(07), 2249A.
- King, K. A., Vidourek, R., Davis, B., & McClellan, W. (2002). Increasing self-esteem and school connectedness through a multidimensional mentoring program. *Journal of School Health*, 72(7), 294-299.
- Klaw, E. L., Rhodes, J. E., & Fitzgerald, L. F. (2003). Natural mentors in the lives of African American adolescent mothers: Tracking relationships over time. *Journal of Youth and Adolescence*, *32(3)*, 223-232.
- Lakes, K. D. (1997). *The effects of a high school mentoring program on selected academic variables*. Unpublished master's thesis, Wright State University, Dayton, OH.
- Laughrey, M. C. (1990). *The design and implementation of a mentor program to improve the academic achievement of Black male high school students*. (Educational Specialist Practicum Report, Nova University). (ERIC Document Reproduction Service No. ED328647)
- Lee, S., Plionis, E., & Luppino, J. (1989). Keep Youth in School: A community based practice model to keep at risk youth in school: Final report. Washington, DC: Catholic University of America. (ERIC Document Reproduction Service No. ED314676)
- McPartland, J. M., & Nettles, S. (1991). Using community adults as advocates or mentors for atrisk middle school students. *American Journal of Education, 99,* 637-642.
- Mecartney, C. A. (1994). *Mentoring in the Juvenile Justice System: Findings from Two Pilot Programs*. Philadelphia, PA: Public/Private Ventures.
- Mertens, B. L. (1988). An evaluation of the Governors' School Community Leadership Projects and Civic Mentor Network. (Doctoral Dissertation, Seattle University, 1988). *Dissertation Abstracts International, 49(08),* 2169A.
- Mitchell, H., & Casto, G. (1988). *Team education for adolescent mothers*. Logan, UT: Early Intervention Research Institute. (ERIC Document Reproduction Service No. ED299744)

- Morley, E., Rossman, S. B., Kopczynski, M., Buck, J., & Gouvis, C. (2000). Comprehensive responses to youth at risk: Interim findings from the SafeFutures Initiative. Rockville, MD: Juvenile Justice Clearing House. (ERIC Document Reproduction Service No. ED449294)
- Nelson, C., & Valliant, P. M. (1993). Personality dynamics of adolescent boys where the father was absent. *Perceptual and Motor Skills*, *76*, 435-443.
- New York City Board of Education. (1986). *High school attendance improvement/ Dropout Prevention Program 1984-1985: Final report (OEA Evaluation Report)*. Brooklyn: Office of Educational Assessment. (ERIC Document Service Reproduction No. ED271529)
- Pagan, R., & Edwards-Wilson, R. (2003). A mentoring program for remedial students. *Journal of College Student Retention*, 4(3), 207-226.
- Powers, L. E., Sowers, J., & Stevens, T. (1995). An exploratory randomized study of the impact of mentoring on the self-efficacy and community-based knowledge of adolescents with severe physical challenges. *Journal of Rehabilitation*, *61(1)*, 33-41.
- Powers, S., & McConner, S. (1997). *Project SOAR 1996-1997: Evaluation report*. Tucson, AZ: Creative Research Associates. (ERIC Document Reproduction Service No. ED412269)
- Reglin, G. (1997). Mentoring and Tutoring Help (MATH) Program fights truancy. *Clearing House*, 70(6), 319-324.
- Reller, D. J. (1987). A longitudinal study of the graduates of the Peninsula Academies: Final report. Palo Alto, CA: American Institutes for Research in the Behavioral Sciences. (ERIC Document Reproduction Service No. ED327601)
- Rhoden-Trader, J. M. (1998). Social policy and the public and private sectors: An exploratory research study on the contributions of One to One/The National Mentoring Partnership, Inc. to the mentoring movement. (Unpublished manuscript, Union Institute and University, Cincinnati, OH).
- Rhodes, J. E., Haight, W. L., & Briggs, E. C. (1999). The influence of mentoring on peer relationships of foster youth in relative and non-relative care. *Journal of Research on Adolescence*, 9(2), 185-201.
- Rippner, M. (1992). Using businesses as on-site-schools to increase academic achievement and develop employability skills of at-risk students (M.S. Assignment, Nova University, Fort Lauderdale-Davie, FL). (ERIC Document Reproduction Service No. ED352459)
- Roberts, A., & Cotton, L. (1994). Note on assessing a mentor program. *Psychological Reports*, 75, 1369-1370.
- Rockwell, S. (1997). Mentoring through accessible, authentic opportunities. *Preventing School Failure*, *41(3)*, 111-114.
- Rollin, S. A., Kaiser-Ulrey, C., Potts, I., & Creason, A. H. (2003). A school-based violence prevention model for at-risk eighth grade youth. *Psychology in the Schools, 40(4),* 403-416.

- Roussos, S. T. (2002). How school-community partnerships contribute to widespread volunteer mentoring with youth: A study of environmental change in three communities. (Unpublished Doctoral Dissertation, University of Kansas).
- Schobitz, R. P. (2004). Youth programming: An exploration of adult support processes. *Dissertation Abstracts International, 64(10-B),* 5233.
- Seidle, F. W. (1982). Big Sisters: An experimental evaluation. Adolescence, 17, 117-128.
- Slicker, E. K., & Palmer, D. J. (1993). Mentoring at-risk high school students: Evaluation of a school-based program. *The School Counselor*, 40, 327-333.
- Smith, M.A. B. (1990). The teen incentive program: A research and evaluation model for adolescent pregnancy prevention. (Doctoral dissertation, Columbia University, 1990). *Dissertation Abstracts International*, 51(09), 3244A.
- Stanwyck, D. A., & Anson, C. A. (1989). *The Adopt-A-Student Evaluation Project: Final report*. Atlanta: Georgia State University, Department of Educational Foundations.
- Sterba, L. M. (2001). An evaluation of the self-esteem of at-risk middle-level youth with intervention of the Mentorship Program. *Dissertation Abstracts International*, *61(12)*, 4728-A.
- Struchen, W., & Porta, M. (1997). From role-modeling to mentoring for African American youth: Ingredients for successful relationships. *Preventing School Failure*, 41(3), 119-123.
- Tierney, J. P., Grossman, J. B., & Resch, N. L. (1995, November). *Making a difference: An impact study of Big Brothers/Big Sisters*. Philadelphia, PA: Public/Private Ventures.
- Turner, S., & Scherman, A. (1996). Big brothers: Impact on little brothers' self-concepts and behaviors. *Adolescence*, *31*, 875-882.
- Valenzuela-Smith, M. (1984). The effectiveness of a tutoring program for junior high Latino students (Doctoral thesis, University of San Francisco, 1984). *Dissertation Abstracts International*, 46(03), 0634A.
- Welkowitz, J., & Fox, W. (2000). A model mentor/advisor program supporting school youth with emotional and behavioral challenges and their families within rural Vermont (Final Report). Burlington, VT: Center on Disability and Community Inclusion, University of Vermont. (ERIC Document Reproduction Service No. ED462787).
- Wunrow, J. J., & Einspruch, E. L. (2001). Promoting youth/adult partnerships: The Seven Circles Coalition in Sitka, Alaska. Journal of Primary Prevention, 22(2), 169-186.

9.0 Tables and Figures

Table 1

Categories and Variables for Meta-Analysis

Composite Category	Variables
Delinquency	
	Self-reports of delinquency
	School conduct reports
	Teacher report form (TRF ^a) or teacher BASC ^b
	Delinquency scales
	Arrest records
	Court records
Aggression	
	Peer nominations of aggression
	Teacher reports on the TRF of BASC
	Parent CBCL ^c or BASC reports
	Self-reports
	Behavioral Observations
Substance Use	
	Self-reports (e.g., SRD)
	Arrest records
	Court records
	Teacher reports
	Parent reports
Academic Achievement	
	School grades
	Standardized test scores (e.g., ITBS ^d)
	Self-reports
	Archival graduation or withdrawal records
	Them full graduation of wither a war records
	Form of the Child Behavior Checklist (Achenbach, 1991) sessment System for Children (Reynolds & Kamphaus,
1992)	
^c CBCL = Child Behavior	Checklist (Achenbach, 1991)

^c CBCL = Child Behavior Checklist (Achenbach, 1991)
^d ITBS = Iowa Test of Basic Skills (1Hieronymous, Hoover & Lindquist, 1986)

	Mentor	Role Model	Modeling	Interpersonal Relationship
		Delinquency		
Intervention	delinquency and mentor and intervention		delinquency and modeling and intervention	
Outreach Program Trial			delinquency and modeling and trial	
		Aggression		
Intervention				
Outreach Program		aggression and role model and outreach program		
Trial				
Psychoeducational Methods				aggression and interpersonal relationship and psychoeducational methods

Table 2. Combinations of Search Terms Used

Note: Combinations shown for delinquency and aggression outcomes only. Similar searches were performed for substance use and academic achievement. Derivative forms of each term were also considered.

			Effec	t Size		Sampl	e Size		
Citation(s) ^a	Quality	Deling.	Agg.	Acad.	Subs.	Тх	Con	Outcomes	Length of Follow-up
Abbott, Meredith, Self-								Revised Problem Checklist for	· · ·
Kelly, & Davis (1997)								conduct disorder and socialized	
	3	0.073	-0.050	0.428		22	22	aggression; school grades	12-18 months
Aiello (1988)	3			-0.140		55	42	GPA	1 year
Anderson (1977)	3	-0.138				76	76	severity of subsequent offenses	Immediate Post-test.
Aseltine, Dupre, &								self-reported grades and	
Lamlein (2000)	3			0.012	.1915	76	118	substance use	6 month
Barnoski (2002)	3	0.224				78	78	criminal recidivism	12 months
Berger & Gold (1978)								Self-reported frequency of	
	4	0.073				46	18	delinquency	one year
Blechman, Maurice,									
Buecker, & Helberg									
(2000)	3	-0.180				45	137	Post-intake rearrest	2.5 years
Brooks (1995)	3			-0.210		23	19	GPA	Immediate Post-test.
Buman & Cain (1991)								High School Graduation, police	
	3	0.163		0.264		137	107	arrest record.	4 years
Cavell & Hughes									
(2000)	5		0.019			31	29	CBCL Aggression scores.	1 year
Davidson (1976) ^b									
Davidson & Redner									
(1988)									
Davidson, Seidman,									
Rappaport, Berck,									
Rapp, Rhodes &									
Herring (1977)									
Ku & Blew (1977)									
Seidman, Rappaport &	_	1							
Davidson (1980)	5	1.733				25	12	Police records.	1 year

Table 3 (in 3 sections) details of 39 studies included in Meta Analysis

			Effec	t Size		Sampl	e Size		
Citation(s) ^a	Quality	Delinq.	Agg.	Acad.	Subs.	Tx	Con	Outcomes	Length of Follow-up
Davidson (1976) ^b									
Davidson & Redner									
(1988)									
Davidson, Seidman,									
Rappaport, Berck,									
Rapp, Rhodes &									
Herring (1977)									
Ku & Blew (1977)									
Seidman, Rappaport &									
Davidson (1980)	5	0.986				12	12	Police records.	1 year
Davidson & Redner									
(1988)									
Davidson, Amdur,									
Mitchell & Redner									
(1990)	5	0.606				175	85	Police Records.	2 years.
Davis (1988)	5			-0.15		20	20	GPA	Immediate Post-test
Dicken, Bryson, & Kass								Parent/teacher reports of child	
(1977) ^c	5		0.295			20	12	aggression	15 weeks
Dicken, Bryson, & Kass								Parent/teacher reports of child	
(1977) ^c	5		0.392			21.5	8	aggression	15 weeks
Flaherty (1985)	4			0.000		21	21	GPA	1 year
Fo & O'Donnell (1972)									
Fo & O'Donnell (1975)									
Fo & O'Donnell (1979)									
O'Donnell, Lydgate, &									
Fo (1979)	5	-0.106				335	218	Arrests	3 years
Grossman & Tierney									
(1998)									
Grossman & Rhodes									
(2002)								self-reported drug use; self-	
Rhodes, Grossman, &								reported aggressive behaviors,	
Resch (2000)	5	0.078		0.106	0.1805	487	472	GPA	18 months
Hanlon, Bateman,									
Simon, O'Grady, &								Self-reported delinquency and	
Carswell (2002)	3	0.254			0.182	214	214	substance use	1 year

			Effec	t Size		Sampl	le Size		
Citation(s) ^a	Quality	Delinq.	Agg.	Acad.	Subs.	Tx	Con	Outcomes	Length of Follow-up
Harmon (1995)	4				.341	43	38	Self-reported substance use.	1-20 months
Hayes (1998)	_								End of School year in which intervention
	3			0.320		60	25	GPA	occurred
Johnson (1997, 1999)						1016			GPA in 10th, 11th, and
				0.000		134.6	171.3	CD 4	12th grade (while
	3			-0.026		4	6	GPA	program ongoing)
Keating (1996)									
Keating, Tomishima,								Self Report of Delinquency;	Immediate Post-test
Foster & Alessandri								Child Behavior Checklist	(after 6 months of
(2002)	3	0.295	0.720			34	34	(CBCL)	intervention)
Kelley (1973)	5			0.281		27	22	GPA	Immediate Post-test
Kelley, Kiyak, & Blak									
(1979)	3	0.490				65	63	Police contacts.	Immediate Post-test
Kemple & Scott-									
Clayton (2004)	5			0.084		729	729	GED	48 months
Lattimore, Mihalic,									
Grotpeter, & Taggart									
(1998)	5	0.431				56	44	High School Graduation	Immediate Posttest
LoSciuto, Rajala,									
Townsend, & Taylor.									
(1996)									
Taylor, LoSciuto, Fox,									
Hilbert & Sonkowsky								Frequency of substance use	
(1990, 1999)	3				.1985	180	193	during the past 2 months.	One academic year
Maxfield, Schirm, &									
Rodriguez-Planas								GPA, Self-reported alcohol use,	
(2003)	5	0.043		-0.041	13	580	489	self-reported criminal behavior.	Immediate to 10 months
Moore & Levine (1974)									
Moore (1987)	5	0.805				50	50	Police/court records.	1 year.
Newton (1994)								Violent incidents at school;	
								Grade point average; school	
	5	0.720	0.949	0.047		21	27	exclusions (suspensions)	4 months

			Effec	t Size		Samp	le Size		
Citation(s) ^a	Quality	Delinq.	Agg.	Acad.	Subs.	Tx	Con	Outcomes	Length of Follow-up
Polit, Kahn & Stevens									
(1985)									
Quint (1991)	3			0.037		270	405	School Completion	24 months
Reyes & Jason (1991)	4			0.070		77	77	Standardized test scores.	1 academic year
Rowland (1992)	4			-0.050		42	44	School Grades	None.
Royse (1998)								Disciplinary infractions and	
	4	0.360		.135		25	21	GPA	10 months.
Schinke, Cole, & Poulin									
(2000)	3			0.626		94	94	GPA	30 months
Watson (1996)	4			0.220		69	25	GPA	6 weeks
McCord (1978, 1979)	5	-0.030				253	253	Criminal records.	30 years

 ^a We include citations for all articles reporting results of the same studies.
 ^b Based on Lipsey & Wilson, we report articles based on Davidson (1976) as two separate studies.
 ^c Dickson, Bryce, & Kass (1977) reported separate analysis for males and females. Without sufficient information to combine these effects, we report them as separate outcomes for the meta-analysis.

Table 3 (second section) details of 39 studies included in Meta Analysis (cont'd)

Citation(s)	Sample Characteristics (Mentees)	Ages of Mentees	Sample Characteristics (Mentors)
Abbott, Meredith, Self- Kelly, & Davis (1997)	Boys from mother headed, single-parent households. 8-14 yrs., mean age 10 years., not diagnosed with mental or physical disabilities.	8-14	Midwestern affiliate of the Big Brothers/Big Sister of America. College educated, employed males as Big Brothers.
Aiello (1988)	underachieving students	middle school	education staff members
Anderson (1977)	Majority (97%) between 13-17 yrs., 69% male, referred by Juvenile Dept. for either criminal offenses or dependent- incorrigible (runaway, truant). pg. 49 - Age: 14.13, Severity of Original offense: 3.71 (scale 1-5), 51% male, 48% female.	13-17	Volunteers recruited through friends of court, speaking engagements, and universities, screened through multiple interviews, and identified as having sincere interest in helping someone have a productive life. White collar professionals, between 26-35 yrs.
Aseltine, Dupre, & Lamlein (2000)	Low income 6th grade students living in large urban setting.	12 to 13	Adult mentors over age 50.
Barnoski (2002)	Juveniles from juvenile confinement. Minimum of 5-6 months in Juvenile confinement remaining, non-sex offenders.	Under 18	Trusted adult volunteer to help youth set educational and vocational goals, and live drug-free, crime-free life. One year commitment; recruited through posters, service groups, internet, and from pastors. Mostly female.
Berger & Gold (1978)	Juvenile court-selected probationers.	Under 18	community volunteers
Blechman, Maurice, Buecker, & Helberg (2000)	Minors charged with nonviolent misdemeanors or first felonies Participant gender was 71.8% male ($n = 176$). Ethnicity was 76.7% white ($n = 188$), 17.1% Latino ($n = 42$), and 6.1% black, Asian, Native American, and multi-ethnic ($n = 15$).	8.85 - 18.33	Adult volunteers
Brooks (1995)	High school students nominated by teachers based on academic performance and extracurricular activities. From economically disadvantaged schools, primarily African American (89%) and female (86%).	15 - 18 years old	College student volunteers for mentoring program (81% female, 19% male, aged 19-42, 74% African-American, 26% White, min. 2.5 GPA)

page 41

Citation(s)	Sample Characteristics (Mentees)	Ages of Mentees	Sample Characteristics (Mentors)
Buman & Cain (1991)	Summer Youth Employment Program (SYEP) participants (low family income) who had automatically assigned Business Partners during the summer of 1986, and whose workplace included access to phones and were employed for more than 6 weeks. (Control group randomly selected from remaining files, and those who did not have Business Partners in subsequent years). 14-21 yrs old. Approx. 70% Black, 9% Asian, <1% Hispanic, 11% Native American, 8% White; nearly equal male/female. Ave. age 16, majority (59%) from mother-only households.	14-21	Volunteer mentors recruited by private sector companies participating in program to employ (at minimum wage) youth whose household incomes are below poverty level in Minneapolis.
10Cavell & Hughes (2000)	> 84th percentile Aggressive Behavior scale of the Teacher Report Form. Primarily African American (48%) and White (37%); and Male (77%).	Grade 2-3	College undergraduate students fulfilling course requirements.
Davidson (1976) Davidson & Redner (1988) Davidson, Seidman, Rappaport, Berck, Rapp, Rhodes & Herring (1977) Ku & Blew (1977) Seidman, Rappaport & Davidson (1980)	Local youth contacted by juvenile bureaus and considered in jeopardy of juvenile court referral. Mostly white (76%) and males (76%).	Mean age of 14.1 years.	College students matched on mutual interests, sex, and race.

Citation(s)	Sample Characteristics (Mentees)	Ages of Mentees	Sample Characteristics (Mentors)
Davidson (1976) Davidson & Redner (1988) Davidson, Seidman, Rappaport, Berck, Rapp, Rhodes & Herring (1977) Ku & Blew (1977) Seidman, Rappaport & Davidson (1980)	Youth from low income families with prior arrests. Mostly male (92%); white (58%) and African American (42%).	Mean age- 14.5 yrs.	College students matched on mutual interests, sex, and race.
Davidson, Amdur, Mitchell & Redner (1990) Davidson & Redner (1988)	Juveniles referred from local juvenile court. Mostly males (84%) and White (77%)	Mean age of 14 years	College students and some community volunteers.
Davis (1988)	Students repeating 9 th grade. Mostly males (60%); African American (46%) and White (54%)	Mean age of 15.6 years	Volunteer teachers and school staff.
Dicken, Bryson, & Kass (1977)	Families of elementary school age <i>boys</i> from low-income families. Most families were headed by single mothers. All were Caucasian.	6 - 13 years old	College students ; must be juniors or seniors; same sex as child; demonstrate motivation by attending orientation and supervisory sessions.
Dicken, Bryson, & Kass (1977)	Families of elementary school age <i>girls</i> from low-income families. Most families were headed by single mothers. All were Caucasian.	6 - 13 years old	College students ; must be juniors or seniors; same sex as child; demonstrate motivation by attending orientation and supervisory sessions.
Flaherty (1985)	Random sample of basic academic level (math and science) freshman students. 71% white, 28.5% black, Asian, or other. 52% low socioeconomic class, 19% inner city, 16.5% middle class, 7.5% mid-high class, 5% high socioeconomic class.	14-15	Members of the teaching staff at a high school.

Citation(s)	Sample Characteristics (Mentees)	Ages of Mentees	Sample Characteristics (Mentors)
Fo & O'Donnell (1972) Fo & O'Donnell (1975) Fo & O'Donnell (1979) O'Donnell, Lydgate, & Fo (1979)	Youth referred based on behavior and academic problems (truancy, poor academic achievement, classroom disruption, curfew violation, fighting). Ave. age 14 (7th, 8th grade). Hawaiian, Filipino, Japanese, Chinese, and Caucasian.	11-17	Adult residents of the community recruited through newspaper ads. Aged 17-65, both sexes, diverse group ethnically and occupationally. Education range from 4th grade-master's degrees (median achievement 12th grade).
Grossman & Tierney (1998) Grossman & Rhodes (2002) Rhodes, Grossman, & Resch (2000)	Majority of boys (62%) and Minority (not specified, 57%)	10-16 years old	well educated young professionals, incomes > 40,000
20Hanlon, Bateman, Simon, O'Grady, & Carswell (2002)	Inner-city youth referred as at risk for developing a deviant lifestyle and met one or more criteria: alcohol or drugs, history of delinquency or other deviant behavior, expulsion from school. 97.4% black, 2.6% white; 59% male, . 50% referred by family, 26% by school, 17% from community agency, 6% by juvenile justice system. 2/3 had been arrested before.	9-17 уо	Mentoring positions staffed by representative role models from community (young African-American college students) who were available during group mentoring sessions 4-5 days/wk. after school with 20 kids/session. Staff/child ratios 1:8 (never less than 1:10).
Harmon (1995)	Pregnant and parenting teens and young adults of Harford County. 98% female; 48% white, 50% black, 2% other; 80% unemployed; 42% pregnant	14-21 yo	Community volunteers whose work and family lives resemble participant's goals for future. Prosocial, positive role model volunteers
Hayes (1998)	Students identified by their counselors prior to entering 9th grade as being "at risk" of dropout; ave. family income in low average range, 25% students on free or reduced lunch, 11% absentee rate) More males identified as at risk than females.	grades 9- 12	Volunteer staff members from the high school, including teachers and support personnel. Only requirement was to mentor student for years student remained in school.

Citation(s)	Sample Characteristics (Mentees)	Ages of Mentees	Sample Characteristics (Mentors)
Johnson (1997, 1999)	At-risk youth based on recommendations from jr. high or high school teachers/counselors. Half male, half female, 75% black, middle-achieving students (B-C range GPAs), qualify for free or reduced-price lunch program	grades 9- 12	Mentors recruited through personal contacts, program presentations, TV and radio solicitations. Matched on gender (but not race). Initial training session and monthly check-ins with staff. Most over 45 yrs. Old, predominantly white, with older children who no longer live at home. Live and work in city. 1/3 of mentors personally made \$6,000 contribution toward student's financial support; 1/3 previously involved in another mentoring program.
Keating (1996) Keating, Tomishima, Foster & Alessandri (2002)	Youth deemed at-risk for juvenile delinquency or mental illness (but not involved in serious delinquent behavior). 65% male, 35% female; 32% white, 24% black, 37% Latino, 3% Asian, 3% other.	10-17 уо	Adults who live in surrounding communities and interested in helping troubled youth. Must be over 18 yrs., screened for commitment to program and appropriateness for involvement with at-risk youth. Mentors matched as close as possible on gender, ethnicity, age, geographical location, and common interests.
Kelley (1973)	Boys referred from court intake - deemed not serious enough for court hearing, but needing intervention. Mean age 14 yrs., 59% referred as 1st offense, equal number black/white.	10-16 yo	Undergraduate males from 2 urban colleges, all enrolled in psychology courses and volunteering as a course requirement. Mean age 27.5 years.
Kelley, Kiyak, & Blak (1979)	Youth in juvenile court diversion progam. No more than 3 "unofficial" police contacts; no formal adjudication hearings at juvenile court; voluntary admission to the program; no extreme disabilities; ages 10-17 yrs. Mean age 14.5 yrs. 78% black, 22% white. Equal male, female.	10-17 уо	Students from 2 urban colleges as volunteer counselors (1/2 4 yr. college, 1/2 community college), all enrolled in psychology courses and volunteering as a course requirement.
Kemple & Scott- Clayton (2004)	High school students in an large urban school district.	14-22	Employer Partners
Lattimore, Mihalic, Grotpeter, & Taggart (1998)	Youth from low income families receiving public assistance in 5 industrialized areas. Youth enter program as freshman in high school, and program continues through 4 years of high school.	14-20	Mentor is "Coordinator"; prosocial adult who acts as surrogate parent, role model, advisor, and disciplinarian to "Associate" (youth)
LoSciuto, L., A.K. Rajala, T.N. Townsend, and A.S. Taylor. (1996)	6th graders from low income communities. Primarily African American.	11-12	Volunteers ranging in age from 60-85. Primarily African American from low income communities. Asked to make 1 year commitment.

O(t)			
Citation(s)	Sample Characteristics (Mentees)	Ages of Mentees	Sample Characteristics (Mentors)
30Maxfield, Schirm, & Rodriguez- Planas (2003)	Youth entering 9th grade at a high school with dropout rates > 40%. Youth were not repeating 9th grade, did not have disabilities that would interfere with participation, and had GPA < 67th percentile.	14-18	Mentors were case managers with caseloads of 15-25.
Moore & Levine (1977) Moore (1987)	Selected by probation officer to be at high risk for re-offending. All were white males.	16-22 yo	Citizen volunteers matched to sex, ethnicity, education/vocation, and interests.
Newton (1994)	Middle school students selected on basis of school failure and history of violent behavior. Primarily male (73%) and African American (73%).	grades 7-8	College students; primarily men (83%) and African American (67%).
Polit, Kahn & Stevens (1985) Quint (1991)	Primarily low-income African American and Latino women who we pregnant or parenting at the time of study enrollment.	14-17	Volunteer women from low-income neighborhoods. Range in age from 20s to 70s, most with high school diploma, but not working. Matched to between 1 and 5 teens.
Reyes & Jason (1991)	Ninth grade students from a large urban school with a high (60%) dropout rate. Primarily Hispanic.	9th grade	Homeroom teachers - trained to provide guidance and counseling.
Rowland (1992)	Identified as high-risk of dropping out of school before graduation.	grades 1-5	Area business men and women, community leaders, retirees, and civic members.
Royse (1998)	African American teenagers, ages 14-16 from female-headed household and less than grade equivalency in reading, math, and science. Live in household with income at or below 125 % federal poverty guidelines.	14-16 years	African American male community volunteers. Most were college graduates in their 30s.
Schinke, Cole, & Poulin (2000)	40% female, ave. age 12.3 yrs., 63% black, 19% Hispanic, 13% white, 5% Asian and other.	12.3 avg	Boys and Girls Club of American staff assisted by parents and other volunteers
Watson (1996)	Hispanic middle school and high school students identified as "at- risk" at least one of the characteristics: 1. retained at least one grade, 2. 2 or more yrs below grade level in standardized tests, 3.failed at least 2 courses, 4. failed at least one section of the statewide standardized test.	middle/hig h school	Senior citizen and college student mentors recruited throughout community.
McCord (1978, 1979)	Boys from densely-populated urban industrial areas identified by schools, welfare agencies, churches and police as "difficult" or "average", given physical exams, and then matched in pairs on age, delinquency-prone histories, family background, and home environments (coin toss determined group).	5-13 yrs. Original study; 35- 44 for follow up	Social workers who tried to form a close personal relationship with boy and help with the boy and his family in variety of ways. Counselors not allowed to have contact with criminal justice agencies or with boys in control group.

Table 3 (third section) details of 39 studies included in Meta Analysis (cont'd)

Citation	Description of Mentoring	Additional Interventions
Abbott, Meredith, Self-Kelly, & Davis (1997)	Big Brothers/Big Sisters of America. Adult companion program; weekly companionship between boy and adult male for 12-18 months for a visit and/or activity. Big Brother to serve as positive role model to child in vocational, psychological, and social ways.	None
Aiello (1988)	take part in a series of structured and unstructured activities throughout the years. Bimonthly meetings between mentors and mentees.	None
Anderson (1977)	One to One program - volunteers spent at least 2 hrs. per week and were looked at role models, friend, or assistant	Family Crisis Intervention: Serving "most in need" families (children refusing to go home with families) with therapy sessions; at publication, data not yet available.
Aseltine, Dupre, & Lamlein (2000)	Mentors spend at least 2 hours/week in one on one contact with youth. Activities include tutoring, community service, recreational activities, and assistance with school projects.	Community Service (youth spend 1-2 hrs./wk.), Social Competence Training (26 weekly lessons include stress management, self-esteem, etc)., Family Activities (monthly weekend events for youth, their families, and their mentors).
Barnoski (2002)	Meet monthly during last 5-6 months of youth confinement in Juvenile facility	None
Berger & Gold (1978)	One on one similar to Big Brothers/Big Sisters	Some (number not specified) chose to participate in group counseling or tutoring.
Blechman, Maurice, Buecker, & Helberg (2000)	Adult volunteers who spent 2 hours a week for approximately 21 weeks with proteges Mentors attended a training program	None. all participants received Juvenile Diversion program. Study compared JD to JD+Mentoring
Brooks (1995)	take part in a series of structured and unstructured activities throughout the years. Bimonthly meetings between mentors and mentees.	None
Buman & Cain (1991)	Volunteer mentors commit to meet Youth Partners at youths' worksites, contact them by phone once/week to discuss work issues, accompany them to work sponsored events.	none
10Cavell & Hughes (2000)	"Therapeutic" mentors received 18 hours of training. Mentor visits were at least 1 hour per week outside of school hours for 16 months of intervention. Goal of providing accurate understanding, emotional acceptance, and firm limits on antisocial behaviors. Engaged in interactive activities.	Treatment group received therapeutic mentors (i.e., highly trained and supervised), teacher consultation, parent consultation, and problem-solving skills training. Control group received "standard" (i.e., untrained and unsupervised) mentoring.

Citation	Description of Mentoring	Additional Interventions
Davidson (1976)	Relationship building, behavioral contracting, and child advocacy.	Community Advocacy (targeting of community resources).
Davidson & Redner		
(1988)		
Davidson, Seidman,		
Rappaport, Berck,		
Rapp, Rhodes &		
Herring (1977)		
Ku & Blew (1977)		
Seidman, Rappaport &		
Davidson (1980)		
Davidson (1976)	Relationship building and child advocacy.	Community Advocacy (targeting of community resources).
Davidson & Redner		
(1988)		
Davidson, Seidman,		
Rappaport, Berck,		
Rapp, Rhodes &		
Herring (1977)		
Ku & Blew (1977)		
Seidman, Rappaport &		
Davidson (1980)		
Davidson, Amdur,	Relationship building, behavioral contracting, and child advocacy.	None
Mitchell & Redner		
(1990)		
Davidson & Redner		
(1988)		
Davis (1988)	Relationship building, support, attendance and academic monitoring.	None
Dicken, Bryson, &	companionship program, 2 visits and 6 hrs. of contact per week during	none
Kass (1977)	an academic semester in a variety of settings.	
Dicken, Bryson, &	companionship program, 2 visits and 6 hrs. of contact per week during	none
Kass (1977)	an academic semester in a variety of settings.	
Flaherty (1985)	Members of the teaching staff served as advocating adults for	None
	mentees.	

Citation	Decorintion of Montoring	Additional Interventions
Fo & O'Donnell	Description of Mentoring Adult buddies attempted to influence youth through their relationship	contingent material reinforcement for target behaviors
(1972)	and contingent use of social and material reinforcement. Buddies paid	contingent material reinforcement for target benaviors
Fo & O'Donnell	\$144/month by earning points for training, contact, and	
(1975)	documentation.	
Fo & O'Donnell	documentation.	
(1979)		
O'Donnell, Lydgate, &		
Fo (1979)		
Grossman & Tierney	Big Brother Big Sisters program (BBBS), 3-4 hr. meetings 2-4 times	none
(1998)	per month for at least one year.	lione
Grossman & Rhodes		
(2002)		
Rhodes, Grossman, &		
Resch (2000)		
20Hanlon, Bateman,	Group mentoring session 4-5 days/week after school. Homework help,	All subjects received individual counseling. Counselors in
Simon, O'Grady, &	regularly scheduled activities and presentations, holiday parties, field	the experimental clinic were trained in specific case
Carswell (2002)	trips.	management strategies, were provided support in identifying
		community resources. Counselors also led informal
		discussions about parenting and led program-sponsored
		parent/child social events. Subjects in the experimental
		condition also received remedial education.
Harmon (1995)	Goal to provide opportunity for youth to bond with prosocial others,	Drug education, monthly career and/or personal development
	increase self-esteem, life management, and employability skills, and	workshops, "Bright Futures" curriculum for high risk youth
	decrease favorable attitudes toward drug use.	(using worksheets, discussion, role play for sessions ranging
		from self-esteem to drug abuse education), Peer Leadership
		Training (after 80% completion of Bright Futures program;
		includes weekend retreat).
Hayes (1998)	Staff met 4 times for 1 hour during 1st year to receive training in at-	None
	risk student behavior. Mentors to spend as much time with mentee as	
	they feel comfortable. Mentors provided support and guidance to their	
	student mentees by placing emphasis on interpersonal relationships,	
	problem solving techniques, communication skills, positive behavior,	
	study skills.	

		puBe ie
Citation	Description of Mentoring	Additional Interventions
Johnson (1997, 1999)	Mentors meet with mentees at least once monthly, with phone calls in between meeting times. Provide assistance in college and financial aid application process, attend SAS outings, monitor student's grades, and report on relationship's progress with SAS program staff.	None
Keating (1996) Keating, Tomishima, Foster & Alessandri (2002)	Youth and adults spend a minimum of 3 hrs. in activities such as going to sporting event, the movies, or a park.	Life skills training - a monthly seminar conducted by local professionals on topics such as: child abuse prevention, drug and alcohol abuse, cross cultural awareness, health, nutrition, and school problems.
Kelley (1973)	Ultimate goal for each student counselor was to establish with his juvenile companion, "corrective counseling relationship." 1:1 mentors, 3-8 months (ave. 5.6 months), 4 times/month, less than 3 hrs. each meeting.	None
Kelley, Kiyak, & Blak (1979)	Meetings weekly for a minimum of 4 hrs.	None
Kemple & Scott- Clayton (2004)	Interpersonal support.	Implemented Career Academies - a school-within-a-school organization and that also provided i
Lattimore, Mihalic, Grotpeter, & Taggart (1998)	"Coordinator", or mentor, coordinates the program for youth partner. 250 hrs. educational activities (computer-assisted instruction, peer tutoring); 250 hrs. development activities (cultural activities, acquiring life/family skills, college and/or occupational training); 250 hrs. service activities (community service projects, helping with public events, work as volunteer for various agencies).	Education activities (e.g., peer tutoring, computer-assisted instruction), development activities (e.g., planning for college, job preparation), service activities (e.g., community service, volunteering). Financial Incentives.
LoSciuto, L., A.K. Rajala, T.N. Townsend, and A.S. Taylor. (1996)	Spent a minimum of 4 hours together each week, engaging in a variety of activities (.e.g. helping with homework, attending class field trips, attending cultural/sporting events).	None. Treatment condition consisted of mentoring plus community service, classroom-based life skills curriculum, and parent workshops. Control group received community service, classroom-based life skills curriculum, and parent workshop interventions without mentoring.
30Maxfield, Schirm, & Rodriguez-Planas (2003)	No description of specific mentoring activities other than mentoring being a component of the case management. Noted that case managers developed "deep personal relationships" with 40 - 60 percent of students at some sites.	Case management, target of 250 hours in each of 3 service components - education, developmental activities, and community service. Financial incentives.
Moore & Levine (1977) Moore (1987)	Weekly meetings between "citizen counselors" and subjects.	None - probation programs for all individuals. Citizen counseling only to treatment group.

Citation	Description of Mentoring	Additional Interventions
Newton (1994)	Each mentor met weekly with 1-2 students during 1 semester. Provided academic assistance, worked with teachers to establish	None
	behavioral goals, and served as positive role models.	
Polit, Kahn & Stevens (1985) Quint (1991)	Served as confidantes, escorted to appointments, recreational events, made reminder calls, and acted as paraprofessional case managers.	Informational workshops, links to services, and individual counseling.
Reyes & Jason (1991)	Guidance and counseling by homeroom teachers.	Redesign of school day to keep students in homeroom together (3 core classes). Feedback to parents every 5 weeks.
Rowland (1992)	Mentors met with high-risk students for min. of 1 hr./wk. for school year.	None
Royse (1998)	No details on content of mentoring. Also included monthly group outings.	None
Schinke, Cole, & Poulin (2000)	Discussions with adults.	Weekly structured activities of the educational enhancement program.
Watson (1996)	Four distinct mentoring treatments: (1) Mentor called student 2x/wk. (2) Student instructed to call mentor 2x/wk. (3) Mentor met with group of 5 students 2x/wk. (4) Mentor met with student 2x/wk.	none
McCord (1978, 1979)	5 year treatment; counselors assigned to each family visited ave. twice a month.	For treatment group, 1/3 focused on family problems, 1/2 boys tutored in academic subjects, 1/2 received medical or psychiatric attention, 1/4 sent to summer camps, most brought into Boy Scouts, YMCA, or similar community programs.

I^2 SMD 95%CI Ζ Η Model Q df Delinquency (k = 20 studies) Unweighted 0.34 0.14 - 0.54 3.34** 74.2% 1.97 73.77** 19 Sample size weighted 3.62** 0.23 0.11 - 0.36 73.3% 1.94 71.25** 19 Aggression (k = 6 studies) 5 Unweighted 0.39 0.07 - 0.70 2.43* 33.7% 1.23 7.54 0.06 - 0.74 5 Sample size weighted 0.40 2.28* 48.9% 1.40 9.78 Drug Use (k = 6 studies) Unweighted 0.16 0.04 - 0.28 2.54* 31.2% 1.21 7.30 5 Sample size weighted 0.13 -0.02 - 0.28 1.70 +73.0% 1.92 18.50 5 Academic Achievement (k = 20 studies) Unweighted 0.004 - 0.20 1 19 0.10 2.03* 0.0% 16.5 Sample size weighted 0.08 0.01 - 0.15 2.68* 25.3% 1.16 25.4 19

Table 4

Standardized Mean Difference Effect Sizes and Homogeneity Statistics from Mentoring Meta-Analyses

Overall Effects (k = 39 studies)

Unweighted	0.23	0.12 - 0.35	3.97**	57.8%	1.54	90.0**	38
Sample Size Weighted	0.23	0.11 - 0.36	3.62**	73.3%	1.94	71.2**	38
Note: $+ n < 10 * n < 0$)5 ** n <	< 01					

Note: +p < .10, *p < .05, **p < .01

Table 5

Differences in Mean Effect Sizes by Study Design

	~	experim Designs	ental	Random	ized Cor Trials			
	# Studies	SMD	Z	# Studies	SMD	Z	Ζ	Р
Delinquency	10	0.16	2.26	10	0.53	7.36	3.61	<.05
Aggression	3	0.37	2.85	4	0.54	3.66	0.23	ns
Drug Use	4	0.23	2.02	2	0.02	0.16	1.03	ns
Academic Achievement	14	0.12	1.99	6	0.05	0.59	0.58	ns

	,	Level of Moderator								Outcome
		Absent Present I						Distribution		
Moderator	k	SMD	L	U	k	SMD	L	U	t	$\chi^{2(5)}$
Mentee Selection										
Individual Risk	17	0.14*	0.02	0.26	15	0.13**	0.06	0.20	0.19	3.78
Environmental Risk	11	0.12	0.05	0.20	6	0.20	-0.09	0.48	0.66	6.73
Key Processes										
Modeling/Identification	19	0.11**	0.04	0.19	15	0.09**	0.04	0.15	0.38	2.13
Emotional Support	12	0.08*	0.00	0.16	22	0.24**	0.11	0.36	1.88*	6.64
Teaching	11	0.11*	0.01	0.21	26	0.21**	0.10	0.32	1.08	2.00
Other Interventions	22	0.16**	0.09	0.23	17	0.15**	0.04	0.26	0.20	6.84
Motivations of Mentors										
Civic Duty	10	0.07	-0.04	0.17	20	0.17**	0.07	0.27	1.52	7.41
Professional Development	19	0.11**	0.02	0.20	13	0.33*	0.13	0.52	2.24*	9.70+
Quality and Fidelity Checks										
Quality Check	13	0.11**	0.04	0.18	17	0.15**	0.03	0.27	0.56	3.68
Fidelity Check	26	0.13**	0.06	0.20	4	0.15	-0.20	0.50	-0.17	2.86

Table 6Moderation of Overall Mentoring Effects

Notes: + p < .10, * p < .05, ** p < .01

Random effects models of standardized mean differences (SMD) are the sources of the significance tests for the SMDs within levels of each moderator. The *t* statistic derives from a significance test of the difference between SMDs across levels of the moderator, with degrees of freedom equal to the total number of studies less 2.

k = number of studies, SMD = standardized mean difference, L = lower limit of the 95% confidence interval for the SMD, U = upper limit of the 95% confidence interval for the SMD

Excluded Studies
Abcug (1991)
Baldwyn Separate School District, MS. (1982).
Banta & Lawson (1980)
Barron-McKeagney, Woody, & D'Souza (2001)
Beier, Rosenfeld, Spitalny, Zansky, & Bontempo (2000)
Bellamy, Springer, Sale, & Espiritu, (2004)
Blakely, Menon, & Jones (1995)
Blinn-Pike, Kuschel, McDaniel, Mingus, & Mutti (1998).
Bruce & Mueller (1994)
Cave & Quint (1990)
Colley (2003)
Colley (2003)
Colson, Godsey, Mayfield, Nash, & Borman (1978)
Dance (2001).
Dappen & Isernhagen (2002).
Davis, & Haney (2003)
Davison (1994)
DuBois & Silverthorn (2005).
Frazier, Richards, & Potter (1981) – 2 studies
Galvin (1989)
Garate-Serafini, Balcazar, Keys, & Weitlauf (2001)
George (1986)
Goodman (1972)
Graber (1985)
Green (1979)
Guetzloe (1997)
Hayward & Tallmadge (1995)
Heard (1990)
Herrera, Sipe, & McClanahan (2000)
Hill (1972)
Hines (1988)
Howitt, Moore, & Gaulier (1998)
Huisman (1992)
Joseph (1992)
Keenan (1992)
King, Vidourek, Davis, & McClellan (2002)
Klaw, Rhodes, & Fitzgerald (2003)
Lakes (1997)
Laughrey (1990)
Lee, Plionis, & Luppino (1989)
McPartland & Nettles (1991)

Mecartney (1994)
Mertens (1988)
Mitchell, & Casto (1988)
Morley, Rossman Kopczynski, Buck, & Gouvis (2000)
Nelson, & Valliant (1993)
New York City Board of Education (1986)
Pagan & Edwards-Wilson (2003)
Powers & McConner (1997)
Powers, Sowers, & Stevens (1995)
Reglin (1997)
Reller (1987)
Rhoden-Trader (1998)
Rhodes, Haight, & Briggs (1999)
Rippner (1992)
Roberts, & Cotton (1994)
Rockwell (1997)
Rollin, Kaiser-Ulrey, Potts, & Creason (2003) – 2 studies
Roussos (2002)
Schobitz (2004)
Seidle (1982)
Slicker & Palmer (1993)
Smith (1990).
Stanwyck & Anson\ (1989)
Sterba (2001)
Struchen & Porta (1997)
Tierney, Grossman, & Resch (1995)
Turner & Scherman (1996)
Valenzuela-Smith (1984)
Welkowitz & Fox (2000)
Wunrow & Einspruch (2001)

Figure Captions

Figures 1-4. Forest plots of meta-analysis of the effects of mentoring interventions for each outcome. Figure 1 reports studies measuring outcomes related to delinquent involvement.

Figure 2 reports effects related to academic achievement.

Figure 3 reports effects on aggression or externalizing behaviors.

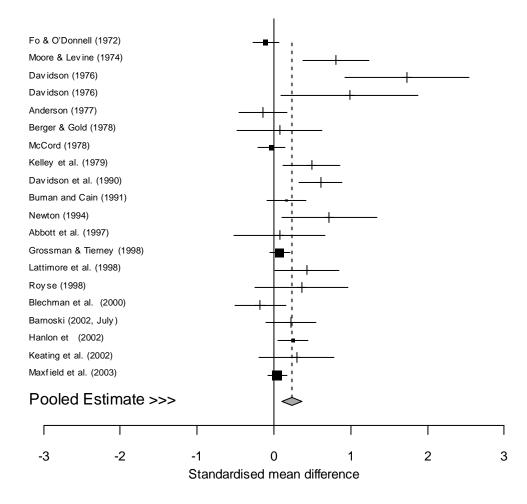
Figure 4 reports effects on illegal drug use. The size of the center square shows the weight assigned to the study and the width of the error bars shows the 95% confidence interval for the effect size of each study.

Figures 5-7. Plots of average overall standardized mean difference (SMD) effect sizes and 95% confidence intervals by levels of moderating variables.

Figure 5 graphs moderation of overall effects by two selection criteria.

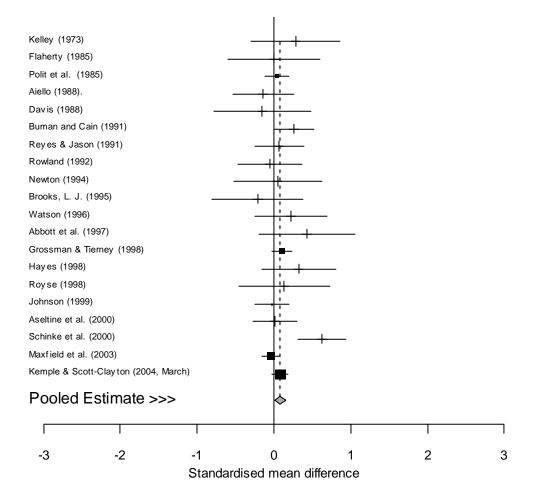
Figure 6 graphs the overall effect estimates by the presence or absence of key processes in the mentoring intervention, including emotional support, promotion of modeling or identification with the mentor, and teaching.

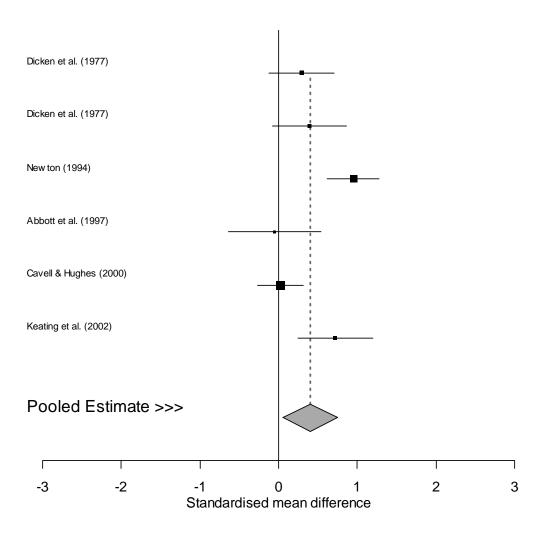
Figure 7 graphs moderation by two possible motivations of mentors, civic duty and professional development.



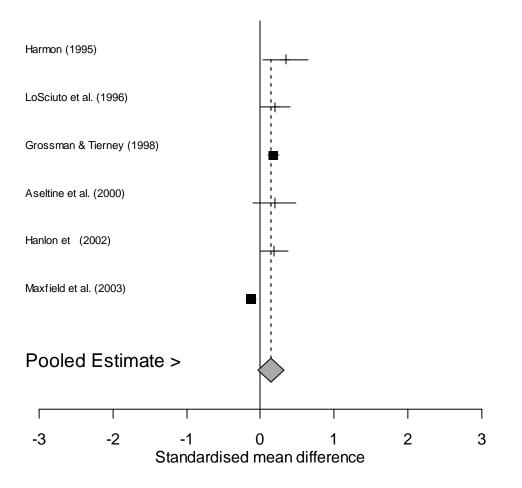
Delinquency

Academic Achievement

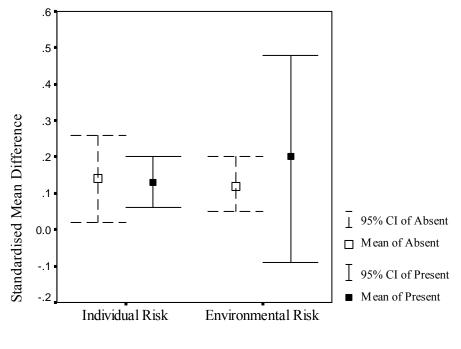




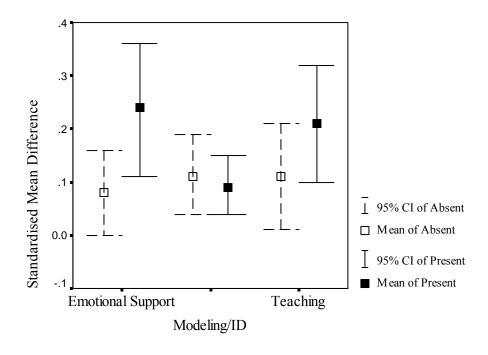
Aggression



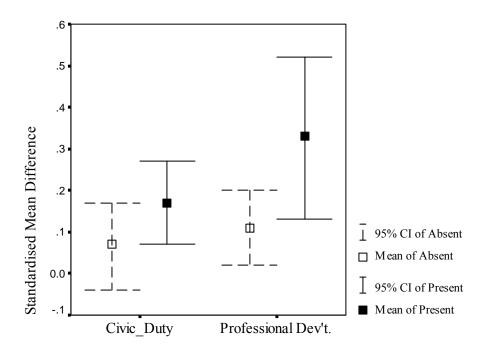
Drug Use



Selection Criteria



Processes



Motivations of Mentors

10.0 Appendices

Lipsey and Wilson (1998) Codebook DuBois et al. (2002) Code Sheet Tolan et al. (2004) additional coding

Juvenile Delinquency Meta-Analysis Coding Manual

REVISED ELIGIBILITY CRITERIA FOR INCLUSION OF A STUDY IN THE DELINQUENCY META-ANALYSIS

1. The study must investigate the effects of an intervention or treatment, broadly defined. In addition to therapeutic type treatments, eligible interventions can include such modalities as incarceration, probation, systems intervention, and the like. Note that the intervention need not explicitly aim to reduce or prevent delinquency. For example, a program to teach delinquents to read would qualify if it met all other criteria even though it was presented as an academic improvement program rather than a delinquency reduction program. The following interventions, however, are specifically excluded: (a) treatments targeted exclusively on substance abuse without attention to any other components of antisocial behavior or outcome variables representing delinquency other than substance use violations; (b) pharmaceutical or medical treatments without significant psychosocial components, e.g., drugs, diet, cosmetic surgery, and the like.

2. The intervention must be applied to a sample that includes juvenile offenders. An offender is defined as a person apprehended by the police, involved with the juvenile or criminal justice system, or identified as having engaged in behavior chargeable under applicable laws, whether or not apprehended or charged. Chargeable offenses include "status" offenses (runaway, truancy, curfew violations, incorrigible, out of parental control) and actions in school and other such contexts that are interpretable as chargeable offenses even if not presented as delinquent behavior, e.g., fighting (assault), damaging school property (vandalism), and the like. A juvenile is defined as anyone under the age of 21 (i.e., age 20.9 or under). If both juveniles and adults are included in the treatment sample, the study is acceptable if the study reports the juvenile results separately or juveniles constitute a majority of the subjects for whom results are reported. Note that if there are any clearly identified juvenile offenders under these definitions in the treatment sample (even one), this eligibility criterion is met.

3. The study must measure at least one quantitative delinquency outcome variable. In addition, it must report results on at least one such a variable in a form that, at minimum, allows the direction of the effect to be determined (whether the outcome was more favorable for the treatment or control group). If a delinquency outcome is measured but the reported results fall short of this standard, the study will still be acceptable if the required results can be obtained from the author or other sources. A delinquency outcome variable is one that represents, at least in part, the subject's involvement in behavior that constitutes chargeable offenses as defined in 2 above.

4. The study design must involve a comparison that contrasts one or more identifiable focal treatments with one or more control conditions. Control conditions can be "no treatment," "treatment as usual," "placebo treatment," and so forth as long as they do not represent a concerted effort to produce change. Thus, treatment-treatment comparisons are not eligible unless one of the "treatments" is explicitly presented as a form of control condition, e.g., a "straw man" treatment not expected to be effective. When different naturally occurring facilities or groups (e.g., court or probation dispositions) are

compared, the study will be eligible only if the different groups are presented as a contrast between a program or intervention of special interest and a control (e.g., "treatment as usual"). For example, a comparison of the pre and post arrest rates for juveniles in each of several probation camps would not be eligible unless it was explicitly presented as a contrast between camps with distinctive programming, e.g., "milieu therapy," and others that followed relatively indistinctive routine and customary practices.

Random assignment designs that meet the above conditions are always eligible under this criterion. One-group pretest-posttest studies are never eligible (studies in which the effects of treatment are examined by comparing measures taken before treatment with measures taken after treatment on a single subject sample). Non-equivalent comparison group designs may be eligible (studies in which treatment and control groups are compared even though the research subjects were not randomly assigned to those groups). To be eligible, however, such comparisons must have either (a) matching of the treatment and control groups prior to treatment on at least one recognized risk variable for delinquency such as prior delinquency history, sex, age, ethnicity, or socioeconomic status; (b) a pre-intervention measure (pretest) for at least one delinquency outcome variable on which the treatment and control groups can be compared; or (c) a preintervention measure on at least one recognized risk variable for delinquency (as above) on which the treatment and control groups can be compared. Note that the preintervention measures need not show that the treatment and control groups are actually similar, only be capable of showing their degree of similarity (or dissimilarity).

5. The study must be set in the U.S. or a predominately English-speaking country and use juveniles resident to that country. Note that the juveniles need not be English-speaking or "Anglo." A study conducted in the U.S. or Canada with resident Hispanic juveniles, for example, would qualify. In addition, the study must be reported in English; studies reported in another language will be excluded irrespective of where they were conducted or the nationality of the juveniles.

6. The date of publication or reporting of the study must be 1950 or later even though the research itself might have been conducted prior to 1950. If, however, there is evidence in the report that the intervention under study was applied to the research sample prior to 1945 (i.e., more than five years before the 1950 cutoff date), then the study should be excluded.

ELIGIBILITY CHECKLIST

<u>No</u><u>Yes</u>

_____ Involves a "treatment," broadly defined, that can be viewed as potentially having some practical benefit for juvenile or society; not restricted to a treatment of solely theoretical interest.

STUDY HEADER AND EXPERIMENTAL COMPARISONS

Definition of a study. The "unit" to be coded consists of a study, i.e., one research investigation of defined subject samples compared to each other and the treatments, measures, and statistical analyses applied to them. Sometimes there are several different reports of a single study. In such cases, the coding should be done from the set of relevant reports, using whichever is best for each item to be coded; be sure you have the full set of relevant reports before beginning to code. Sometimes a single report describes more than one study, e.g., a series of similar studies done at different sites. In these cases, each study should be coded separately as if each had been described in a separate report.

Study and Coder Identification

[Note: Variable names for SPSS in brackets, e.g., [ID]; these are not shown in FileMaker and can be ignored for coding purposes.]

______ Identification number of primary report as assigned in the master bibliography [ID].

_____/ ____ Date coded [CodeDate] ______ Coder's initials (3 letters) [Coder]

CONTEXT SCREEN

Type of publication [SH2] (if multiple, code highest in list; e.g., if dissertation and journal article, code study as journal article).

- 1 book
- 2 journal article/book chapter
- 3 thesis/dissertation
- 4 technical report
- 5 conference paper
- 6 other: ___

Year of publication [SH3] (two digits; estimate if necessary). If you have multiple reports enter the year that corresponds to the report you selected under 'type of publication' above. If there are multiple reports of the same type, use the earliest date. [Eligibility issue- not before 1950]

Senior author's discipline [SH5] (check best one): Note that this question asks about the *senior* author – thus, if more than one author, use discipline of first author.

- 01 psychology
- 02 sociology
- 03 education
- 04 criminal justice; criminology
- 05 social work
- 06 psychiatry; medicine
- 07 political science
- 08 anthropology
- 09 other:
- 10 cannot tell

Country in which study conducted [SH6]

[Eligibility issue- should be English speaking culture]

- 1 UŠA
- 2 Canada
- 3 Britain
- 4 other Commonwealth/English speaking
- 5 other
- 6 cannot tell

Role of evaluator/author in the program [SH9] (if more than one, check the highest on the list): [Note: This item is focusing on the role of the research team working on the evaluation regardless of whether they are all listed as authors.]

- 1 Evaluator delivered therapy/treatment
- 2 Evaluator involved in planning, controlling, or supervising delivery treatment or Evaluator is designer of program
- 3 Evaluator influential in service setting but no direct role in delivering, controlling, or supervision
- 4 Evaluator independent of service setting and treatment; research role only
- 5 cannot tell

Program age at time of research [SH10] (check best judgment): [Note: If several treatments of different sorts, answer in terms of the treatment to be used in the aggregate experimental comparison, next section. If organization predates treatment, respond in terms of how new treatment is if can assess; if not, indicate how new organization is if can assess. This item is attempting to distinguish between inexperienced, formative, immature programs and those that have been refined and are more mature.]

- 1 relatively new, e.g., less than two years old or first of relatively few client cohorts
- 2 established program, in place two years or more, or many client cohorts
- 3 defunct program, evaluated post hoc
- 4 cannot tell

Program sponsorship [SH11] (check best one): [Note: Who administers and "owns" the program irrespective of where housed. This is a question of who makes decisions like staffing, changing the program, etc. The first two categories are basically for research and demonstration programs organized by researchers primarily for research purposes. Usually the last three categories are the appropriate choices if the work is done in a service agency even if for research purposes.]

- 1 demonstration program/treatment administered by researchers for one treatment cohort only
- 2 demonstration program/treatment run by researchers for multiple treatment cohorts
- 3 independent "private" program with own facility, staff, etc. (e.g., YMCA, private agency, university clinic)
- 4 public program, non criminal justice sponsorship (e.g., school sponsored, community mental health, department of social services)
- 5 public program, criminal justice sponsorship (e.g., police, probation, courts)
- 6 cannot tell

GROUPS SCREEN

Experimental Comparisons Worksheet

Step 1: Identify all group comparisons in the study. A comparison consists of a configuration in which group differences are or could be tested with t-tests, F-tests, Chi-squares, etc. applied to various dependent measures. Your concern now is with the group comparisons, not the number or nature of dependent measures on which they may be compared (that comes later). For example, one treatment group compared with one control group on six dependent measures is one experimental comparison. The full range of interesting variation on experimental comparisons expected in studies includes the following three possibilities:

(a) Aggregate treatment and control groups. The largest subject groupings on which contrasts between experimental conditions can be made. Often there is only one aggregate treatment group and one aggregate control group, but it is possible to have a design with numerous treatment variations (e.g., different levels) and control variations (e.g., placebos) all compared (e.g., in ANOVA format). These are the groups you will identify on the GROUPS screen.

Step 2: Write in the name/description of <u>each</u> aggregate treatment group and <u>each</u> aggregate control group in the appropriate boxes and, underneath, the number (count) of such groups.

[SH24]: Total number of treatment groups from this study.

[SH25]: Total number of control groups from this study.

Step 3: You will code only one aggregate treatment vs. control comparison plus selected breakouts and post-treatment follow-ups. If there is more than one aggregate treatment group and/or more than one aggregate control group, a selection of which pairing to code must be made as follows:

(a) More than one aggregate treatment group. First, determine if the various treatments are sufficiently similar to combine. This requires that treatment be virtually the same, at least by generic label, for each group, e.g., groups with the same treatment but implemented at different sites or stratified into subgroups that can be recombined into a sensible whole. In such cases, combine the treatment groups into a composite whole if appropriate statistics are available (note: an Excel calculator called "group combo" is available to do the required computations for this in some cases). If statistics for combination are unavailable, select one treatment group to code, as indicated below, and drop the others. Note that if each treatment group has its own distinct control group, separate studies are constituted requiring that each treatment-control pair be coded as independent studies.

If the treatments are distinct, e.g., deliberate experimental variations, and cannot be combined into a relatively uniform composite, then one must be selected as follows:

- If one treatment is clearly the focal concern of the study, with others serving as examples of more conventional approaches, etc., then select the focal treatment.
- If the treatments are parametric variations, e.g., counseling with and without advocacy, then select the most complete or extensive treatment, e.g., the counseling with advocacy. Extensive refers to breadth of services not number of hours of service.

This is a subset/superset issue. If one treatment is a subset of another, in the sense of having some but not all of the treatment elements of the other take the superset as the treatment group of interest.

• If the treatments are different, of equal interest to the study, and of equal completeness, then select the one with the largest N. If equal N, select the one that is least unusual and if equal in that regard, make a random choice (coin toss).

(b) More than one aggregate control group, e.g., attention placebo, no control, etc. Select the best control group available to code from the rank order listing below (best listed first):

- 1. "no treatment" control (control gets no treatment, left alone)
- 2. placebo control (controls get some attention or sham treatment)
- 3. treatment as usual control (controls get "usual," handling instead of special treatment, e.g., regular probation or school)
- 4. "straw man" alternate treatment control not expected to be effective but used as contrast for treatment group of primary interest

If there are multiple groups in any of these categories, combine them if possible and sensible; otherwise, choose the one aimed at the group most similar to the group receiving the treatment of interest. If you still can't choose on this basis, randomly select one group as the control.

If there are no control groups in these categories, i.e., an uncontrolled study or one comparing alternate treatments to each other but not to a control, the study is ineligible for coding. Be careful, however, not to confuse "treatment as usual" controls, which are eligible, with "treatmenttreatment" comparisons, which are not eligible. If a treatment is a deliberately designed as an "add on" to the conditions the juveniles otherwise experience, then it cannot be considered a control. Treatment as usual is the normal or usual condition of the juveniles at issue. For example, in a study of treatment of probationers, the "usual" treatment is normal probation. Comparison of juveniles on normal probation with those receiving special intensive supervision, extra counseling, or the like would be an eligible study. Also, do not confuse a placebo treatment, which is eligible, with an "alternate treatment" comparison. A placebo treatment is deliberately set up for the purpose of making a particular contrast with treatment, i.e., it has certain characteristics of treatment but lacks the presumed critical ingredient. Alternate treatments, by contrast, are legitimate treatments in their own right, not defined in terms of their role as a contrast for the focal treatment of interest. Sometimes an alternate treatment is used for comparison with no expectation that it will be effective, i.e., it is a "straw man" treatment perceived ineffective and included for contrast with an identifiable focal treatment of primary interest. In such cases, the alternate treatment control would be eligible-it is virtually a placebo condition.

Reminder: If there are multiple treatments, each paired with its own control group(s), these are coded as separate studies. The above applies only to cases where multiple treatments and/or multiple controls are compared altogether in a single multi-group study.

Step 4: Finally, write the names/descriptions of the aggregate treatment and aggregate control group chosen in the designated places at the bottom of the GROUPS screen. Note: At this point, the one aggregate experimental comparison to be coded has been identified (i.e., one aggregate treatment group compared with one aggregate control group). Only that one aggregate comparison should be considered in completing the remainder of the coding.

GROUP EQUIVALENCE SCREEN

The unit on which assignment to groups was based [SH26] (check best one):

- 1 ____ individual juvenile, i.e., some juveniles assigned to treatment, some to comparison group (this is the most common case)
- 2 ____ classroom, facility, etc., i.e., whole classrooms, etc. assigned to treatment, comparison groups
- 3 ____ program area, regions, etc., i.e., region assigned as an intact unit
- 4 ____ cannot tell

How subjects assigned to treatment and control groups [SH27] (check best one):

Random or quasi-random:

- 01 _____ randomly after matching, yoking, stratification, blocking, etc. (This means matched or blocked first then randomly assigned within each pair or block. This does not refer to blocking after treatment for the data analysis.)
- 02 ____ randomly without matching, etc. (includes also cases such as when every other person goes to the control group)
- 03 ____ regression discontinuity; quantitative cutting point defines groups on some continuum (this is rare)
- 04 _____ wait list control or other such quasi-random procedures presumed to produce comparable groups (no obvious differences). [This applies to groups which have individuals apparently randomly assigned by some naturally occurring process, e.g. first person to walk in the door.]

Nonrandom, but matched (control group selected to <u>match</u> treatment group):

- 05 ____ matched on pretest measures of some or all variables used later as outcome measures (individual level)
- 06 ____ matched on demographics: big sociological variables like age, sex, ethnicity, SES, (individual level) [Note: If matched on both personal characteristics and demographics call it the former not the latter]
- 07 ____ matched on personal characteristics, delinquency history, introversion-level, self-esteem, etc. other than dependent variables used later as outcome measures (individual level)

08 _____ equated groupwise; e.g., picking intact classroom of similar characteristics to treatment classroom e.g. mean age of groups are equal.

Nonrandom, no matching (descriptive data regarding the nature of the group differences before treatment must be available for study with this design to be eligible; if initially nonequivalent groups, posttest only, with no information about group similarity, then study is not eligible for coding):

09 _____ originally random or quasi-random but with refusals, exclusions, selections, or other degradations after assignment and before

	treatment starts amounting to 10 to 15 percent of group or more.
	[Note: This does not refer to attrition after treatment begins, only
	between point of assignment and onset of treatment, e.g. groups
	selected randomly from school roster but many refuse to participate in
	offered treatment. Treatment drop-out issues are coded elsewhere.]
10	individual selection on basis of need, volunteering, convenience, or
	some other such factor
11	convenience comparison groupwise, i.e., other available group such as
	a classroom taken w/o matching or equating (like individual selection
	but done groupwise)
12	other:
13	cannot tell

Confidence of judgment on how subjects were assigned [SH28]:

	-			
y Low Low	Moderate	High	Very High	
1 2	3	4	5	
uess) (Informed	(Weak	(Strong	(Explicitly	
Guess)	Inference)	Inference)	Stated)	
	1 2 uess) (Informed	1 2 3 uess) (Informed (Weak	1234uess)(Informed(Weak(Strong	12345uess)(Informed(Weak(Strong(Explicitly

Identify all the variables for which comparisons were made between the treatment and control group <u>prior</u> to application of the treatment. These are comparisons that would indicate how similar the treatment and control groups were on some variable(s) after assignment to the respective groups but before treatment was given to the treatment group. Divide these comparisons into two categories:

(a) statistical comparisons— variables on which the groups are compared in terms of statistics such as means or proportions, or for which the results of statistical significance testing is reported;

(b) descriptive comparisons— variables for which it is reported that there is or is not a difference but no statistics are provided nor any indication of the results of statistical significance testing.

Number of variables statistically compared prior to intervention [SH30]: Number of variables descriptively compared prior to intervention [SH31]:

General Results of Equivalence Comparisons. [SH29] Select ONE (if both, use statistical).

[Note: For the ratings below, an "important" difference means a difference on most of the variables, or on a major variable, or large differences; major variables are those likely to be related to delinquency, e.g., history of delinquency or other antisocial behavior (chargeable offenses), delinquency risk or prediction, sex, age, ethnicity, SES, family circumstances, temperament.]

Note also that this item is best answered after you make your group equivalence effect sizes (described below) so that you can incorporate the magnitude of the effect sizes into your decision about their importance.

1 ____ no comparisons made

Results of statistical comparison(s):

- 2 ____ no apparent differences
- 3 ____ differences exist, but judged unimportant by coder
- 4 _____ differences exist, judged of uncertain importance by coder

5 ____ differences exist, and judged important by coder

Results of descriptive comparison(s) [if no statistical comparisons made]:

- 6 _____ negligible differences, judged unimportant by coder
- 7 ____ some differences judged of uncertain importance by coder
- 8 ____ some differences, judged important by coder

STATISTICAL COMPARISON WORKSHEET

For each variable identified below on which the treatment and control group were compared prior to treatment (other than pretests on outcome variables) OR on which you can tell equivalence (e.g., if matched on age, etc.) AND for which sufficient data exists, determine the direction of difference and if possible, calculate an effect size. NOTE: you only have to make one effect size for each comparison type (e.g., if you have two measures of age, like average age in years and average grade, you need only make one group equivalence effect size.)

In the case of all male samples, there is no need to make a group equivalence effect size for sex, although you would use this information is judging group similarity and within group heterogeneity below.

Do not include here any comparisons on <u>pretest variables</u>, that is, measures of an outcome (dependent) variable taken prior to treatment (e.g., prior number of arrests in six-month period when number of arrests in six months subsequent to treatment is used as an outcome measure). In such cases the pretreatment ES is coded later as pretest information, not here as group equivalence information. Prior delinquency is a pretest for a delinquency outcome measure if it is in the same form as the posttest (e.g. both court records or both self report but not one of each), measures the same thing, and covers the <u>same time interval</u> (e.g., whether arrested in six-month period). If the prior delinquency IS a pretest, DO NOT code it here. One rule is that it is a pretest if you could compare this with the posttest and get something meaningful.

- (a) A variable is only a pretest if it is operationalized exactly like the posttest in all regards except time of measurement. Note especially that for delinquency measures the time period covered must be identical for a pre and post measure to qualify; total prior arrests before treatment is not a pretest for arrests over the six months after treatment.
- (b) See codebook for instructions on calculating effect sizes. Be sure the sign of the ES is correct- positive ES favors treatment group, negative ES favors control group.
- (c) If there is more than one eligible variable in any of these categories, report on the one that has the most complete information or, in the case of prior delinquency history and typology, the one most relevant to overall delinquency risk.
- (d) The variables considered here are the same ones that are eligible for coding in the section on breakouts and should be coded there if available.

Type of Comparison [SC4]

1 _____ Sex

- 2 ____ Age
- 3 ____ Ethnicity
- 4 _____ Prior Delinquency History
- 5 ____ Delinquency Typology or Risk Level (e.g., type of offender, propensity to commit crime, etc.)

If you have two measures of prior history (like severity and type of offense) use severity as prior history and type as typology if you have no other typology information. If you have all three either throw out type or aggregate it with severity, by averaging the ES values.

Direction Favors [SC5]

(Direction of the raw difference on the statistics or description provided):

1 _____ favors treatment group (Tx has fewer males, is younger, has fewer minorities, less

- deling history, or less delinguency risk)
- 2 _____ favors control group (see above)
- 3 _____ favors neither (exactly the same, reported as no difference, matched)
- 4 ____ ?? cannot tell

Groups matched on this variable? [SC6] Yes or No

|___| treatment group sample size for ES calculation [SC1]

|___| control group sample size for ES calculation [SC2]

|___|.__|.__| effect size (two decimals with an algebraic sign in front: plus if favors treatment, minus if favors control) [SC21]

Once you've coded the group equivalence effect sizes, return to the Header file and complete the group equivalence coding.

Similarity rating [SH52]:

Using all the available information, including method of assignment to groups (whether random, matched, etc.), rate the overall similarity of the treatment group and the comparison group, prior to treatment, on factors likely to have to do with delinquency and responsiveness to treatment (ignore differences on any irrelevant factors).

[Note: Greatest equivalence from "clean randomization" with prior blocking on relevant characteristics and no subsequent degradation; least equivalence with some differential selection of one "type" of individual vs. another on some variable likely to be relevant to delinquency, e.g., police referrals for treatment compared with "normal" high school sample.]

[Guidelines: The bottom 3 points are for good randomizations and matchings, e.g., 1=clean random, 2=nice matched. The top three points are for selection with no matching or randomization. Within this bracket, the question is whether the selection bias is pertinent. Were subjects selected explicitly or implicitly on a variable that makes a big difference in delinquency? The middle three points are for sloppy matching designs, degradations, bad wait list designs, and the like. If the data indicate equivalence but the assignment procedure was not random give it a 4 or thereabouts since not all possible variables were measured for equivalence between groups.]

						Tolan et al.
	Campbell	Report on M	lentoring t	o Prevent Adole	escent A	Antisocial Behavior
						8/18/07
						page 76
Very similar,						Very different
equivalent						not equivalent
- 1	2	3	4	5	6	7

Confidence rating [SH53]:

Very Low 1	Low 2	Moderate 3	High 4	Very High 5
(Guess)	(Informed	(Weak	(Strong	(Explicitly
	Guess)	Inference)	Inference)	Stated)

____ NA for cannot tell

SUBJECTS SCREEN

CHARACTERISTICS OF SUBJECTS IN TREATMENT GROUP

[Note: LE=law enforcement; JJ=juvenile justice;]

Note: the offense that results in the juvenile entering treatment "counts" as an offense for purposes of this question and the following questions about the juveniles' prior histories.

Predominant level of reoffense risk of treated subjects [SH81] at onset of treatment (check best one):

- 01 _____ nondelinquents, normal (no evidence of LE or JJ contact or illegal behavior; no identified symptoms or risk factors; regular kids)
- 02 ____ nondelinquents, symptomatic (no evidence of LE or JJ contact or illegal behavior, but risk factors such as poverty, family problems, school behavior problems, Glueck scale scores, teacher referrals, etc.)
- 03 ____ predelinquents, minor police contact (no formal probation or court contact or minor self-reported delinquency minor drug infractions, traffic and status offenses, counseled and released, etc.)
- 04 _____ delinquents (formal probation and/or court adjudication but noncustodial or significant self-reported delinquency, e.g., burglary, property crimes, auto theft; any juvenile who went to court
- 05 ____ institutionalized, non JJ setting (e.g., mental health in-patient; not just detained pending hearing)
- 06 ____ institutionalized, JJ setting (e.g., in group home, camp, reform/training school, etc. under court order)

These first six constitute our risk scale; the remaining items are for mixed groups in which no single "type" predominates.

- 07 _____ mixed, mostly low end of range (nondelinquent & predelinquent)
- 08 ____ mixed, mostly moderate to high end of range (predelinquent & delinquent/sometimes institutionalized) [Note: This is appropriate if there are offenses for all of the kids.]
- 09 ____ mixed, full range (nondelinquent through delinquent/institutionalized)

10 ____ cannot tell

Confidence in judgment of level of delinquency (or crime) risk [SH82]:

Very Low	Low	Moderate	High	Very High
1	2	3	4	5
(Guess)	(Informed	(Weak	(Strong	(Explicitly
	Guess)	Inference)	Inference)	Stated)
11				

____ NA for cannot tell

Number of treated subjects w/ officially recorded priors [SH83]:

Approximately how many of the treatment juveniles have prior offense records (check best one):

- 1 ____ none
- 2 ____ some (<50%)
- 3 ____ most (= or >50%)
- 4 ____ all (>95%)
- 5 _____ some, but cannot estimate proportion
- 6 ____ cannot tell

Predominant type of prior offense reported for treatment subjects [SH84] (sheek best one):

(check best one):

- 1 ____ no priors
- 2 ____ mixed or undifferentiated offenses (you know there are offenses but you do not know what types or the percentage of subjects with each)
- 3 ____ person crimes (assault, sexual)
- 4 ____ property crimes (burglary, theft, vandalism)
- 5 ____ drug/alcohol (possession, sale, public intoxication)
- 6 ____ status offenses (runaway, truancy, incorrigible)
- 7 ____ other specific:
- 8 ____ cannot tell

Number of treated subjects w/ aggressive histories [SH85]: Does the history of the treated juveniles include any suggestion of aggression, violence, assaultive behavior against persons, etc. whether officially recorded or not (check best one):

- 1 ____ no
- 2 ____ yes, some juveniles (<50%)
- 3 ____ yes, most juveniles (= or >50%)
- 4 ____ yes, all juveniles (>95%)
- 5 _____ some, but cannot estimate proportion
- 6 ____ cannot tell

Sex of treated subjects [SH86] or best guess (check best one):

- 1 ____ no males (>95% female)
- 2 ____ some males (<50%)
- 3 ____ mostly males (= or >50%)
- 4 ____ all males (>95%)
- 5 ____ some males, but cannot estimate proportion
- 6 ____ cannot tell

Approx. mean age of treated subjects at time of treatment [SH87](one decimal; 99.9 if cannot tell) [Note: Code best information available even if must estimate, e.g., from grade levels]

How reported? [SH88]How reported/determined (check one used): [Note: Listed in order of preference; if have choice, take higher form in list]

- 1 ____ median
- 2 ____ mean
- 3 ____ mode
- 4 ____ midpoint of range
- 5 _____ inference from school grade or other such information
- 6 ____ not applicable

Predominant ethnicity of treatment subjects: [SH89] more than 60% of juveniles (check best one or best guess):

- 1 ____ Anglo
- 2 ____ Black
- 3 ____ Hispanic
- 4 ____ other minority
- 5 ____ mixed (several, but none more than 60%)
- 6 ____ mixed, but cannot estimate proportions
- 7 ____ cannot tell

Using above information, how heterogeneous is the treatment group? [SH90]

Overall heterogeneity rating: Based on all the evidence available, how diverse or heterogeneous is the treatment group with regard to delinquency history, demographics, personal characteristics, and conditions relevant to delinquency, etc.? [Note: The issue is one of within group heterogeneity. A highly selective group would rate 1 or 2 and a program that takes all comers would rate a 6 or 7.]

Very	1	2	3	4	5	6	7	Very
Homogeneous								Heterogeneous
(Juveniles quite								(Juveniles quite
similar to each o	other)						diffe	erent from each other)

____ cannot tell

Confidence in homogeneity rating: [SH91]

Very Low	Low	Moderate	High	Very High
1 (Guess)	2 (Informed	3 (Weak	4 (Strong	5 (Explicitly
(duess)	Guess)	Inference)	Inference)	Stated)

____ NA for cannot tell

CONTROL SCREEN

WHAT'S DONE TO CONTROL GROUP [SH54]

What the control group receives (select best one): [Note: The difference between 'receives nothing' and 'treatment as usual' hinges on whether or not the two groups have an institutional framework or experience in common, e.g., probation supervision, institutionalization, school.]

01	receives nothing; no evidence of any treatment or attention; may still be
	in school or on probation etc., but that is incidental to the treatment
	strategy or client population as defined
02	wait list, delayed treatment control, etc.; contact limited to application,
	screening, pretest, posttest, etc.
03	minimal contact; instructions, intake interview, etc. ; but not wait listed
04	parole—treatment as usual
05	school—treatment as usual (if treatment delivered in a school setting)
06	probation—treatment as usual(if treatment delivered in a juvenile justice
	setting)
07	institutionalization—treatment as usual
08	
09	1 0
	version of treatment
10	
	defined element presumed to be the crucial ingredient
11	alternate treatment; control is not really a "control," but another
	treatment (other than "usual" treatment) being compared with the focal
	treatment [Such comparisons are not eligible for coding unless the
	alternate treatment is designed as a contrast to a focal treatment, e.g., a
	very dilute dose or a "straw man" not expected to perform well.]

12 cannot tell

Overall confidence of judgment on what control group receives: [SH55]

VeryLow	Low	Moderate	High	Very High
1	2	3	4	5
(Guess)	(Informed	(Weak	(Strong	(Explicitly
	Guess)	Inference)	Inference)	Stated)

____ NA for cannot tell

Text box for notes about control group

Describe the character of the control group briefly with particular attention to any experiences they have in common with the treatment group (e.g., "also on probation") and what part of their experience is distinctly different from that of the treatment group (e.g., "in regular institution rather than cottages and doesn't participate in the guided group program").

TREATMENT SCREEN

WHAT'S DONE TO TREATMENT GROUP

Source of clients for treatment [SH56] (check best one): [Note: The issue here is who took the initiative in identifying or choosing subjects for the treatment, e.g., were they identified by teachers or by researchers using the teachers' records?]

- 1 ____ sought treatment voluntarily ("self-referral," "walk-in")
- 2 _____ referred/identified by parents, friends
- 3 ____ referred/identified by non CJ community agency (schools, teachers, mental health, etc.)
- 4 ____ referred/identified by CJ agency, but "voluntary" (e.g., via police, probation, court, etc.)
- 5 ____ referred/identified by CJ agency, but participation mandated (e.g., by court, terms of probation, institution). [Assume it is mandatory if it is a CJ agency unless there is specific information that it is voluntary. Don't override a specific statement that it's voluntary even if you presume, there is some coercion.]
- 6 ____ referred/identified by multiple sources, none predominates
- 7 _____ solicited or arranged by researcher
- 8 _____ other ____
- 9 ____ cannot tell

Type of treatment: Link to Service Codes Screen

Overall confidence in judgment about type of treatment: [SH59]

12345(Guess)(Informed (Weak (Strong (Explicitly Guess)) Inference) Inference)Stated)	Very I	Low Low	Moderate	High	Very High
	1	2	3	4	5
Guess) Inference) Inference) Stated)	(Gue	ss) (Informed	(Weak	(Strong	(Explicitly
		Guess)	Inference)	Inference)	Stated)

___ NA for cannot tell

Who administers treatment [SH61](check best one):

- 1 ____ criminal justice or juvenile justice personnel (e.g., police, probation officer, judge, etc.)
- 2 _____ school personnel (e.g., teachers, principals)
- 3 ____ mental health personnel (public agency)
- 4 ____ mental health personnel (private agency, counselors, etc.)
- 5 ____ non mental health professionals, counselors, consultants, etc., e.g., vocational counselors
- 6 ____ laypersons, e.g., volunteers, college students, ex-delinquents
- 7 ____ researcher/research team
- 8 ____ other: _
- 10 ____ mixed, multiple personnel (contact with more than one treatment delivery person & none is clearly focal). Do not use this option when different subjects are seeing different types of personnel. In those cases, select a focal personnel type.
- 9 ____ cannot tell

Format of treatment sessions [SH62](check best one; if mixed, check predominant category):

(Note: The primary emphasis of this question is on who was present with the juvenile during treatment, emphasis on number of providers present is secondary.

- 1 ____ juvenile alone (self-administered treatment, e.g., bibliotherapy) [This refers to a treatment in which nobody else is present. If it is restitution performed in a group it does not belong here but if a juvenile is sent out to do something (like get a job) it goes here.]
- 2 _____ juvenile and provider, one on one
- 3 _____ juvenile group, one or more providers
- 4 _____ juvenile with family/parents, one or more providers
- 5 ____ parents only, juvenile not present
- 6 ____ teachers, probation officers etc. only; juvenile not present
- 7 ____ mixed; no single format predominates
- 8 ____ other: _
- 9 ____ cannot tell

Nature of treatment site: [SH63] site on which treatment generally delivered (check best one in each set): [Note: Customary treatment location irrespective of who administers treatment. If restitution is the treatment, the site will be mixed, none predominates.]

- 1 ____ Public facility (i.e., owned and operated by city, county, state, federal government body), JUSTICE-ORIENTED, e.g., probation dept, police station, reform school
- 2 ____ Public facility (i.e., owned and operated by city, county, state, federal government body), NOT JUSTICE-ORIENTED, e.g., school, dept. mental health
- 3 ____ Private facility, e.g., YMCA, private counseling agency, university (even if state university)
- 4 ____ mixed, none predominates
- 5 ____ other: ____
- 6 ____ cannot tell

Custodial/residential facility? [SH64] e.g., camp, reformatory, Psychiatric hospital, halfway house, foster home, etc.

- 1 yes
- 2 no
- 3 ____ mixed, neither predominates
- 4 ____ cannot tell

Formal setting? [SH65] (e.g., office, classroom, institution, laboratory, etc.)

- 1 ____ yes
- 2 _____ no, informal, e.g., outdoors, streets, juvenile's home, etc.
- 3 ____ mixed, neither predominates
- 4 ____ other: _
- 5 ____ cannot tell

SERVICE CODES SCREEN

Treatment description [SH100txt]

Relationship of Juveniles in Treatment to the Juvenile Justice System [SH100]

The purpose of this item is to capture the status of the juvenile at the time treatment was actually received. Juvenile justice supervision means that they are <u>officially</u> supervised while on probation, in a residential/custodial facility, or on parole/aftercare and can be sanctioned by the JJ authorities if they fail to comply with the terms of that supervision. A juvenile is not under the authority of the JJ system if they are not being monitored on an on-going basis by JJ authorities. Non-JJ supervision can include juveniles that were routed to services via the JJ system (diversion), but are participating in the services without <u>official</u> JJ supervision.

Yes, juveniles under JJ supervision (under the authority of the JJ system)when they received the treatment

On probation (under probation supervision but not in custodial institution nor aftercare/parole after a term in a custodial institution).

01 _____on probation, in community (or no indication that not). Describe:

02 ____on probation but in a residential or partially residential setting, e.g., day treatment, probation camp. Describe:

In a juvenile justice custodial institution, e.g., training/reform school, borstal, detention center, juvenile correctional institution.

03 _____ "regular" juvenile correctional institution (or no indication that not). Describe:

04 _____alternative or special form of custodial institution, e.g., cottage format, psychiatric correctional ward. Describe:

On JJ supervised parole of aftercare after a term in a custodial institution (after incarceration).

05 _____nonresidential JJ parole or post-custodial aftercare. Describe:

06 ____partial residential JJ parole or post-custodial aftercare, e.g., day treatment program. Describe:

07 _____fully residential JJ parole or post-custodial aftercare, e.g., group home, halfway house. Describe:

Any other form of JJ supervision or under JJ authority but cannot tell which of above is applicable.

08 _____other JJ supervision. Describe:

No, juveniles not under JJ supervision when treatment received (through some route such as diversion by law enforcement or juvenile justice personnel, and are not under JJ supervision while in treatment.)

Note: If juveniles initially involved with police or juvenile justice system but then diverted away from official JJ processing and released or sent to a community program, note this in the write-in space for description for the option to which it applies. Such a situation may involve the threat of JJ processing if treatment is not completed but the juvenile will not actually be under JJ supervision at the time of treatment following the diversion.

09 _____in the community with no apparent constraints or residential program arrangement. Describe:

10 _____in a non-JJ partially residential setting, e.g., non JJ day treatment program, alternative school. Describe:

11 _____in a non-JJ fully residential setting, e.g., group home, foster care. Describe:

12 _____other non JJ situation. Describe:

All other or cannot tell which of the above apply.

13____ Cannot tell. Describe:

Treatment Components

Identify all the treatment components, elements, activities, experiences, etc. reported as part of the intervention. Note that to qualify, a component should be something the treatment group receives that the control group does *not* receive. Use the following rating scale for each reported component. At least one component must be rated for every intervention but as many components can be rated as needed to describe every distinct element reported.

Some items are listed multiple times and are indicated with a similar superscript. Although an item may be listed under several categories, it should only be rated one time for each intervention. Items that are in bold type are considered "brand name" interventions. These should only be chosen if mentioned specifically by name within the study report(s). If the treatment description sounds like it has all or most of the components of a particular "brand name" intervention, but it is not specifically called by that name, place it in the "similar to" category.

It is important to assign a code to **all** treatment components mentioned for each intervention using the numerical scheme below. Initially you should assume that each such component will receive a rating of "1," like "1" was a checkmark to check off every item present. *However*, if there is any indication in the study report(s) that one or more components are of lesser scope or importance than others, then those secondary items should be coded "2." A component might be identified as secondary in this sense because:

- (a) it is clearly a subcomponent of something else (e.g., role-playing as one of several parts of a attitude change session) or there is a broad program type to be coded "1" (e.g., interpersonal skills building) and the component is only one aspect of that (e.g., anger management exercises);
- (b) it is provided to only a subset of juveniles or only occasionally in contrast to other components provided to all juveniles or on all occasions (e.g., a service that some juveniles are referred to only if they need it while others are provided to all)
- (c) some other distinction is made that shows that the component is not of equal importance, stature, or scope as others that are coded "1."

If there is no basis for distinguishing any components as having less importance, scope, stature, etc. than any other, code all as "1." If you have some reason to doubt that all the components are at the same level, but a clear determination cannot be made about which should be coded "1" and which "2," then code all the uncertain components as a "9."

- page 84
- 1 treatment component with no indication that it is a subcomponent, of less scope, provided to fewer juveniles, etc. than any other component
- 2 a treatment component that is a subcomponent, of less scope, provided to fewer juveniles, etc. than some other component
 - one of a set of components that may be at different levels ("1" vs "2" above) but it is uncertain which is which (i.e. cannot clearly and comfortably determine if a component is a "1" or "2")

	JJ or CJ-type Treatment Elements
[tc1]	probation, regular (compared to no probation supervision)
[tc3]	parole/aftercare, regular (compared to no parole/aftercare supervision)
[tc5]	institutionalization, regular (jail, detention center, prison, etc. compared to no
	institutionalization)
[tc7]	early release from institution, probation/, or parole (shortened sentence)
[tc8]	furloughs from custody (e.g., family visits, field trips without JJ staff members)
[tc123]	work release program (e.g., work in the community while still incarcerated)
[tc124]	work program (work in the institution while still incarcerated)
[tc9]	intensive supervision or monitoring, reduced caseload, smaller units, more
	frequent drug screens
[tc10]	community monitoring (e.g., sex offender registry, electronic bracelet)
[tc11]	drug court (e.g., more lenient sentencing to substance abuse treatment in closed facility)
[tc12]	prison visit, not overnight (e.g., scared straight, etc.)
[tc13]	short term "shock" incarceration (juvenile stays overnight at least 1 night)
[tc14]	deterrence threat (e.g., straight talk with police officers, "lecture and release")
[tc137]	Teen Court, type of alt. sentencing & peer review/sentencing format
[tc15]	military style "boot camp" (relatively short term)
[tc16]	restitution, fines or payment/service to victim or victim's family
[tc17]	restitution, community service (e.g., landscaping, hospital, nursing homes, etc.)
	restitution, contact with victim (e.g., apology letters, apology in person)
[tc18]	diversion specifically stated as a descriptor of the program
[tc2]	alternative to probation (would be on probation but something else instead)
[tc4]	alternative to institutionalization (would be institutionalized but something else instead)
[tc6]	alternative to parole/aftercare (would be on parole/aftercare but something else instead)
	receives treatment/service program instead of JJ supervision
	receives probation instead of greater supervision, e.g., institutionalization
[tc136]	receives informal probation instead of greater supervision, e.g., regular probation,
	institutionalization
[tc19]	other
	Residential Components
[tc20]	psychiatric facility
L 041	

[tc21] teaching family home

[tc21s] similar to teaching family home

- [tc139] emergency shelter/shelter house
- [tc22] group home; foster parents
- [tc23] wilderness camp, short term- two weeks or less in camp (e.g. Outward Bound)
- [tc118] wilderness camp, not short term– more than two weeks
- [tc15] boot camp
- [tc25] other camp
- [tc26] residential drug treatment
- [tc27] boarding school / residential training school, (cottage model, small scale/disaggregated)
- [tc28] **guided group interaction**, in a residential setting (e.g., offenders determine rules & punishment)
- [tc28s] similar to guided group interaction

Tolan et al. Campbell Report on Mentoring to Prevent Adolescent Antisocial Behavior 8/18/07

page 85

- [tc111] **positive peer culture**, in a residential setting (e.g., members are responsible for themselves as well as others and serve as catalysts for helping others and advancing the group)
- [tc111s] similar to positive peer culture
- [tc29] therapeutic community
- [tc29s] similar to therapeutic community
- [tc30] **milieu therapy**
- [tc30s] similar to milieu therapy
- [tc31] other

Educational Components

- [tc135] school-based: program provided in regular school setting
- [tc32] special classes or educational field trips
- [tc33] continuation/additional school, (not employment related)
- [tc34] tutoring, or current level of education (not employment related) by whom?
- [tc35] remedial education, (not employment related)
- [tc120] alternative school, as alternative for regular (e.g., public) school
- [tc160] educational testing
- [tc140] assigning homework
- [tc141] teaching juveniles study techniques
- [tc142] academic monitoring (e.g., monitoring homework, academic performance, attendance, etc.)
- [tc161] computer classes (academic-separate from vocational)
- [tc36] other

Counseling Components

- [tc37] individual counseling, therapy, psychotherapy, guidance; by whom?
- [tc38] group counseling, therapy, psychotherapy; by whom?
- [tc127] group counseling, led by a facilitator but not necessarily "talk therapy" (e.g., facilitated discussions)
- [tc112] guided group interaction, (nonresidential)
- [tc112s] similar to guided group interaction(nonresidential)
- [tc113] positive peer culture (nonresidential)
- [tc113s] similar to positive peer culture (nonresidential)
- [tc114] multi-systemic therapy
- [tc114s] similar to multi-systemic therapy
- [tc143] client-centered therapy
- [tc40] family counseling, family systems, functional family therapy, etc. (w/whole family or juv and parent)
- [tc144] multi-family groups, (e.g., "family group" participates in counseling as a whole along with other families
- [tc41] parent counseling without juvenile, individual
- [tc42] parent counseling without juvenile, parent groups
- [tc43] ³drug/alcohol counseling (see also Drug and Alcohol Components)
- [tc44] casework: support/services provided by caseworker (not case manager) interceding with others, helping juvenile, etc. ("all-purpose")
- [tc145] in home counseling, counseling takes place in the home of the juvenile or family
- [tc45] mediation (counselor mediates/arbitrates between parties in conflict or victim and offender)
- [tc46] ⁴recreational therapy, (see also Recreational Components)
- [tc47] **reality therapy**
- [tc146] sex offender counseling
- [tc48] crisis counseling, response (e.g., come out to house to intervene)
- [tc119] non-specific counseling (not otherwise identified)
- [tc49] other

Recreational Components

- [tc46] recreational therapy
- [tc121] recreation (non-specific)
- [tc51] fitness programs (e.g., weights, sports--not for competition, increased exercise)
- [tc52] sports, athletics, or athletic events
- [tc53] parties, games, recreational outings, field trips (other than educational)
- [tc147] adventure-based activities, ropes course, canoeing, etc.
- [tc54] arts & crafts, drama, music, dance activities, games, etc. (groups and individually)
- [tc55] other

Interpersonal/Personal Skill Components
[tc56] interpersonal skills building (e.g., communication skills, role playing, assertion training)
[tc57] resisting group pressure, responding to persuasion
[tc58] peer/group interaction (meetings, discussions, activities)
[tc59] mentor provided for juvenile (peer, volunteer, layperson, "big brother")
[tc60] juvenile served as mentor as part of tx
[tc61] moral education, training; religious or spiritual program
[tc62] interpersonal problem solving, conflict resolution, decision making
[tc148] personal/self development training (e.g., self esteem building, focusing on indiv.
strengths, self-awareness, leadership, goal setting, etc.)
[tc63] anger management (other than cognitive behavioral); stress management, (see also cog
anger mgmt)
[tc64] other
Cognitive Skills / Cog Restructuring Components
[tc115] cognitive/behavioral intervention (overall focus on altering irrational thinking and
behavior)
[tc115s] similar to cognitive/behavioral intervention
[tc65] cognitive restructuring (monitoring automatic thoughts, correcting distortions/thinking errors, etc.)
[tc66] cognitive anger management (hassle logs, identify triggers, use self-statements and anger
reducers, etc.)
[tc67] moral reasoning; empathy & victim impact (moral dilemmas; perspective taking;
empathy for victim)
[tc68] attitude change, accepting authority & rules, new attitude towards law, court, police,
peers, etc. [tc69] relapse prevention plan; interventions for lapses; high-risk situation planning
[tc70] other, describe
Behavioral Components
[tc71] behavioral contracting, contingency management; behavior modification; (e.g., rewards; shaping of specific behaviors; reinforcement for desired behaviors)
[tc72] behavior modification (e.g., rewards, shaping, reinforcement of behaviors, etc.)
[tc73] punishment, discipline (e.g., segregation, privileges taken away, denial of family visits)
[tc74] token economy – tokens earned, redeemable for privileges, goods, etc.
[tc75] learning by modeling
[tc76] desensitization, exposure+response prevention, flooding
[tc77] relaxation training (e.g., deep breathing, counting backward, imaging of peaceful scenes)
[tc78] meditation (mindfulness therapy, living in the moment, yoga, transcendental meditation)
[tc149] role playing (non-specific or a general activity, not a technique used with another component)
[tc79] anger reducing techniques (e.g., push-ups, time-outs, walking around) –(see also
cognitive anger mgmt)
[tc80] other
Employment Components
[tc81] remedial education. employment related: any functional education (literacy. GED.

[tc81] remedial education, employment related; any functional education (literacy, GED, arithmetic)

- [tc82] tutoring (one on one), teaching machine, help to achieve academic success (employment related)
- [tc116] continuing education (employment related) such as special or advanced classes
- [tc83] employment; supervised group work program
- [tc128] employment; job placement for individual juveniles
- [tc84] career counseling, (career exploration, job readiness, job searching skills, interview skills)
- [tc85] job training -- learning new job content, trade, specific skills (e.g., welding, construction, computer)
- [tc150] vocational field trip (separate from educational or recreational field trip)
- [tc151] non-paid work service (e.g., community service not in conjunction with restitution, etc.)
- [tc162] computer classes (vocational—separate from academic)
- [tc186] other

Life Skills/Needs Components

- [tc88] managing daily life problems (problem solving, social/moral reasoning, balancing responsibilities)
- [tc87] personal management (attendance, housing issues, time/money management skills)
- [tc89] challenge programs, short term (e.g. survival training, outward bound)
- [tc90] parenting / family skills for parent of target juvenile; (parent effectiveness training alone or with juvenile)
- [tc152] provides necessities (e.g., clothes, transportation, food, etc.)
- [tc91] health-related prevention (pregnancy, STD)
- [tc153] health education (e.g., personal hygiene, nutrition, etc.)
- [tc154] legal education (juveniles learn about the judicial system and judicial processes)
- [tc92] other

System-Oriented Components

- [tc93] advocacy on behalf of youth (must be clearly identified as all or part of the treatment program)
- [tc94] consultation, assistance to schools/agencies responsible for juveniles' welfare
- [tc95] special training for service providers, (school staff, counselors, probation officers)
- [tc96] facilitative assistance for service providers, other than training (group discussions, information sharing)
- [tc97] parents of juvenile offender receive skill building intervention other than parenting skills (w/o juvenile)
- [tc155] regular contact with parents (parental involvement)
- [tc98] outreach workers, **streetworkers** (service personnel working with gangs, schools, etc.)
- [tc99] other

Drug and Alcohol Components

[tc100] drug, alcohol education

- [tc43] ³drug, alcohol counseling/therapy, (AA or NA)
- [tc156] drug testing (conducted either on a regular or random basis)
- [tc102] other, (see also Behavioral Components)

Pharmacological, Medical, Biological Components

- [tc103] psychiatric intervention (e.g., access to psychiatrist for evaluations & prescriptions)
- [tc157] medical/emergency service
- [tc104] change in behaviors, diet, medication, sleep, etc., describe:
- [tc105] physical examination and necessary treatment (medicine)
- [tc106] other

Multimodal Components

- [tc107] service brokerage: evaluation/assessment of service need, referral to treatment; provided by an agency
- [tc158] psychological assessment (separate from assessment for service brokerage)
- [tc159] individualized treatment plans provided for juveniles
- [tc108] multimodal service program tailored to juveniles receiving multiple tx components

[tc109] case management (case manager identifies needs, oversees services by multiple agencies, etc.

[tc110] other

All Other

[tc117 & tc129-tc134] any other treatment component, element, technique, etc. identified in study report(s) and not coded above. Describe with at least moderate detail if possible:

IMPLEMENTATION SCREEN

TREATMENT IMPLEMENTATION/STRENGTH/INTEGRITY

[Note: For this item and the next three use "facts" if available, otherwise "format". Make an informed guess about the amount and frequency of contact whenever possible. Even if the guess is inaccurate, it will help give an order of magnitude estimate for the analyses' Assume that a counseling session and a school period are probably each an hour long.]

Approximate duration of treatment in WEEKS [SH68] from first treatment event to last treatment event. Include treatment received by treatment subjects up to the time of posttest measurement. Divide days by 7 and round; multiply months by 4.3 and round. Code 999 if cannot tell. Estimate for this item if necessary and if you can come up with a reasonable order of magnitude number. If no other information is provided in the study, you can assume that probation lasts 6 months and crisis counseling lasts 2 weeks.

Determined by [SH69] (select one):

- 1 _____ facts (data about how long clients in treatment, e.g., average client attended 7.3 weeks)
- 2 _____ format (standard package or plan without information on actual participation, e.g., a ten-week program)
- 3 ____ other estimate (e.g., coder's best guess)

Frequency of treatment event/contact [SH70] (check best one) [Note: This refers only to the element of treatment that is different from what the control group receives. Estimate for this item if necessary and if you can come up with a reasonable order of magnitude number.]

- 1 ____ continuous (e.g., milieu therapy, residential program, pharmaceutical therapy, parent effectiveness training)
- 2 ____ daily contact (not 24 hours of contact per day but some treatment during each day, perhaps excluding weekends)
- 3 ____ 2-4 times a week
- 4 ____ 1-2 times a week
- 5 ____ less than weekly
- 6 ____ cannot tell

Determined by [SH71](select one): (for continuous treatments assume format unless have specific information about discrepancies from the prescribed format)

- 1 ____ facts (data)
- 2 _____ format (standard package/plan) [code continuous treatments here]
- 3 _____ other estimate (e.g., coder's best guess)

Approximate mean HOURS of contact per WEEK [SH72] (888 if institutional): actual contact time between juvenile and provider or treatment activity per week per juvenile if reported or calculable (Round to one decimal place. Code 888 for institutional residential, or around the clock program; code 999 if not available) [Note: Estimate for this item if necessary and if you can come up with a reasonable order of magnitude number.]

Determined by [SH73](select one):

- 1 ____ facts (data)
- 2 ____ format (standard package/plan) [code continuous treatments here]
- 3 _____ other estimate (e.g., coder's best guess)

Approximate mean HOURS of TOTAL contact [SH74] over full duration of tx: contact between juvenile and provider or treatment activity over full duration of treatment per juvenile if reported or calculable (Round to whole number. Code 8888 for institutional, residential, or around the clock program; code 9999 if not available) [Note: Estimate for this item if necessary and if you can come up with a reasonable order of magnitude number. No decimals here, whole numbers only.]

Determined by [SH75](select one):

- 1 ____ facts (data)
- 2 ____ format (standard package/plan)
- 3 _____ other estimate (e.g., coder's best guess)

Overall confidence in estimates of treatment contact: [SH76]

0101011001						
	Very Low	Low	Moderate	High	Very High	
	1	2	3	4	5	
	(Guess)	(Informed	(Weak	(Strong	(Explicitly	
		Guess)	Inference)	Inference)	Stated)	
	11					

____ NA for cannot tell

Evidence of uncontrolled variation in implementation?

[SH77]

Based on evidence or author acknowledgment, was there any uncontrolled variation or degradation in implementation or delivery of treatment, e.g., high dropouts, erratic attendance, treatment not delivered as intended, wide differences between settings or individual providers, etc. (check best one): [Note: This question has to do with variation in treatment delivery not research contact. E.g., there is no "dropout" if all juveniles complete treatment even if some fail to complete the outcome measures; degradation does not mean attrition per se. Implementation and delivery of treatment to the treatment group partly overlaps the research methodology attrition issue but also includes other aspects involving the treatment itself. Assume that there is no problem if one is not specified and the format seems reasonably structured.]

- 1

 yes (describe: ______)

 2

 possible (describe: ______)
- 3 ____ no, apparently implemented as intended

4 ____ cannot tell

Taking all evidence into consideration, rate the intensity of the treatment along the two dimensions below:

Rate amount of meaningful contact [SH78] between subject and treatment (frequency, duration). Amount of meaningful contact between juvenile and treatment (frequency, duration): [Note: Use the number of hours of contact to determine whether the treatment falls into the bottom, middle, or high end of the scale and then adjust the rating according to the meaningfulness of the contact. Try to reflect any slippage between format of treatment and actual amount of contact. Fifteen hours of basketball would rate lower than fifteen hours of counseling because there is less contact with the change agent. A total institution experienced for a long time would rate a "7", a two week wilderness program or a 10 week, once a week crisis intervention program would rate about a "4", high slippage and low participation would yield a rating of "I" or "2". A 2 hour per day program would be about a 6 which would be moved down if there is lots of slack time. Fifteen minutes per week would be about a 1; an hour per week or less would be a 2 or 3.

Trivial 1 2 3 4 5 6 7 Substantial

___ cannot tell

Rate intensity of typical tx event [SH79] (involving, emotional, etc.)

Intensity of typical treatment event; how involving, emotional, memorable, etc. per contact irrespective of amount of contact: [Note: Intensity relates to the likelihood that this treatment will cause a psychological change or emotional reaction in the juvenile whether therapeutic or not. Scared straight or a wilderness program would rate a "6" or "7", standard counseling would rate somewhere between "3" and "5", and a boy's club after-school basketball program or informal probation would rate somewhere between "1" and "3".]

Weak 1 2 3 4 5 6 7 Strong

___ cannot tell

Very Low	Low	Moderate	High	Very High
1	2	3	4	5
(Guess)	(Informed	(Weak	(Strong	(Explicitly
	Guess)	Inference)	Inference)	Stated)
NA for cannot tell				

Overall confidence in treatment ratings: [SH80]

Dependent Variable Coding Sheet (DV)

For the aggregate experimental comparison coded on this sheet, identify the dependent (outcome) variables on which treatment vs. control group comparison could be made

(whether actually made or not) distinguishing delinquency vs. nondelinquency measures. If it is hard to decide whether a measure reflects delinquency or not, err on the side of calling it a nondelinquency measure so that the delinquency measures used in the analyses will be fairly unambiguous. Each dependent variable represents a contrast between two groups often reported as a test of significance.

Exclude variables that reflect only the degree of implementation of the intervention. Exclude variables that do not apply to the entire aggregate comparison, e.g., measures that subdivide categories of another measure such as single vs. multiple offenses only for those that recidivate. Also exclude variables that do not represent the status (behavior, attitudes, etc.) of the juveniles in the treatment and control groups but rather the status of others, e.g., teachers, parents, juveniles outside the experiment. Note that it is okay for teachers, parents, etc. to be the primary treatment recipients (e.g., parent effectiveness training) but dependent variables are nonetheless only coded for the subsequent status of the juveniles involved (e.g., children of those parents). Note also that it is okay for a dependent variable to represent the observations, opinions, etc. of someone other than the juvenile so long as it is something about the juvenile on which they are reporting (e.g., parent opinion about whether the juvenile has improved).

If the same variable is used repeatedly for follow-up, etc. count it only once. Otherwise, list every dependent variable that can be identified as having been used in the study irrespective of how much information is available on it. Write in a brief label for each below:

DELINQUENT BEHAVIOR OUTCOME MEASURES (LIST ALL):

[Definition: Delinquency outcome measures are those that index the degree of criminal or delinquent behavior (constituting at least one chargeable offense). Direct reports of criminal/ delinquent behavior are always included here whether self-report from the delinquent or records from police, probation, courts, etc. Also included here are other reports of delinquent behavior such as some school or teacher reports, e.g., having to do with disciplinary actions related to (chargeable offenses). The key factor in the delinquency vs. nondelinquency decision are (a) the measure has to do with behavior; non-behavioral constructs, e.g., attitudes, personality trait measures, etc., should be classified as nondelinquency; (b) the activity involved is officially defined delinquency, or related, or else is antisocial behavior in the sense of causing clear harm to persons, property, or self.]

Verbal tags:

On Codesheet DM, code each of the above variables for which some treatment group vs. control group comparison can be made, even if only a statement of nonsignificance, no difference, or direction of effects. Code only those DVs for which there is a statement of the direction of the effect even if that statement is that there was no significant difference. Place a checkmark on the list above beside each variable selected for coding. [Note: There will be four types of dependent measures: those that were measured but not mentioned (lost), those that were mentioned with no statement of results, those that were mentioned with a statement of significance or direction, and those that provide enough information to calculate an effect size. All but the first category should be listed here; all in the third and fourth categories should be coded.]

For status offenses (those that are only offenses because the perpetrators are minors, e.g., runaway, truancy, curfew, incorrigible) it is a delinquent behavior if it is presented as an offense in a law enforcement framework (e.g., police or court records), but is a nondelinquent behavior if it is presented in a non-law enforcement framework (e.g., school records). Fighting or other clearly antisocial behaviors (chargeable offenses) (extorting money, beating up fellow students, etc.) are delinquent regardless of the framework in which they are presented. Indicate the appropriate numbers below:

Number of delinquency variables selected for coding

Number of delinquency variables omitted

Note: These two values should sum to the total number of variables on the above list. Do not skip this; it is important.]

NONDELINQUENCY OUTCOME MEASURES (LIST ALL):

[Definition: Nondelinguency outcome measures are all those that remain after any delinquency outcome measures are coded on the "delinquency behavior outcome measures codesheet" according to the definitions on that codesheet.]

Verbal tags:

On Codesheet NM, code each of the above variables for which some treatment group vs. control group comparison can be made, even if only a statement of nonsignificance, no difference, or direction of effects. Code only measures representing the behavior. attitudes, perceptions, etc. of juveniles, not measures of the behavior, etc. of others, e.g., teachers, parents, etc. even if they are the recipients of the treatment. Place a checkmark on the list above beside each variable selected for coding. Indicate the appropriate numbers below:

Number of nondelinquency variables selected for coding

Number of nondelinquency variables omitted

[Note: These two values should sum to the total number of variables on the above list.]

Delinquency Variables

Code a separate screen for each delinquency outcome measure for which the aggregate treatment and control groups can be compared on the first wave of post-treatment outcome. (Subsequent waves and breakouts for this aggregate comparison are coded on separate attachments to be appended to this sheet). Delinquency outcome measures are those that index the degree of criminal or (delinquent) behavior. Direct reports of criminal/delinguent behavior are always included here whether self-report from the delinquent or records from police, probation, courts, etc. Also included here are other reports of delinquent behavior such as some school or teacher resorts, e.g., having to do with disciplinary actions related to delinquent behavior. The key factor in the delinquency vs. nondelinquency decision are 1) the measure has to do with behavior; non-behavioral constructs, e.g. attitudes, personality trait measures, etc., should be classified as nondelinquency; 2) the activity involved is officially defined delinquency, or related, or else is antisocial behavior in the sense of causing clear harm to persons, property, or self.

Type of delinguency/recidivism represented [D1] by this measure (what's counted, irrespective of source of information and authors' label or description of the measure) (check best one):

- page 93
- 01 ____ antisocial behavior, not specifically restricted to criminally delinquent acts
- 02 _____ unofficial delinquent behavior, e.g., from self or observer's report
- 03 _____ school disciplinary actions relating to delinquent/antisocial behavior
- 04 _____ arrests or police contacts
- 05 ____ probation contact, violations, actions, etc.
- 06 ____ court contact, actions, petitions, convictions, appearances, etc., excluding institutionalization
- 07 _____ parole contact, violations, action, etc., excluding reinstitutionalization
- 08 ____ institutional disciplinary actions (relating to delinquent/antisocial activity)
- 09 _____ institutionalization or reinstitutionalization
- 10 ____ catchment area crime/arrest rates (Treatment for entire area)
- 11 ____ catchment area JJ indicators, e.g., probation, court, parole events
- 12 ____ other: ___
- 13 ____ cannot tell

Definitional boundaries for measure [D2] (check best one):

- 01 ____ all "offenses" included (except, perhaps, traffic offenses)
- Restricted by type
 - 02 _____ substance abuse only
 - 03 ____ property crime only
 - 04 ____ person crimes only
 - 05 _____ status offenses only
 - 06 _____ criminal offenses only, i.e., all but status offenses
 - 07 ____ other

Restricted by severity

- 08 ____ only major/felony
- 09 _____ only minor/misdemeanor
- 10 _____ other severity restriction
- 11 ____ other type of restriction: _____
- 12 ____ cannot tell

Elements reported in measure: [D3] Elements reported in this delinquency measure irrespective of type incident and reporting source (check best one):

- 01 _____ global dichotomy or polychotomy (e. g., offended or recidivated, yes/no)
- 02 _____ summed dichotomous (e.g., sum of yes/no on list of specific offenses)
- 03 _____ frequency or rate, (count of incident; incidents per 1000 persons)
- 04 _____ severity (seriousness rating or index)
- 05 _____ event timing (e.g., days without recidivism; time to first offense)
- 06 _____ proportion or amount of time in custody, under supervision, etc.
- 07 ____ rating of amount of delinquency, severity, change, etc. (e.g., therapist rating of extent delinquent behavior improved)
- 08 ____ more than one of above elements combined in composite measure
- 09 ____ other: ____
- 10 ____ cannot tell

Source of delinquency data [D4] (check best one):

Self report

- 01 ____ paper & pencil
- 02 ____ personal interview
- 03 ____ telephone interview

04	other:
05	cannot tell
Other reports	
06	family
07	peers
08	teacher(s)
09	therapist/service provider
10	other:
11	cannot tell
Records	
12	school
13	police
14	probation
15	court
16	custodial institution
17	regional crime statistics
18	other:
19	cannot tell
20 an	y other:
	nnot tell which of above categories

Properties of this measure demonstrated, reported, or cited (check all that apply): **Properties demonstrated, validity:** [DN1] **Properties demonstrated, reliability:** [DN2] **Reliability coefficient:** [DN2R]magnitude of coefficient, if given (-99 if missing)

Reliability coefficient: [DN2R]magnitude of coefficient, if given (-99 if missing) **Properties demonstrated, sensitivity:**

[DN3]sensitivity/responsiveness/discriminant ability [i.e., indication that measure capable of responding to treatment effect]

Properties demonstrated, none: [DN4] none of above

Treatment-test overlap: [DN5] Rate the extent to which the treatment content overlaps or resembles the content of this measure, e.g., as in "teaching the test." At one end of the continuum are measures that are virtual duplicates of the treatment, e.g., a behavioral treatment that reinforces a specific list of behaviors and an outcome measure that counts how often those same behaviors are performed. At the other end of the continuum are measures that have virtually no content similarity to the treatment, e.g., a treatment of insight-oriented counseling about family relations and an outcome measure of math grades in school. This is not a question about the extent to which the treatment caused the dependent variable. The question concerns the content of the treatment not the plausibility of the hypothesized causal relationship. The topic area of the treatment in relation to the topic area of the measure determines the general category. Use the 1-3 range for treatments and measures of generally different content and involving different activities; use 3-5 for those situations like general counseling and delinguency measures where discussion of delinquency may well have been part of the treatment content, giving topic overlap, but the activities of treatment (talking about delinquency) are different from those in the measure (committing delinquency). Use the 5-7 range for fairly clear overlap in both topic area and activity, e.g. substance abuse treatment involving role playing resistance to peer pressure and actual substance abuse incidents as an outcome measure. Within these ranges, adjust for the degree of overlap according to the specifies of the individual case.

Rate this measure for treatment-test content overlap:

Very Low	1	2	3	4	5	6	7	Very High
Overlap								Overlap

Social desirability bias: [DN6] Rate the extent to which this measure seems susceptible to a social desirability response bias, that is, the extent to which the respondents are (a) able to recognize what response "looks good," (b) may be motivated to "look good," and (a) are able to exaggerate the response in the direction of "looking good." Note that you are not to rate how much social desirability bias you think actually occurred, only how susceptible you think the measure might be. At one end of the continuum would be measures based on objective procedures administered by impartial others, e.g., random surprise urinalysis for drug testing. At the other end of the continuum would be the juvenile's own reports made to someone with authority over him (e.g., probation officer) on sensitive issues (e.g., drug use) in open-ended fashion without expectation of verification. This is a demand characteristics issue. his combines format or structure of the measure, demand characteristics of the situation in which the measure is taken, and the ego involvement of the provider of the measure. This is not a measure of the extent to which one's behavior is changeable but the changeability of the report of that behavior. Objective measures should rate in the 1-3 range with arrest records for violent crimes=1 and those for status offenses =2. Self-report or a rating by those who are ego involved in some way would be in the 6-7 range. In descending order of ego involvement are: the target juveniles, parents, therapists, teachers, non-blind researchers, CJ personnel. In descending order of response format sensitivity to bias are: self-report, rating, objective count, and independent cross-checking or review.

Rate this measure's potential for social desirability response bias:

Very Low 1	2	3	4	5	6	7	Very High
Potential							Potential

Confidence in above 2 ratings: [DN7]

Very Low	Low	Moderate	High	Very High
1	2	3	4	5
(Guess)	(Informed	(Weak	(Strong	(Explicitly
	Guess)	Inference)	Inference)	Stated)

NonDelinquency Variables

Code a separate screen for each nondelinquency outcome measure for which the aggregate treatment and comparison groups can be compared on the first wave of post-treatment outcome. (Subsequent waves and breakouts for this aggregate comparison are coded on separate attachments to be appended to this sheet). Nondelinquency outcome measures are all those that remain after any delinquency outcome measures are coded on the "delinquency behavior outcome measures codesheet" according to the definitions on that codesheet.

Type of construct represented: [N1] Construct represented by this measure (check best one): [Note: Some categories, like "attitudes" occur in various sets below. Approach this item by first identifying the most appropriate molar category, e.g., psychological adjustment, interpersonal, etc., then finding the best item within that category for the particular measure at issue.]

Psychological adjustment

- 01 ____ attitudes re delinquency, personal conduct, police, etc.
- 02 ____ self-esteem, self concept
- 03 ____ other personality trait
- 04 ____ behavioral problems checklist, etc.
- 05 ____ knowledge re drugs, ethics, moral dilemmas, law, etc.
- 06 ____ mood, anxiety, depression, emotionality, etc.
- 07 other:

Interpersonal adjustment

- attitudes re interpersonal issues, family, peers, etc. 08
- 09 ____ family functioning, communication, household chores, etc.
- 10 ____ peer relations, etc.
- social skills 11 ____
- 12 other:

Community adjustment

- 13 ____ attitudes re community, citizenship, etc.
- 14 ____ perceptions by merchants, community officials etc.

15 other:

School adjustment

- 16 ____ attitudes re school, teachers, etc.
- 17 ____ noncriminal/non-delinquent disciplinary
- 18 ____ attendance; tardiness
- 19 ____ dropping out; graduating
- 20 other:

Academic improvement

- 21 ____ achievement (content mastery in topic area)
- 22 ____ grades
- 23 ____ cognitive, general (e.g. IQ)
- other: 24

Vocational adjustment

attitudes toward work, employment, careers, etc. 25 ____

26 ____ Job attendance. tardiness

- 27 employment status (gets/keeps job) _____
- 28 employment learning (job content, skills)
- 29 ____ vocational learning (job finding, interview, skills, simulations)
- 30 other:

Adjustment to treatment

- attitudes re treatment, therapist, program, etc. 31 ____
- 32 attendance, participation in treatment
- 33 ____ treatment progress, e.g., rating
- 34 ____ status at termination of treatment
- 35 ____ post-treatment prognosis
- other: 36

Institutional adjustment

37 ____ attitudes re institution, staff, etc.

38	program behavior, general
39	rule compliance (non criminal)
40	getting along with staff, peers
41	post release prognosis
42	other:
43	global adjustment/improvement; individualized criteria (e.g., global
	rating)
44	all other:

Confidence in construct: [N2] Confidence in identification of construct represented by measure:

Very Low	Low	Moderate	High	Very High
1	2	3	4	5
(Guess)	(Informed	(Weak	(Strong	(Explicitly
	Guess)	Inference)	Inference)	Stated)

Type of measure [N3] (check best one):

- 1 ____ psychometric/,standardized, multi-item (e.g., achievement, attitude, personality, MMPI)
- 2 ____ criterion referenced or goal setting; mastery; behavioral objectives--test, form, or questionnaire
- 3 ____ behavioral observation; behavioral report; behavioral record or charts
- 4 _____ survey type items, questionnaire, self report form
- 5 _____ judgment ratings; judgment coding from observation by other(s)
- 6 _____ archival report (e.g., school, agency records)
- 7 ____ projective test (e.g., TAT, Rorschach)
- 8 ____ other: ____
- 9 ____ cannot tell

Origin of measure [N4](check best one):

- 1 ____ "off the shelf" named measure or scale
- 2 ____ taken intact from other research, not in general use
- 3 ____ adapted or modified from other source
- 4 ____ pre-existing records or archives
- 5 ____ new instrument apparently developed for this evaluation
- 6 ____ other: __
- 7 ____ cannot tell

Source of information: [N5] Primary source of information for measure (check best one): [Note: Issue here is who is forming the content recorded in the measure. E.g., if a person fills cut a form or responds to an interview, that person is the information source. If an observer rates or judges another person, however, it is the observer not the person observed, who is the source.]

- 1 _____ juveniles themselves (e.g., self report, survey)
- 2 _____ front line service provider; therapist; caseworker
- 3 ____ program manager, administrator, agency staff, etc. (not front line)
- 4 ____ researchers acting directly as observers, raters, etc.
- 5 _____ other observers or participants (e.g., client families, employers)
- 6 ____ records, archives

7	other:
8	cannot tell

Properties of this measure demonstrated, reported, or cited (check all that apply):

Properties demonstrated, validity: [DN1]
Properties demonstrated, reliability: [DN2]
Reliability coefficient: [DN2R]magnitude of coefficient, if given (-99 if missing)
Properties demonstrated, sensitivity: [DN3]
sensitivity/responsiveness/discriminant ability [i.e., indication that measure capable of responding to treatment effect]
Properties demonstrated, none: [DN4] none of the above.

Treatment-test overlap: [DN5] Rate the extent to which the treatment content overlaps or resembles the content of this measure, e.g., as in "teaching the test." At one end of the continuum are measures that are virtual duplicates of the treatment, e.g., a behavioral treatment that reinforces a specific list of behaviors and an outcome measure that counts how often those same behaviors are performed. At the other end of the continuum are measures that have virtually no content similarity to the treatment, e.g., a treatment of insight-oriented counseling about family relations and an outcome measure of math grades in school. This is not a question about the extent to which the treatment caused the dependent variable. The question concerns the content of the treatment not the plausibility of the hypothesized causal relationship. The topic area of the treatment in relation to the topic area of the measure determines the general category. Use the 1-3 range for treatments and measures of generally different content and involving different activities; use 3-5 for those situations like general counseling and delinguency measures where discussion of delinquency may well have been part of the treatment content, giving topic overlap, but the activities of treatment (talking about delinquency) are different from those in the measure (committing delinquency). Use the 5-7 range for fairly clear overlap in both topic area and activity, e.g. substance abuse treatment involving role playing resistance to peer pressure and actual substance abuse incidents as an outcome measure. Within these ranges, adjust for the degree of overlap according to the specifies

of the individual case.

Rate this measure for treatment-test content overlap:[DN5]

Very Low	1	2	3	4	5	6	7	Very High
Overlap								Overlap

Social desirability bias: [DN6] Rate the extent to which this measure seems susceptible to a social desirability response bias, that is, the extent to which the respondents are (a) able to recognize what response "looks good," (b) may be motivated to "look good," and (a) are able to exaggerate the response in the direction of "looking good." Note that you are not to rate how much social desirability bias you think actually occurred, only how susceptible you think the measure might be. At one end of the continuum would be measures based on objective procedures administered by impartial others, e.g., random surprise urinalysis for drug testing. At the other end of the continuum would be the juvenile's own reports made to someone with authority over him (e.g., probation officer) on sensitive issues (e.g., drug use) in open-ended fashion

without expectation of verification. This is a demand characteristics issue. his combines format or structure of the measure, demand characteristics of the situation in which the measure is taken, and the ego involvement of the provider of the measure. This is not a measure of the extent to which one's behavior is changeable but the changeability of the report of that behavior. Objective measures should rate in the 1-3 range with arrest records for violent crimes=1 and those for status offenses =2. Self-report or a rating by those who are ego involved in some way would be in the 6-7 range. In descending order of ego involvement are: the target juveniles, parents, therapists, teachers, non-blind researchers, CJ personnel. In descending order of response format sensitivity to bias are: self-report, rating, objective count, and independent cross-checking or review.

Rate this measure's potential for social desirability response bias:

Very Low 1	2	3	4	5	6	7	Very High
Potential							Potential

Confidence in above 2 ratings: [DN7]

Very Low	Low	Moderate	High	Very High
1	2	3	4	5
(Guess)	(Informed	(Weak	(Strong	(Explicitly
	Guess)	Inference)	Inference)	Stated)

Effect Size Calculation (ES)

Weeks Delinquency Counted [ES20] (leave blank if nondelinquency variable)

|___|___| Approximate (or exact) time period covered by delinquency measure, i.e., period over which counted delinquency occurs, e.g., whether arrested during last six months. (Code number of weeks, rounded to nearest whole number; divide days by 7 and round; multiply months by 4.3 and round; code 999 if cannot tell or NA, but try to make an estimate if possible. Code 888 if total prior history covered).

Weeks Post-Treatment Measured [Time1]

|___|___| Approximate (or exact) weeks after end of treatment when measure taken, i.e., what was the interval from the end of the treatment to the time when this outcome measure was taken. (Code whole number, no decimals; divide days by 7 and round to whole number; multiply months by 4.3 and round; code 999 if cannot tell, but try to make an estimate if possible). [NOTE: If measure was taken more or less immediately at the end of treatment, code this as one week.]

Effect Size Statistics

[Note: Complete as much of this item as possible even if it requires some calculation or manipulation of data presented in the report. Use separate treatment vs. control group statistics if available, otherwise statistics for pooled groups if they are available. If neither available, enter missing data codes.]

Original N

Number of subjects originally assigned/selected for the treatment and control groups before any attrition, dropouts, refusals to participate, etc. (missing=9999). [Note: The issue here is attrition between assignment/selection for treatment and measurement. If attrition data after pretest and after group assignment conflict, code the latter. The three common ways to get information on the original group size are from assignment to treatment groups, the actual pretest data for measures (if there are differences in n between the various pretests, use the largest one) and demographics at pretest. The largest number claimed for each group by any of these sources should be considered the n at assignment.]

 treatment group [ES36]
 control group [ES37]
 total/difference [ES38]
 effect size total N if treatment or control N's not known [ES3 by hand]

Effect Size N: Number of subjects whose data is actually represented in the statistics for the outcome on which the effect size calculation is based (missing=9999).

 treatment group [ES1]
 control group [ES2]
 total/difference [ES3]

Effect size total N if treatment and control group Ns not known [ES3]

Mean on measure (missing=999.99)

treatment group [ES9] control group [ES10] total/difference [ES11]

Variance on measure (missing=999.99)

- treatment group [ES12] _____
 - control group [ES13] total/difference [ES14]

SD (standard deviation) [ES25] [ES26]

SE (standard error) [ES27] [ES28]

Proportion successful [ES29] [ES30]

N successful [ES31] [ES32]

Enter here the raw values for "N Successful" if they are provided. Do not calculate "N successful" from the effect size N and the proportion. Only enter N successful if it is given explicitly.

t-value [ES33] **F-value (df=1)** [ES34] Chi-square (df=1) [ES35]

Enter values as appropriate and available. Note: if you have, or can determine, the proportion or frequency who "failed" or "succeeded" be sure to enter that information.

Effect size (by FileMaker or by hand)

 $|_|_|.|_|$ ES (two decimals with an algebraic sign in front, plus if favors treatment (i.e., more "success" for treatment group than control), minus if favors control, +9.99 if NA.

Pre-test, Post-test, or Follow-up [ES24]

Identify the type of effect size in terms of the time of measurement of the data on which the treatment vs. control comparison represented in the effect size is made. [NOTE: Code the available information for any dependent variable for which the direction of the difference can be determined (whether favors treatment, control, or neither) even if a numerical effect size value cannot be determined.]

- "Pretest" refers to measures of status before treatment or at the beginning of treatment on the same variable used as an outcome measure. E.g., delinquency index for an interval prior to treatment is the "pretest" for the delinquency index for the same length interval subsequent to treatment.
- "Posttest" refers to measures of status on first wave of measurement after the treatment is completed.
- "Follow-up" refers to measures of status at any wave of measurement after the posttest, i.e., for there to be a follow-up, there must be at least two waves of measurement after treatment is completed; the first would be the posttest, the second (and any others thereafter) would be a followup.

Type of means **[ES15]** [Note: If ES based on proportion or N successful, code as proportion mean.]

- 1 ____ arithmetic mean of scores
- 2 <u>median of scores</u>
- 3 ____ proportion or rate
- 4 ____ other: _
- 5 cannot tell

Type of variances [ES16]

[Note: If ES based on proportion or N successful, code as proportion variance.]

- 1 _____ standard deviation
- 2 ____ variance
- 3 ____ standard error
- 4 ____ proportion
- 5 _____ other: ____
- 6 ____ cannot tell

Direction of Difference [ES17]

Numerically comparing treatment group scores to control group scores on this measure, the raw treatment vs. control group difference favors (i.e., shows more "success" for) which group (check best one). [Note: Report this information if available even if the numerical values on the variables are not reported.]

- 1 ____ treatment
- 2 ____ control
- 3 _____ neither (exactly equal)
- 4 ____ cannot tell or statistically insignificant report only

Type of Statistical Test for T-C difference [ES18]

- 1 ____ no test done
- 2 ____ kind of test not reported

Tolan et al. Campbell Report on Mentoring to Prevent Adolescent Antisocial Behavior 8/18/07

- page 102
- 3 ____ t, F, Z, or r (parametric, no partialling or variance adjustment)
- 4 ____ Chi-square test
- 5 _____ other nonparametric test, e.g., Mann-Whitney U
- 6 ____ test adjusts for covariate, not pretest (e.g., ANCOVA, covariate blocking)
- 7 ____ test adjusts for PRETEST (e.g., ANCOVA with pretest covariate, repeated measures design, t-test using gain scores)
- 8 other
- 9 ____ missing

Statistical Significance Difference [ES19]

[Note: report what the author claims at whatever alpha level, etc. used; if only p-values provided with no statement of what is judged statistically significant, code anything with p<.05 as significant.]

- 1 _____ significant
- 2 ____ not significant
- 3 ____ not reported

Effect Size Confidence [ES22](Confidence in effect size value)

Lifett Dize	connucinee		filee in enece size	Le vulue)	
	Highly	Moderately	Some	Slight	No
	Estimated	Estimation	Estimation	Estimation	Estimation
	1	2	3	4	5

[Note: Confidence guidelines:

- 5 No Estimation--have descriptive data; can calculate ES directly.
- 4 Slight Estimation--significance testing statistics rather than descriptive statistics, but have complete stat conventional sort.
- 3 Some Estimation--have unconventional statistics and must convert to equivalent t-values or have conventional statistics but incomplete, e.g., exact p level only.
- 2 Moderate Estimation--have complex but relatively complete stats, e.g., multiple regression, LISREL, multifactor ANOVA etc. as basis for estimation.
- 1 Highly Estimated--have N and crude p value only, e.g., p<.10, and must reconstruct

Page Number Where ES found: _____

Report in which ES found: _____

				ıl. Codi	3	Study ID
id			1	1	$\frac{2}{2}$	Study ID
						Report Identification Title
3 aut	4	5	6	7	8	Author(s): (enter first six letters of first author)
9 jour	10	11	12	13	14	Journal (Enter abbreviation of journal title, e.g., JCCP) or ED #
yr				15	16	Year: C.17=Blank
pub					18	Publication Vehicle: Journal Dissertation Book Thesis Paper presentation Govn=t report Private evaluation
sou					19	Source: <i>PsychINFO</i> ERIC Medline Dissertation Abstracts Other Data Base (specify) Ancestry (specify Study ID#) Research Known to First Author
						C.20=Blank Mentoring Program Information and Study Design
orgid				21	22	Program ID Nature of Intervention Group
ntgrp					23	Mentoring alone Mentoring and other intervention (specify

Tolan et al. Campbell Report on Mentoring to Prevent Adolescent Antisocial Behavior 8/18/07

page 1	04
--------	----

		page 104	
		Nature of Comparison Group	
nintgrp	24	Did not receive an intervention	
		Received mentoring	
		Received intervention other than mentoring (specify)
		Setting Where Mentoring Activities Occurred	
setting	25	Community	
		School	
		Workplace	
		4. Institution/Agency/Organization (other than school))
		5. Other (specify Unspecified	_)
		Location of Program (City Size)	
prgloc	26		
P.8.00	20	Large Urban Small Urban	
		Suburban	
		Rural	
		Mixed	
		Program Type	
type	27	1. Instrumental (specify)
51		Psychosocial)
		Combination	
		Other (specify)
		Unspecified)
		Type of Instrumental Focus (if applicable)	
instype	28	Educational	
		Employment	
		Other (specify)
		Mentor Compensation	/
comp	29	Educational (course credit, class assignment, etc.)	
		Financial	
		Other (specify)
		None/Volunteer)
		Unspecified	
		Mentor/Mentee Match Criteria?	
mtcrit	30	0 = No	
		1 = Yes	
		2 = Unspecified	
		Mentor/Mentee Match Criteria (if applicable; 0=No, 1=Yes)	
		Gender	
mtgen	31	Race/Ethnicity	
mtrac	32	Interests	
mtint	33	Setting	
mtset	34	Other (specify)
mtoth	35)
		1	

		page 100
		Mentor Screening?
scrn	36	0 = No
		1 = Yes
		2 = Unspecified
		Mentor Screening Criteria (if applicable; 0=No, 1=Yes)
	- 27	Background checks (criminal records, references, etc.)
bkchk	37	In-person interview
int	38	-
int	50	Home visit
hmvst	39	Developing to start to stime
		Psychological testing
psytst	40	Other (specify)
		j
scroth	41	
		Mentor Training Prior to Match?
train	42	0 = No
		1 = Yes
		2 = Unspecified
		Amount of Training (if applicable; code in hours, considering 1 session=
amttrn	43 44	
amum	T C	2 hours if only this information is available; round to nearest whole #)
		Characteristics of Training (if applicable; 0=No, 1=Yes)
		Instructor-Led
instrn	45	Prepared Materials Used (e.g., video, workbook, etc.)
	46	reputed materials obed (e.g., mate, workbook, etc.)
mattrn	40	Individual
indtrn	47	
		Group
grptrn	48	Self-Study
		Self-Study
ssttrn	49	Unspecified
unstrn	50	
unstrn	50	
		Mentor Supervision?
super	51	0=No
		1=Yes
		2=Unspecified
		Frequency of Supervision (if applicable; code # hours per month,
frqsup	52 53	considering 1 meeting = 1 hour and rounding to whole#s)
		Type of Supervisory Contacts (if applicable)
typsup	54	
cypoup	54	In-Person
		Telephone
		Mail
		Mixed
		Unspecified
		Ongoing Mentor Training?
ongtrn	55	0=No
I		

Tolan et al. Campbell Report on Mentoring to Prevent Adolescent Antisocial Behavior 8/18/07 page **106**

			page 106
			1=Yes
			2=Unspecified
			Amount of Ongoing Training (if applicable; code # hours per month,
amtont	56	57	considering 1 session=1.5 hours if only this information is available;
			nearest whole#)
			Mentor/Mentee Contact Time Expectations/Guidelines?
mment		58	0=No
			1=Yes
			2=Unspecified
			Expected Frequency Mentor/Mentee Contact (# hours/week,
expent	59	60	considering each visit to be 2 hours if information is only provided
•			in this form and rounding to whole #s)
			Was actual frequency of mentor/mentee contact measured?
		61	0=No
			1=Yes
			Actual Average Frequency of Mentor/Mentee Contact (# hours/week
actent	62	63	considering each visit to be 1.5 hours if information is only provided in
			this form and rounding to whole #s)
			Mentor/Mentee Length of Relationship Expectations/Guidelines?
mmlng		64	0=No
C			1=Yes
			2=Unspecified
			Expected Length of Mentor/Mentee Relationship (# of months,
explng	65	66	considering 4 weeks=1 month if information only provided in this form
1 0			rounding to nearest whole month)
			Was actual length of mentor/mentee relationships measured?
		67	0=No
			1=Yes
			Actual Average Length of Mentor/Mentee Relationship (# of months,
acting	68	69	considering 4 weeks=1 month if information only provided in this form
			rounding to nearest whole month)
			END LINE#1/BEGIN LINE#2 (Repeat Study ID C.1-C.2;C.3=Blank)
			What was the average age of the mentors? (round to nearest whole#)
menage	4	5	(10000 to nearest wildle#)
	·		Developmental Level of Mentors
mendev		6	Adolescence (12-18 years of age)
		2	Early Adulthood (19-29 years of age)
			Middle Adulthood (30-54 years of age)
			Late Adulthood (55 and older)
			Mixed (adult only)
			Mixed (adolescent and adult)
			Mixed (adolescent and adult)

Tolan et al. Campbell Report on Mentoring to Prevent Adolescent Antisocial Behavior 8/18/07 page 107

ıge	1	U	1	
-----	---	---	---	--

		page 107
		Race/Ethnicity of Mentors (percentages, rounding to whole #s)
		White/Caucasian
menwh t	9 10	Black/African-American
menblk	11 12	Native American
mennta	13 14	Asian-American
menasi	15 16	Hispanic
menhis	17 18	Other
menotr	19 20	int(1)/ext(2)? all (1y/0n) n-mexc.? mon.? par? strucact.? mnsupgrp?
		Educational/Professional Level and Background of Mentors
edprlv	22	Less than High School Diploma
		High School Diploma or GED
		Some College
		Undergraduate Degree
		Graduate Degree
		Mixed
		Unspecified
		Background in Helping Profession/Role?
helbkg	23	Yes, Occupation/Education
		Yes, Parent/Caretaker
		No
		Mixed
		Unspecified
		Is there a control group?
ctrl?	24	0=No
		1=Yes
		Type of Control:
ctrltype	25	Pretest
		2. Random Assignment
		Static Group
		Is there a pretest?
pre?	26	0=No
		1=Yes
protupo	27	If there was a pretest, what type is it?
pretype	27	Identical to post test
		Functionally the same as post test If there was a pretest, to whom was it given?
pregrp	28	
LO.L	20	Given to intervention group only 2. Given to both intervention and control groups
		If there was a static group were there non-statistical procedures for
		creating equality?
statcov	29	0=No
		1=Yes

Tolan et al. Campbell Report on Mentoring to Prevent Adolescent Antisocial Behavior 8/18/07

0,	10/0/
page	108

					page 108
					If the procedure was matching, what variables were used to match (0=No,
					1=Yes)?
					Sex
sexcov				30	Race/Ethnicity
raccov				31	Age/Grade Level
agecov				32	School Attended
schcov				33	Family Structure
famsco v				34	Family Income Level/SES
famico v				35	Achievement Level
achcov				36	Emotional/Behavioral Adjustment Level
embcov				37	
					END LINE#2/BEGIN LINE#3 (Repeat Study ID C.1-C.2;C.3=Blank) Independent Sample and Deletion Codes
					Independent Sample Code
is	4	5	6	7	
					Deletion Code (0=Don=t Delete; 1=DeleteBmulticomponent program;
delcd				8	2=DeleteBcomparison within intervention group; 3=Deletesecondary
					subgrouping of sample)
					C.9=Blank
					Participant Characteristics
					# of Females
nfem	10	11	12	13	
					# of Males
nmal	14	15	16	17	
nboth	18	19	20	21	# of Both Males and Females (enter only if separate #s for Males and
noom	18	19	20	21	Females not available)
					Average Age (in years, at start of program, rounded to nearest whole #)
ythage			22	23	
					Developmental Level
ythdev				24	Early Childhood (5-8)
					Middle/Late Childhood (9-11)
					Early Adolescence (12-14)
					Early Adolescence (12-14) Middle/Late Adolescence (15-18)
					Early Adolescence (12-14) Middle/Late Adolescence (15-18) Mixed
					Early Adolescence (12-14) Middle/Late Adolescence (15-18)
					Early Adolescence (12-14) Middle/Late Adolescence (15-18) Mixed
ythses				25	Early Adolescence (12-14) Middle/Late Adolescence (15-18) Mixed Unspecified
ythses				25	Early Adolescence (12-14) Middle/Late Adolescence (15-18) Mixed Unspecified SES

Tolan et al. Campbell Report on Mentoring to Prevent Adolescent Antisocial Behavior 8/18/07 page **109**

High	
1 Minod	
1. Mixed	
Unspecified	
Race/Ethnicity (percentages, rounding to whole #s)	
White/Caucasian	
ythwht 26 27 Black/African-American	
ythblk 28 29 Native American	
ythnta 30 31 Asian-American	
ythasi 32 33 Hispanic	
ythhis 34 35 Other	
ythotr 36 37	
At-Risk Status	
^{risk} ³⁸ Environmental Factors (e.g., single-parent home)	
Individual Factors (e.g., academic difficulty)	
Both Environmental and Individual Factors	
Neither	
Unspecified ALSO SINGPAR(<=75%) [1Y/0N]:	
END LINE#3/BEGIN LINE#4 (Repeat Study ID C.1-C.2;C.3=Blank)	
Independent Sample ID	
Outcome Variable Information	
Criterion Measure	
crit 4 5 Self-Esteem/Self-Concept	
Perceived Self-Efficacy/Sense of Mastery	
Classroom Behavior	
Report Card Grades	
School Attendance	
Academic Achievement Test Scores	
Academic Self-Concept/Self-Esteem	
Attitudes Toward School	
School Drop-Out	
Intelligence/Cognitive Skills and Abilities	
Substance Use	
12. Substance Use Attitudes/Knowledge	
Problem/High-Risk Behavior (other than Substance Use)
Psychological/Emotional Distress)
Psychological/Emotional Well-Being	
Peer Relationships	
•	
Family Relationships	
Social/Cultural Activity	
Social Skills/Social Competence	
Coping Behavior	

Tolan et al. Campbell Report on Mentoring to Prevent Adolescent Antisocial Behavior 8/18/07 page 110

						page 110
						Community Service
						Other (specify)
						Data Source
sour					6	1. Youth
						Parent
						1. Teacher
						Mentor
						Administrative Records
						Other (specifiy
						····· (······)
						Time of Date Callection for Dest Test Deletive to End of Program
0.11						Time of Data Collection for Post-Test Relative to End of Program
foll					7	During mentor relationship
						Immediate post-test
						Follow-up
						ronow up
						If fallow we accomment what was longth a Cintering which from the set
						If follow-up assessment, what was length of interim period from the end
folllng			8	9	10	of the program? (specify in weeks, rounded to nearest whole #)
						C.11=Blank
						Statistical Outcomes
						Group 1 (Intervention)
						0 (protect)
intera	12	12	14		16	0 (pre-test)
intpre	12	15	14	15	10	
						SD
intsdpr		17	18	19	20	
-						
				·		0 (post-test)
intpst	21	22	23	24	25	
						SD
intsdpst		26	27	28	29	
						n
		20	31	32	33	n
nint		30	31	32	33	
						C.34=Blank
						Group 2 (Control)
						Stoup = (Control)
						0 (pre-test)
cntpre	35	36	37		39	· · · · · · · · · · · · · · · · · · ·
r ·		-		-		SD
				·		SD
cntsdpr		40	41	42	43	
						0 (post-test)
cntpst	44	45	46	47	48	
r - ·		-	-		-	SD
		<u> </u>		·		SD

Tolan et al. Campbell Report on Mentoring to Prevent Adolescent Antisocial Behavior 8/18/07

	-	40	50	- 51	52	page 111
cntsdps		49	50	51	52	n
ncnt	-	53	54	55	56	11
						C.57=Blank
						Trues of d
dtype					58	Type of d Post pro
					•••	Post - pre Post _{int} - post _{cnt}
						1 Ost _{int} - post _{ent}
						How was the d index derived?
dder					59	1Unadjusted means comparison
						2ANCOVA/MR w/pre-test only as covariate
						3ANCOVA/MR w/only control measure[s] other than pretest
						4ANCOVA/MR w/both pre-test and other measures as controls
						5Blocking Design
						Direction of Effect Size
ddir					60	Positive
						Negative
						Regative
						Significance of Finding ($p < .05$ two-tailed; 1=yes; 2=no; 3=not available)
dsig					61	
	_		·			
d		62	63	64	65	d index or

COMMENTS:

10.3 Tolan et al. Additional Codes for Mentoring Meta-analysis

- 1. Differentiate Risk into:
 - 1. Behavioral (aggression, delinquency level, etc.)
 - 2. Environmental-Individual Differences such as
 - Family, School Achievement
 - 3. Hi-Risk Setting such as Violent Community
- 2. Mentoring Activities Included (yes/no)
 - 1. Emotional Support
 - 2. Teaching/Information Provision
 - 3. Advocacy
 - 4. Modeling
 - 5. Acting as Identification Figure

3. Nature of Relationship/Basis of Mentoring

- 1. Survivor (had same issues)
- 2. Civic Duty- as part of job or otherwise volunteer
- to help those in need
- 3. Professional Development or Duty
- 4. Other
- 4. Implementation Quality
 - 1. Checked or not
 - 2. Fidelity or Application of Key Principles
 - Checked
 - 3. Retention of Participants in Program (percent)
 - 4. Retention of Participants in Study (percent)
 - 5. Evidence that Mentors Retained, yes/no, percent