

New Century High School Data Update

October 2007

More New Century High School students face economic, social, and academic challenges than their citywide counterparts.

Citywide Free Lunch: **51%** NCHS Free Lunch: **69%** Citywide % Black or Hispanic: **67.7%** NCHS % Black or Hispanic: **91%** NCHS serve a higher percentage of students below grade level than high schools citywide.

Citywide

verage

for ELA

67.7%

Citywide

Average

for MATH

65.9%

76.3%

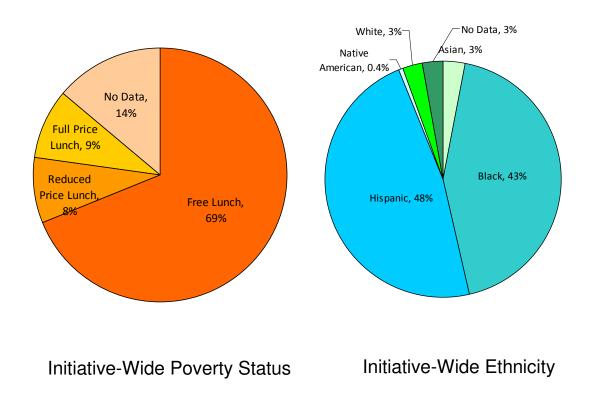
80

70

20 -

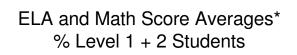
10 -

0



Demographic numbers for 30,861 active students

60 -50 -40 -30 -



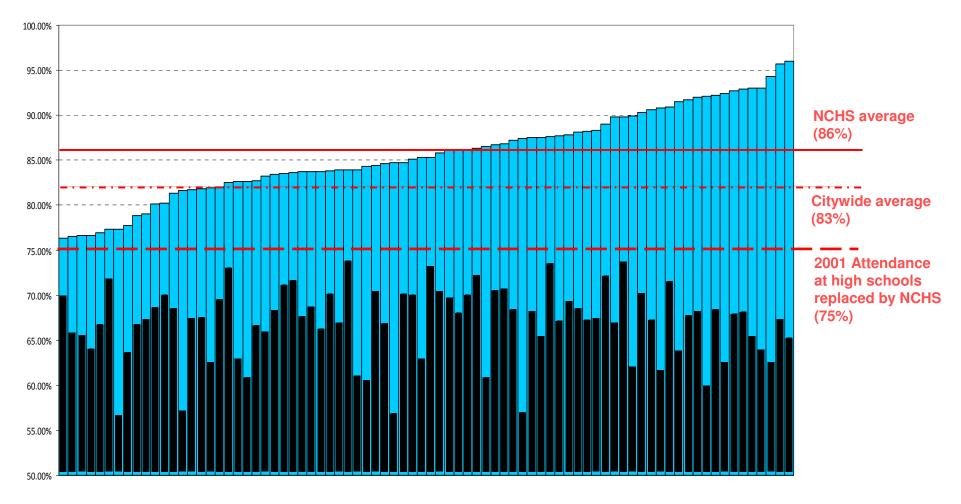
Math

*Based on April 2006 data

FLA

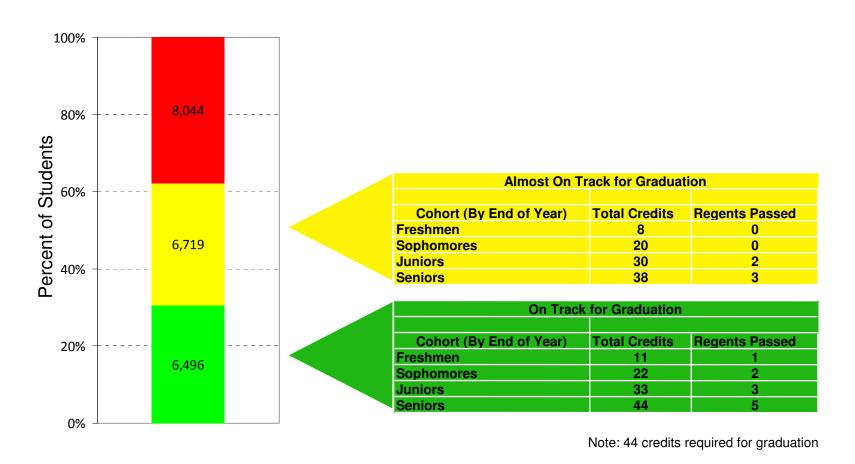
New Century High Schools attendance is higher than the citywide average.

- Attendance at NCHS: 86% Citywide average: 83%
- Reaching our target of 92% continues to be a challenge.



Average School Attendance at New Century High Schools in '06–'07, excluding transfer schools (n = 80)

62% of New Century High School students are on track or almost on track to graduate.



All students through cohort 2010 (n=21,259)

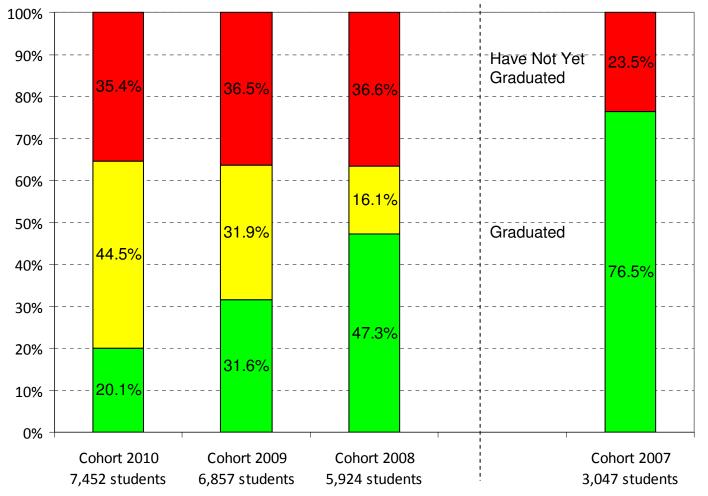
Excluding 3 transfer schools and 3 schools with data entry problems. Includes students who have dropped out.

On	Trac	k
	iiac	

Almost On Track

The needs of each cohort require differentiated strategies.

• NVPS will focus on helping students remain on track from the freshman year forward.



Students on Track by Cohort

Excludes transfer schools (3), schools with data problems (3), and students in a cohort of less than 20 students within their school. Graduation numbers are preliminary; 2007 numbers do not yet include August graduates.

On Track

Almost On Track



On Track (7)

Almost On Track (49)

Off Track (11)

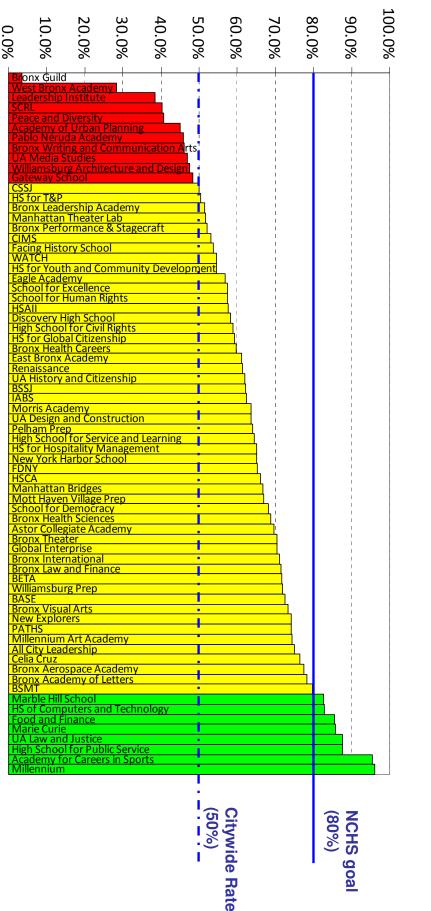
69 schools have a graduating class of Cohort 2008 students (2 excluded for data problems) Cohort size includes discharged students; these students are considered as off track Bars represent on track + almost on track students combined

0.0%	10.0%	20.0%	30.0%	40.0%	50.0%	60.0%	70.0%	80.0%	90.0%	100.0%	
WeiMachineMachineMachineMachineMachineMachineMachineMachineMachineMachineMachineMachineMachineMachineMachineMachineMachineMachineMachineMachineMachineMachineMachineMachineMachineMachineMachineMachineMachineMachineMachineMachineMachineMachineMachineMachineMachineMachineMachineMachineMachineMachineMachineMachineMachineMachineMachineMachineMachineMachineMachineMachineMachineMachineMachineMachineMachineMachineMachineMachineMachineMachineMachineMachineMachineMachineMachineMachineMachineMachineMachineMachineMachineMachineMachineMachineMachineMachineMachineMachineMachine </td <td>anx Cuild st Brony nhattan History Media S Sonx Perfc for T&P h School Wi St History H School S H S H School S H S H School S H S H School S H S H School S H S H School S H S H S H S H S H S H S H S H S H S H</td> <td>Acade Theate and Citiz tudies rmance for Civil rprise Auman R and Fina demy ng and Ci ligh Scho Academ ership A chool furban ter da Acad mag and Ci ligh Scho Academ ership A chool furban ter comparison for Civil and Con thool furban ter comparison for Serve p comparison for Serve for Serve f</td> <td>ny i Lab zenship & Stage Rights nce Commun cademy Planning emy cademy Planning emy cademy cademy cademy ince cas demy cas cas demy cas cas cademy cas cademy cademy</td> <td>and Des and Des and Learnin ty Devel ment</td> <td>Arts Arts i i i i i i i i i i i i i</td> <td></td> <td></td> <td></td> <td></td> <td></td> <td></td>	anx Cuild st Brony nhattan History Media S Sonx Perfc for T&P h School Wi St History H School S H S H School S H S H School S H S H School S H S H School S H S H School S H S H S H S H S H S H S H S H S H S H	Acade Theate and Citiz tudies rmance for Civil rprise Auman R and Fina demy ng and Ci ligh Scho Academ ership A chool furban ter da Acad mag and Ci ligh Scho Academ ership A chool furban ter comparison for Civil and Con thool furban ter comparison for Serve p comparison for Serve for Serve f	ny i Lab zenship & Stage Rights nce Commun cademy Planning emy cademy Planning emy cademy cademy cademy ince cas demy cas cas demy cas cas cademy cas cademy cademy	and Des and Des and Learnin ty Devel ment	Arts Arts i i i i i i i i i i i i i						
Mil	lennium					City			(80%		
					· · ·	Citywide Rate			(80%)	5	
						te					

higher than the citywide graduation rate at 84% of our schools. The percentage of our 2008 students on + almost on track is

Progress Toward Graduation, Cohort 2008

higher than the citywide graduation rate at 84% of our schools The percentage of our 2009 students on + almost on track is



Progress Toward Graduation, Cohort 2009

Off Track (11)

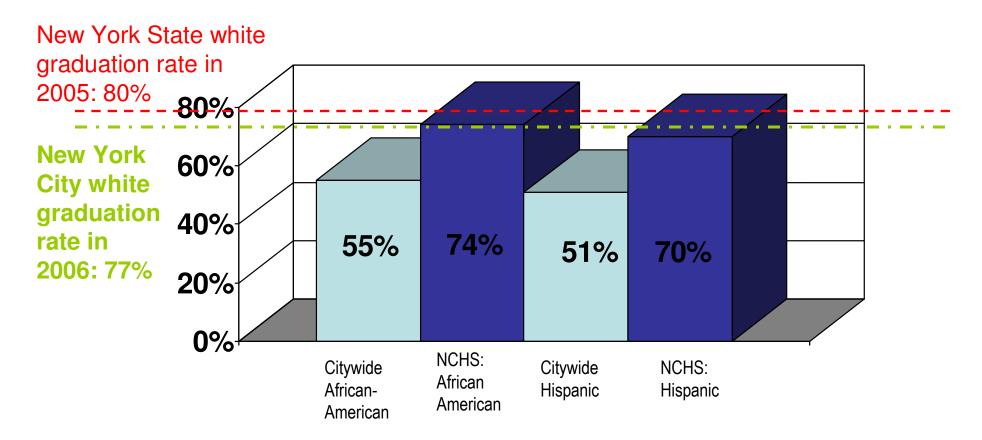
70 schools have a graduating class of Cohort 2009 students (2 excluded for data problems)

Cohort size includes discharged students; these students are considered as off track Bars represent on track + almost on track students combined

Almost On Track (51)

On Track (8

Overall, New Century High Schools are both improving student outcomes for all ethnic groups and closing the gap between white and minority students.

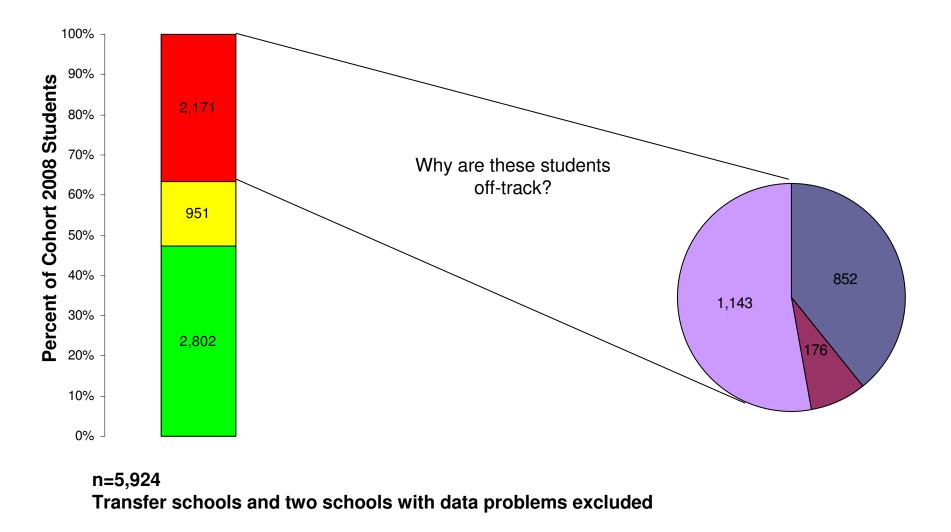


New York City graduation rate (2006)

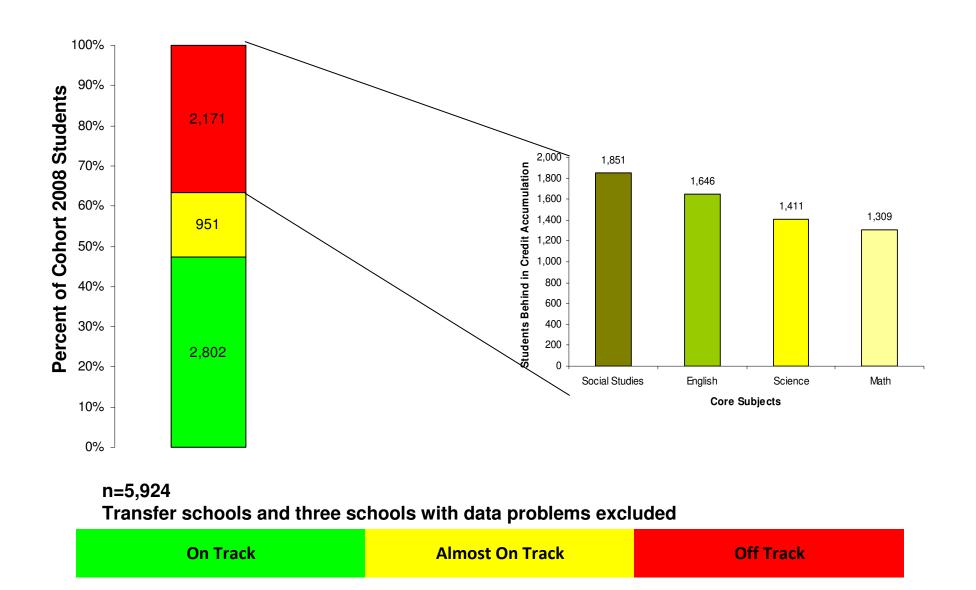
New Century High School graduation rate (2007)

To reach our goal of 80%, all of our almost on track students and 986 out of 2,171 off-track and discharged students will need to graduate.

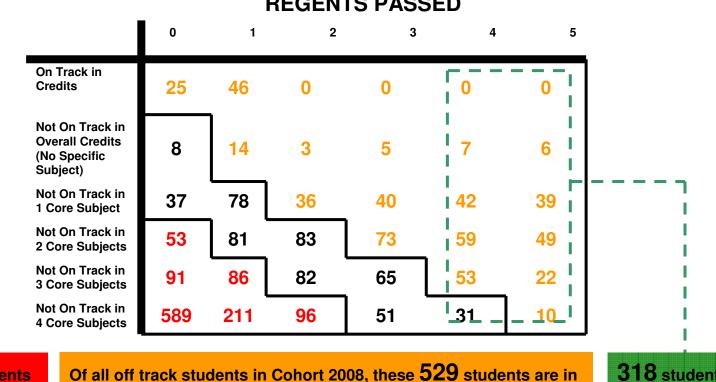
This will require intensive analysis of Regents and credit accumulation.



For the 2,171 off-track students, credit accumulation is a bigger barrier in English and Social Studies than in other core subjects.



The 2,171 off-track students in Cohort 2008 vary substantially in what they need to graduate.



REGENTS PASSED

These 1,126 students will be the most difficult to help graduate.

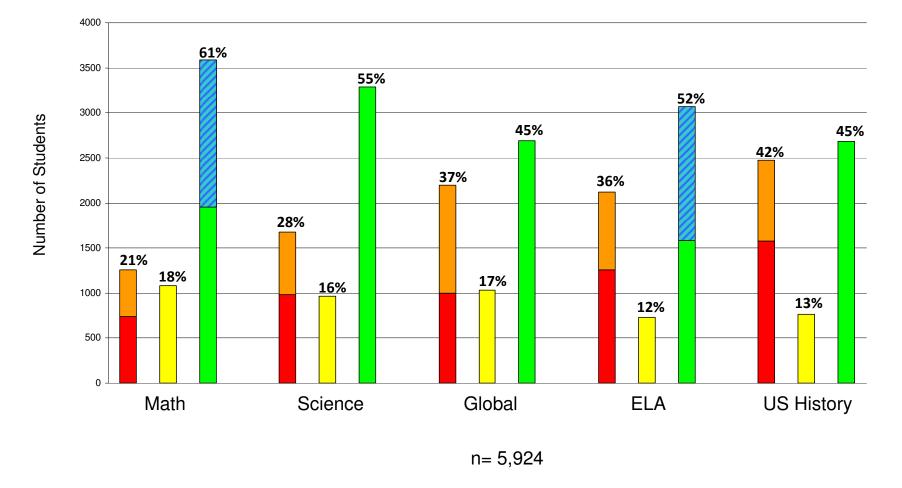
the best position to graduate with targeted interventions. The campuses with the highest concentrations of these students are: Stevenson (52) (5 schools) Jefferson (40) (4 schools) JFK (38) (4 schools)

- Walton (28) (3 schools)
- Wingate (28) (4 schools)

318 students. while behind in credits. have demonstrated their academic ability by passing at least 4 regents exams.

Students are meeting some but not all Regents requirements.

After three years of high school, over one third of students still need to pass the ELA, Global Studies, and US History Regents each



Note: ELA and Math scores at 75 or above are hatched in blue to indicate readiness for introductory courses at CUNY

55 - 64

65 - 100

0 - 54

Not Taken

The real challenge is moving students to pass Regents exams, especially ELA and Math, at college-ready levels.

New Century High Schools Class of 2007 students receiving 75 or above on the ELA and Math Regents exams.

