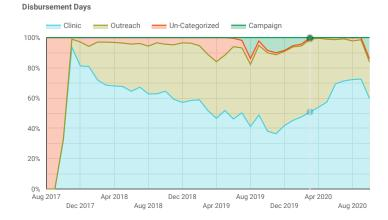
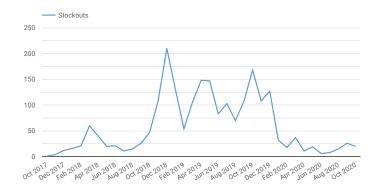
New Incentives Clinic Supply Outages

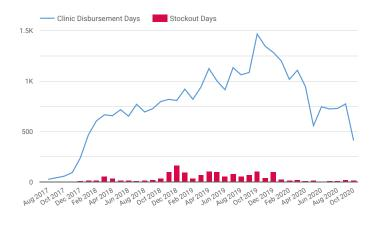
Jan 1, 2017 - Jun 3, 2020	Jun 3, 2020 🔹			Dec 1, 2017 - Feb 29, 2020 -			
Stockouts 2,084	Ranouts 532	Infants not Served		Stockouts 2,011 t 40,120.0%	Ranouts 491 t 2,034.8%	Infants not Served 11,429 t 2,357.8%	
Consecutive Stockouts 542	Consecutive Ranouts 71	Clinic Disbursement Days 26,896		Consecutive Stockouts 522 t 17,300.0%	Consecutive Ranouts 60 t 445.5%	Clinic Disbursement Days 23,930 10,728.1%	
Stockout Days 1,557	Ranout Days 373	Clinic Days 14,411	% Clinic Days 53.58%	Stockout Days 1,501 t 29,920.0%	Ranout Days 339 t 1,894.1%	Clinic Days 12,823 1 1,884.1%	% Clinic Days 53.59% 1 5.17%
% Stockout Days 5.79%	% Ranout Days 1.39%	Outreach Days 12,485	% Outreach Days 46.42%	% Stockout Days 6.27% t 4.01%	% Ranout Days 1.42% J6.28%	Outreach Days 11,107 1 9,643.0%	% Outreach Days 46.41% ↓ -5.17%

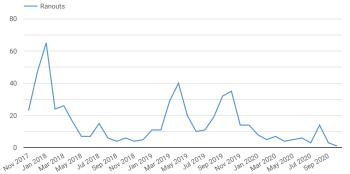
Aug 1, 2017 - Oct 16, 2020

Ŧ









Datasource updated on Sat Jul, 13 2019 1:04 am UTC+1