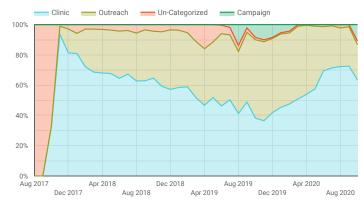
Nov 1, 2017 - Feb 29, 2020

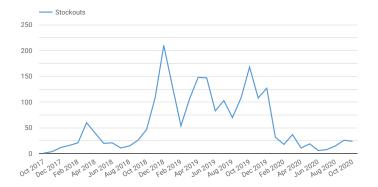
Jul 1, 2020 - Sep 30, 2020

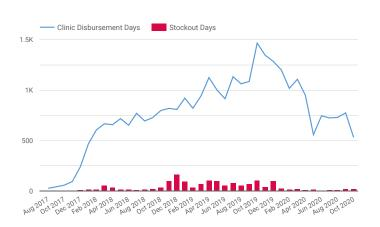
Stockouts 2,015	Ranouts 514	Infants not Served 11,894 Clinic Disbursement Days 24,024		Stockouts 49 t 36.1%	Ranouts 20 a 33.3%	Infants not Served 933	
Consecutive Stockouts 525	Consecutive Ranouts 71			Consecutive Stockouts 10 4 -9.1%	Consecutive Ranouts 2 N/A	Clinic Disbursement Days 2,227	
Stockout Days 1,505	Ranout Days	Clinic Days	% Clinic Days 53.74%	Stockout Days 39 1 21.9%	Ranout Days 13 4 -7.1%	Clinic Days 1,606 19.1%	% Clinic Days 72.11% † 12.16%
% Stockout Days 6.26%	% Ranout Days	Outreach Days	% Outreach Days 46.26%	% Stockout Days 1.75% 10.33%	% Ranout Days 0.58% 4 -0.04%	Outreach Days 621	% Outreach Days 27.89% -12.16%

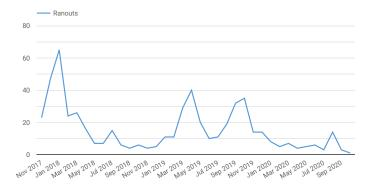
Aug 1, 2017 - Oct 22, 2020

Disbursement Days









♣ Datasource updated on Sat Jul, 13 2019 1:04 am UTC+1