

# 

**Citation:** Seward N, Neuman M, Colbourn T, Osrin D, Lewycka S, Azad K, et al. (2017) Effects of women's groups practising participatory learning and action on preventive and care-seeking behaviours to reduce neonatal mortality: A meta-analysis of cluster-randomised trials. PLoS Med 14(12): e1002467. https://doi.org/10.1371/journal.pmed.1002467

Academic Editor: Lars Åke Persson, London School of Hygiene & Tropical Medicine, UNITED KINGDOM

Received: April 11, 2017

Accepted: November 1, 2017

Published: December 5, 2017

**Copyright:** © 2017 Seward et al. This is an open access article distributed under the terms of the Creative Commons Attribution License, which permits unrestricted use, distribution, and reproduction in any medium, provided the original author and source are credited.

**Data Availability Statement:** All relevant data can be found in the Supporting Information files.

**Funding:** This project was funded by Wellcome Trust Strategic Award (number 085417MA/Z/08/Z). Authors included in this grant: AC, PT, DM, KA, CM, NM. <u>https://wellcome.ac.uk/funding</u>. The funders had no role in study design, data collection RESEARCH ARTICLE

Effects of women's groups practising participatory learning and action on preventive and care-seeking behaviours to reduce neonatal mortality: A meta-analysis of cluster-randomised trials

Nadine Seward<sup>1,2</sup>\*, Melissa Neuman<sup>1,3</sup>, Tim Colbourn<sup>1</sup>, David Osrin<sup>1</sup>, Sonia Lewycka<sup>4</sup>, Kishwar Azad<sup>5</sup>, Anthony Costello<sup>1</sup>, Sushmita Das<sup>6</sup>, Edward Fottrell<sup>1</sup>, Abdul Kuddus<sup>5</sup>, Dharma Manandhar<sup>7</sup>, Nirmala Nair<sup>8</sup>, Bejoy Nambiar<sup>1</sup>, Neena Shah More<sup>6</sup>, Tambosi Phiri<sup>9</sup>, Prasanta Tripathy<sup>8</sup>, Audrey Prost<sup>1</sup>

 Institute for Global Health, University College London, London, United Kingdom, 2 Department of Medical Statistics, London School of Hygiene & Tropical Medicine, London, United Kingdom, 3 Department of Infectious Disease Epidemiology, London School of Hygiene & Tropical Medicine, London, United Kingdom,
Nuffield Department of Medicine, Centre for Tropical Medicine, University of Oxford, Oxford, United Kingdom, 5 Perinatal Care Project, Diabetic Association of Bangladesh, Dhaka, Bangladesh, 6 Society for Nutrition, Education & Health Action, Mumbai, India, 7 Mother and Infant Research Activities (MIRA), Kathmandu, Nepal, 8 Ekjut, Chakradharpur, India, 9 Parent and Child Health Initiative Trust, Lilongwe, Malawi

\* nadine.seward@lshtm.ac.uk

# Abstract

## Background

The World Health Organization recommends participatory learning and action (PLA) in women's groups to improve maternal and newborn health, particularly in rural settings with low access to health services. There have been calls to understand the pathways through which this community intervention may affect neonatal mortality. We examined the effect of women's groups on key antenatal, delivery, and postnatal behaviours in order to understand pathways to mortality reduction.

## Methods and findings

We conducted a meta-analysis using data from 7 cluster-randomised controlled trials that took place between 2001 and 2012 in rural India (2 trials), urban India (1 trial), rural Bangladesh (2 trials), rural Nepal (1 trial), and rural Malawi (1 trial), with the number of participants ranging between 6,125 and 29,901 live births. Behavioural outcomes included appropriate antenatal care, facility delivery, use of a safe delivery kit, hand washing by the birth attendant prior to delivery, use of a sterilised instrument to cut the umbilical cord, immediate wrapping of the newborn after delivery, delayed bathing of the newborn, early initiation of breastfeeding, and exclusive breastfeeding. We used 2-stage meta-analysis techniques to estimate the effect of the women's group intervention on behavioural outcomes. In the first and analysis, decision to publish, or preparation of the manuscript.

PLOS | MEDICINE

**Competing interests:** The authors have declared that no competing interests exist.

**Abbreviations:** GRADE, Grading of Recommendations Assessment, Development and Evaluation; JOHAR, Jharkhand Odisha Health Action Research; MAR, missing at random; OR, odds ratio; PLA, participatory learning and action; TBA, traditional birth attendant. stage, we used random effects models with individual patient data to assess the effect of groups on outcomes separately for the different trials. In the second stage of the meta-analysis, random effects models were applied using summary-level estimates calculated in the first stage of the analysis. To determine whether behaviour change was related to group attendance, we used random effects models to assess associations between outcomes and the following categories of group attendance and allocation: women attending a group and allocated to the intervention arm; women not attending a group but allocated to the intervention arm; and women allocated to the control arm. Overall, women's groups practising PLA improved behaviours during and after home deliveries, including the use of safe delivery kits (odds ratio [OR] 2.92, 95% CI 2.02–4.22;  $l^2 = 63.7\%$ , 95% CI 4.4%–86.2%), use of a sterile blade to cut the umbilical cord (1.88, 1.25–2.82; 67.6%, 16.1%–87.5%), birth attendant washing hands prior to delivery (1.87, 1.19–2.95; 79%, 53.8%–90.4%), delayed bathing of the newborn for at least 24 hours (1.47, 1.09–1.99; 68.0%, 29.2%–85.6%), and wrapping the newborn within 10 minutes of delivery (1.27, 1.02-1.60; 0.0%, 0%-79.2%). Effects were partly dependent on the proportion of pregnant women attending groups. We did not find evidence of effects on uptake of antenatal care (OR 1.03, 95% CI 0.77–1.38;  $l^2 = 86.3\%$ , 95% CI 73.8%–92.8%), facility delivery (1.02, 0.93–1.12; 21.4%, 0%–65.8%), initiating breastfeeding within 1 hour (1.08, 0.85–1.39; 76.6%, 50.9%–88.8%), or exclusive breastfeeding for 6 weeks after delivery (1.18, 0.93–1.48; 72.9%, 37.8%–88.2%). The main limitation of our analysis is the high degree of heterogeneity for effects on most behaviours, possibly due to the limited number of trials involving women's groups and context-specific effects.

### Conclusions

This meta-analysis suggests that women's groups practising PLA improve key behaviours on the pathway to neonatal mortality, with the strongest evidence for home care behaviours and practices during home deliveries. A lack of consistency in improved behaviours across all trials may reflect differences in local priorities, capabilities, and the responsiveness of health services. Future research could address the mechanisms behind how PLA improves survival, in order to adapt this method to improve maternal and newborn health in different contexts, as well as improve other outcomes across the continuum of care for women, children, and adolescents.

### Author summary

### Why was this study done?

- A systematic review and meta-analysis of trials of participatory learning and action in women's groups found a 25% reduction in neonatal mortality associated with these groups, but the pathways to improved survival have not been explored using available evidence from all trials.
- We used data from cluster-randomised trials of women's groups to explore behaviours in the antenatal, delivery, and postnatal periods in order to better explain the reduction

in neonatal mortality associated with these groups. We also examined whether women who were assigned to the intervention arm and attended group meetings were more likely to have improved care practices than women who were also in the intervention arm but did not attend group meetings.

### What did the researchers do and find?

- We conducted a meta-analysis using individual-level data to explore the relationship between women's groups and key behaviours in the antenatal, delivery, and postnatal periods. Our findings suggest that women's groups are able to improve key behaviours for home deliveries including clean delivery practices and thermal care practices.
- To determine whether women who attended group meetings were more likely to have improved behaviours compared with women who did not attend, we compared behaviours between these women separately for the different trials. Overall, we found that women who attended group meetings were more likely to have improved behaviours than women who did not attend.

#### What do these findings mean?

- Our meta-analysis showed that women's groups were associated with improvements in critical practices including clean deliveries and appropriate thermal care for home deliveries. Evidence suggests that these care practices are essential for reducing neonatal mortality because of the importance of sepsis and hypothermia in areas with high neonatal mortality and low rates of facility births. Although this finding explains how women's groups improved survival in these contexts, we also found that women's groups improved survival in areas with lower neonatal mortality, such as rural Bangladesh and rural Malawi. It is possible that women's groups were able to help families make more timely, better informed decisions about care seeking.
- Women's groups have demonstrated flexibility in adapting to a shifting environment to improve birth outcomes through important pathways. Key to the continued reduction in adverse birth outcomes will be sustained improvement in community-level practices, as well as ensuring that health facilities are equipped to support quality care.

### Introduction

Between 1990 and 2015, mortality rates in children aged between 2 months and 5 years declined globally by 58% [1–3]. Neonatal mortality decreased by 47% over the same period, but the proportion of deaths occurring during the neonatal period out of all deaths among children under 5 years of age increased from 37% to 45% [3]. If these trends continue, neonatal mortality will constitute over 50% of deaths among children under 5 years of age by 2030 [3]. Increased coverage of effective interventions is required to improve neonatal survival [4].

Scaling up community interventions to improve maternal and newborn health outcomes has the potential to reduce neonatal mortality by 25% (risk ratio 0.75, 95% CI 0.67–0.83; 21 studies, n = 302,464). The most effective interventions are community mobilisation through

women's groups, counselling for care and referral through home visits, and combinations of these 2 approaches [5]. A meta-analysis of home visiting programmes with or without homebased neonatal care found that interventions in proof-of-principle studies led to a 45% reduction in neonatal mortality (relative risk 0.55, 95% CI 0.48–0.63), while interventions tested at scale, in programmatic conditions, led to a 12% reduction (risk ratio 0.88, 95% CI 0.82–0.95) [6]. A meta-analysis of 7 trials evaluating the effects of women's groups practising participatory learning and action (PLA) found a 20% reduction in neonatal mortality (odds ratio [OR] 0.80; 95% CI 0.67–0.96) with high levels of heterogeneity ( $I^2 = 73.2\%$ , p = 0.001) [7]. The WHO and UNICEF Every Newborn Action Plan now recommends both home visits and participatory meetings with women's groups as community strategies to improve maternal and newborn health [8].

In most of the studies included in the above-mentioned meta-analysis, women's groups went through a PLA cycle with 4 distinct phases [7]. In the first phase, groups identified and prioritised common maternal and newborn health problems in their community. In the second phase, they discussed potential solutions and prioritised them. In the third phase, groups implemented their chosen solutions, and in the fourth, they evaluated their progress and planned for the future [7,9–13]. The cycle of meetings was intended to build the capacity of individuals, groups, and communities to take action to improve maternal and neonatal health [14].

Although women's groups practising PLA have been shown to reduce newborn mortality in some settings, questions remain about the mechanisms through which they achieve this [7]. In rural eastern India, the proof-of-principle Ekjut cluster-randomised controlled trial and its process evaluation suggested that improved clean delivery practices and thermal care were partially responsible for increased neonatal survival [15]. In Malawi, the MaiMwana trial process evaluation noted that groups used varied strategies to address maternal and neonatal health concerns, including health education, bicycle ambulances, distribution of insecticide-treated nets, establishment of mobile antenatal and under-5 clinics, and group funds [14]. In Nepal, the process evaluation suggested that improvement in mortality was possibly due to increases in care-seeking and preventive care practices for home deliveries [16].

Results from the meta-analysis showing the value of women's groups in improving neonatal survival were heterogeneous [7]. Although most of the trials in rural South Asia found reductions in neonatal mortality, this was not the case for the trial that took place in an urban Indian setting [7,17]. These findings and ongoing changes in the coverage of key strategies to improve maternal and neonatal survival, including facility-based deliveries, suggest a need to gain better insight into the mechanisms through which this complex intervention works.

We sought to examine the effects of women's groups practising PLA on behaviours in the antenatal, delivery, and postnatal periods in order to understand the pathways to mortality reduction. Because the effects on neonatal mortality appeared to be greater in studies where more pregnant women attended meetings, we hypothesized that improved behaviours would also be related to whether a woman attended women's group meetings [7].

### Methods

#### Ethics

Ethical approval for the trials that collected the data for this study came from the UCL Great Ormond Street Institute of Child Health and Great Ormond Street Hospital for Children (UK) and in-country research ethics committees, as previously detailed [7].

### Search criteria

We did a meta-analysis of trials of women's groups practising PLA. Our search strategy and inclusion criteria were similar to those of a previous systematic review and meta-analysis. Briefly, we searched PubMed, Embase, Cochrane Library, CINAHL, African Index Medicus, Web of Science, the WHO Reproductive Health Library, and the Science Citation Index for studies published from the databases' inception dates until March 1, 2017, with no language restrictions. Search terms included a combination of 'community mobilisation', 'community participation', 'participatory learning and action', 'women's groups', and 'women'. We also sought unpublished data from researchers known to be active in this area. Studies were included if they were randomised controlled trials, participants were women aged 15-49 years, and the trial tested a PLA cycle with women's groups and reported information on at least 1 of our chosen outcomes [7]. Six of the 7 studies in the previous review met our inclusion criteria, as did 1 additional study from rural India [13]. In total, our analysis included 7 trials that took place between 2001 and 2012 within socio-economically disadvantaged communities in 4 countries, including rural communities in Bangladesh, Malawi, and Nepal, and rural and urban communities in India [7,10–13,17–19]. We used individual-level data collected during these 7 cluster-randomised controlled trials.

#### Included studies

Table 1 describes the characteristics of each study, including the number of participants. Two of the trials used a 2-by-2 factorial design. The first Bangladesh trial used a factorial design to

Study	Location	Study years	Effect of women's groups on neonatal mortality <sup>1</sup>	Number of liveborn infants included in analysis <sup>2</sup>	Number of pregnancies included in analysis <sup>3</sup>
Manandhar et al. 2004 [ <u>19]</u>	Makwanpur, Nepal (rural)	2001–2003	OR 0.70 (95% CI 0.53, 0.94)	6,125	6,215
Tripathy et al. 2010 [ <u>10]</u>	Saraikela Karshwan, West Singhbhum, and Keonjhar districts in Jharkhand and Odisha, India (rural)	2005–2008	OR 0.68 (95% CI 0.59, 0.78)	18,207	18,592
Azad et al. 2010 [11]	Bogra, Faridpur, and Moulavibazar districts, Bangladesh (rural)	2005–2007	RR 0.92 (95% CI 0.75, 1.12)	29,901 <sup>4</sup>	30,628 <sup>4</sup>
More et al. 2012 [17]	Mumbai, India (urban)	2006–2009	OR 1.48 (95% Cl 1.06, 2.08)	15,075	15,071
Lewycka et al. 2013 [ <u>20]</u>	Mchinji district, Malawi (rural)	2005–2009	$OR 0.59 (95\% CI 0.40, 0.86)^5$	9,497 <sup>5</sup>	9,551 <sup>5</sup>
Fottrell et al. 2013 [ <u>12]</u>	Bogra, Faridpur, and Moulavibazar districts, Bangladesh (rural)	2009–2011	RR 0.62 (95% CI 0.43, 0.89)	17,308	17,640
Tripathy et al. 2016 [ <mark>13</mark> ]	Saraikela Karshwan, West Singhbhum, and Keonjhar districts in Jharkhand and Odisha, India (rural)	2009–2012	OR 0.69 (95% CI 0.53, 0.89)	7,042	7,100

Table 1. Characteristics of trials of women's group interventions included in this analysis.

<sup>1</sup>Published estimate comparing women's group intervention to control group adjusting for covariates, unless otherwise specified.

<sup>2</sup>This number may differ from the number reported in the mortality estimate for the main trial paper as it includes liveborn infants with information collected as part of the survey guestionnaire only.

<sup>3</sup>This number may differ from the number reported in the mortality estimate for the main trial paper as it includes pregnancies with information collected as part of the survey questionnaire only.

<sup>4</sup>Bangladesh 2005–2007 trial data used in this analysis include both women's groups and traditional birth attendant training intervention and control areas. <sup>5</sup>The Malawi trial was a 2-by-2 factorial cluster-randomised controlled trial of a women's group intervention and an infant feeding programme. Results are from the women's group intervention and control arms.

OR, odds ratio; RR, risk ratio.

https://doi.org/10.1371/journal.pmed.1002467.t001

assess the effects of the women's group intervention and of a traditional birth attendant (TBA) training intervention [11]. There was no evidence of interaction between these 2 interventions, so we included data collected from all study participants [11]. The trial in Malawi used a factorial design to assess both the women's group intervention and an infant feeding intervention. Because there was significant interaction between the 2 interventions and the infant feeding intervention had an independent effect on neonatal mortality, we did not include participants in the infant feeding arm in this analysis [20].

We also included 2 studies that took place in the same geographical region of Bangladesh. The initial Bangladesh trial did not find evidence of a reduction in neonatal mortality for the women's group intervention. This may have been due to very low coverage; only 3% of women reported attending women's groups. The objective of the second trial was therefore to determine whether scaling up the coverage of women's groups in the same geographical area would have an effect on neonatal mortality.

In all studies except the trials in Nepal and Malawi, the data collection systems involved a female, community-based key informant who reported births and deaths in her area, which covered a population ranging from 250 to 800 households. For the trials in Nepal and Malawi, the key informant identified women in pregnancy. This key informant met with a trained interviewer once a month. The interviewer verified the informant's reports and paid her an incentive for each correct identification. In the Malawi trial, cluster enumerators, who were similar to key informants, were paid a monthly salary. Four to 6 weeks after delivery, the interviewer visited the home where a birth or death had been identified and collected information on the mother's and family's sociodemographic characteristics, as well as events in the antenatal, delivery, and postnatal periods using a structured questionnaire [9-12,17,19,20]. In the event of a maternal death, an interviewer or supervisor conducted a verbal autopsy with a relative or close friend [9,10,19].

#### Measures

We selected outcomes representing a variety of important behavioural indicators in the antenatal, delivery, and postnatal periods, including the following: appropriate antenatal care, facility delivery, use of a safe delivery kit, hand washing by the birth attendant prior to delivery, use of a sterilised instrument to cut the umbilical cord, immediate wrapping of the newborn after delivery, delayed bathing of the newborn, immediate initiation of breastfeeding, and exclusive breastfeeding for the first 6 weeks after delivery. A safe delivery kit was normally available at low cost and typically included the following, at a minimum: soap, a clean string, a razor blade, and a plastic sheet [21]. Information collected in the different surveillance systems did not allow us to understand whether clean delivery practices were used independent of kit use. Although the Malawi trial collected data on clean delivery practices including hand washing by the birth attendant and use of a sterilised blade to cut the cord, the Ministry of Health's position was to promote facility deliveries, and it was not acceptable for the study's women's groups to discuss clean home delivery practices or TBA training. Table 2 lists and defines the outcomes used in the analysis for each trial. We assessed the quality of evidence for each outcome using Grading of Recommendations Assessment, Development and Evaluation (GRADE) criteria, and these results can be found in S1 Table [22].

The previous meta-analysis assessing the effect of women's groups on mortality outcomes found that the coverage of groups and the proportion of pregnant women participating in them were key to mortality reduction [7]. As part of an additional analysis to test whether coverage also affected the success of the intervention in improving the behaviours of interest, we created a variable indicating whether a woman attended group meetings. Women who were

Health behaviour	Manandhar et al. 2004 [19]	Tripathy et al. 2010 [10]	Azad et al. 2010 [11]	More et al. 2012 [17]	Lewycka et al. 2013 [20]	Fottrell et al. 2013 [12]	Tripathy et al. 2016 [13]
Healthcare seeking (all pregnant w	omen)	·					
At least 4 antenatal care visits with a skilled provider or at a health facility	Yes	Yes	Yes	Yes	Yes	Yes	Yes
Facility delivery (in the public or private sector)	Yes	Yes	Yes	Yes	Yes	Yes	Yes
Clean delivery practices (for home	deliveries only)						
Birth attendant washes hands with soap prior to delivery	Yes	Yes	Yes	Yes	No	Yes	Yes
Birth attendant uses a safe delivery kit	Yes	Yes	Yes	No	No	Yes	Yes
Birth attendant cuts cord with new or sterile blade	Yes	Yes	Yes	Yes	No	Yes	No
Thermal care (for home deliveries	with live births)	·					
Child is wrapped or put to skin within 10 minutes of delivery	No	Yes	Yes	No	Yes	Yes	Yes
Child is not bathed in first 24 hours after delivery	Yes	Yes	Yes	Yes	Yes	Yes	Yes
Breastfeeding (all live births)		·					
Child is breastfed within 1 hour of delivery	Yes	Yes	Yes	Yes	Yes	Yes	Yes
Exclusive breastfeeding for 6 weeks	Yes	Yes	Yes	Yes	Yes	Yes	Yes

#### Table 2. Antenatal, delivery, and postnatal practices included in this analysis.

'Yes' indicates information was collected for this outcome. 'No' indicates information was not collected for this outcome

https://doi.org/10.1371/journal.pmed.1002467.t002

allocated to the intervention arm and reported attending at least 1 group meeting were considered women's group attendees.

### Statistical methods

We examined the prevalence of behaviours of interest either at baseline or, when this was not available, in the trial's control arm. We also tabulated the prevalence of each behaviour by treatment arm and women's group attendance (S2 Table).

We then used 2-stage meta-analysis techniques to estimate the effect of the women's group intervention on behavioural outcomes. In the first stage, we used individual records to assess the effect of women's groups on the selected outcomes separately for the different trials. We used logistic regression with random effects (*xtmelogit* command) in Stata to account for the clustered nature of the data [23]. For trials that used a stratified or paired trial design, we adjusted for the different strata/pairs using a dummy variable that we treated as a fixed effect. These analyses also adjusted for any baseline differences between the intervention and control arms that existed before the inception of any intervention activities (S1 Box). Although the Nepal trial collected information on whether a woman had a facility delivery, due to very few women having a facility delivery and the paired nature of this cluster-randomised trial, these models would not converge. Likewise, for the urban Indian trial, the model assessing the effect of groups on exclusive breastfeeding failed to converge because only 0.9% of women reported a positive response for this outcome. For the second stage of the meta-analysis, we used random effects models via the *metan* command in Stata [23]. We chose to do a 2-stage meta-analysis rather than use summary estimates from the published trials, as not all trials reported all

behaviours of interest for our analysis, and this method also allowed us to adjust for additional confounders that were not accounted for in the original trial.

For trials with outcomes or covariates with greater than 10% missing data and significant differences in missingness between the control and intervention arms, we applied multiple imputation by chained equations (MICE) using the MI command in Stata, and assuming data were missing at random (MAR) [24]. Variables included in the MICE models were the outcome of interest, treatment arm, and covariates that were considered to be predictors of missingness [25,26]. We used a weighted sensitivity analysis using the selection model approach with multiple imputed data to test for modest departures from MAR [27–29]. In all instances, there was no evidence that missingness biased our main study findings.

### Women's group attendance

For each of the studies, we used logistic regression with random effects (xtmelogit command) in Stata to assess associations between outcomes and the following categories of group attendance and allocation: women attending a group and allocated to the intervention arm, women not attending a group but allocated to the intervention arm, and women allocated to the control arm. Stata's postestimation command 'test' was used to determine if there were significant differences in the ORs between (1) women who attended groups in the intervention arm versus women in the control arm and (2) women who did not attend groups in the intervention arm versus women in the control arm. Models were adjusted using methods similar to those described for the first stage of the meta-analysis in addition to including covariates likely to influence health behaviours and women's group attendance: parity, maternal age, and maternal educational attainment (S1 Box). We identified these covariates by discussing the intervention with principal investigators and reviewing process evaluations and qualitative research on the women's group interventions [14–16]. Although the second rural Indian trial (the Jharkhand Odisha Health Action Research [JOHAR] trial), the trial in urban India, and the Malawi trial adjusted for baseline differences, we did not adjust for baseline differences in this analysis as it would not have been possible for women to attend group meetings before their inception [13].

We chose not to do a pooled analysis of the associations between health behaviours and women's group attendance because we expected both the determinants of women's group attendance and the types of behaviours discussed at the women's groups to differ substantially across trials, meaning that a single summary effect would not capture this heterogeneity adequately. All analyses were conducted in Stata 14 [23].

### Results

### General

The prevalence of antenatal, delivery, and postnatal health behaviours among women who were not exposed to the intervention (baseline period or control arm of the trial) differed substantially between studies (Table 3). For example, 2% of women delivered in health facilities in the control group of the trial in rural Nepal, compared with 84% of women in the baseline group in the urban India trial. Appropriate thermal care was uncommon in the first rural India trial, with only 12% of neonates being wrapped within 10 minutes of birth and only 17% having delayed bathing. Exclusive breastfeeding was rarely practised in urban India (1% at baseline, compared with between 20% and 94% at baseline or in the control arm in the other trials). Prevalence of behaviours for both the intervention and control arms can be found in S2 Table.

Health behaviour of interest	Manandhar et al. 2004 [19] (rural Nepal) <sup>1</sup>	Tripathy et al. 2010 [10] (rural India) <sup>2</sup>	Azad et al. 2010 [11] (rural Bangladesh) <sup>1</sup>	More et al. 2012 [17] (urban India) <sup>2</sup>	Lewycka et al. 2013 [20] (rural Malawi) <sup>2</sup>	Fottrell et al. 2013 [12] (rural Bangladesh) <sup>2</sup>	Tripathy et al. 2016 [13] (rural India) <sup>2</sup>
Healthcare seeking (all	pregnant women)	1					
At least 4 antenatal care visits with a skilled provider or at a health facility (%)	4.4	13.2	14.0	56.4	26.5	12.2	13.8
Delivered in a health care facility (%)	2.0	13.1	17.4	83.8	37.9	20.3	45.7
Number of pregnant women	3,266	4,655	15,099	5,208	2,560	12,996	3,277
Clean delivery practice	es (home deliveries	s: all births)					
Attendant washed hands (%)	54.4	29.3	77.0	69.3	80.3	81.3	58.7
Attendant used safe delivery kit (%)	4.0	10.0	16.5	3	_3	12.5	4.1
Number of home deliveries for all pregnant women	3,199	3,947	12,349	842	1,558	6,221	1,775
Postnatal care practice	es (home deliveries	all live births)					
Attendant cut cord with new or sterile blade (%)	24.8	78.7	98.5	90.4	3	99.0	_3
Baby was wrapped or kept warm within 10 minutes of delivery (%)	3	12.3	19.3	3	57.2	50.0	2.9
Baby was not bathed within 24 hours of delivery (%)	3.3	17.4	60.5	92.5	31.9	70.0	38.0
Number of home deliveries for all live births	3,162	3,840	12,134	839	1,542	10,136	1,710
Breastfeeding (all live	births)	·					
Breastfed within 1 hour of birth (%)	53.3	27.9	61.7	45.8	73.7	62.0	81.5
Breastfed exclusively for 6 weeks following birth (%)	93.5	60.1	61.6	0.9	86.4	64.3	19.7
Number of live births	3,222	4,509	14,744	5,194	2,540	12,668	3,176

#### Table 3. Prevalence of selected health behaviours at baseline or in the control arms of women's group trials

<sup>1</sup>Prevalence in control clusters.

<sup>2</sup>Prevalence in baseline data.

<sup>3</sup>Outcome not collected for this study.

https://doi.org/10.1371/journal.pmed.1002467.t003

PLOS MEDICINE

# Effect of women's groups on behavioural outcomes in the antenatal, delivery, and postnatal periods

The meta-analysis found no evidence that women's groups improved the uptake of antenatal care (OR 1.03, 95% CI 0.77–1.38;  $I^2 = 86.3\%$ , 95% CI 73.8%–92.8%; Fig 1) (GRADE criteria: low; S1 Table) or health facility delivery (OR 1.02, 95% CI 0.93–1.12;  $I^2 = 21.4\%$ , 95% CI 0%–65.8%; Fig 2) (GRADE criteria: high; S1 Table), but we cannot rule out changes in the selectivity and speed of uptake of healthcare-seeking behaviours.

Citation	Numbers		Odds Ratio (95% CI)	Weight (%)
Manandhar et al. 2004	6215		4.87 (2.54, 9.35)	9.55
Tripathy et al. 2010	18592		0.77 (0.45, 1.31)	11.41
Azad et al. 2010	30628		0.79 (0.55, 1.14)	14.17
More et al. 2012	15071	-	0.86 (0.75, 0.98)	17.52
Lewycka et al. 2013	9551	-	0.79 (0.63, 0.98)	16.43
Fottrell et al. 2013	17640	-	1.52 (1.12, 2.06)	15.18
Tripathy et al. 2016	7100		0.68 (0.52, 0.89)	15.74
Overall (I-squared = 86.3%	; 95% CI: 73.8, 92.8; p = 0.000)	$\diamond$	1.03 (0.77, 1.38)	100.00
NOTE: Weights are from random ef	fects analysis			
	.03 reduction	1 3.9 increase		

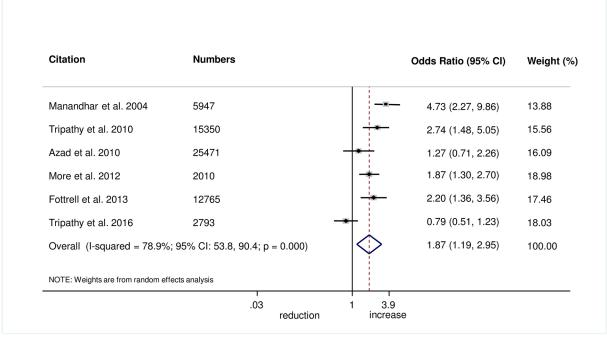


The meta-analysis suggests that women's groups were effective in improving hygiene practices for home deliveries. Overall, there was evidence that women's groups increased hand washing by birth attendants (OR 1.87, 95% CI 1.19–2.95;  $I^2 = 78.9\%$ , 95% CI 53.8%–90.4%; Fig 3) (GRADE criteria: low; S1 Table). There was also some evidence that women's groups improved the use of new or sterile blades for cord cutting (OR 1.88, 95% CI 1.25–2.82;  $I^2 =$ 67.6%, 95% CI 16.1%–87.5%; Fig 4) (GRADE criteria: low; S1 Table). There was moderate

Citation	Numbers		Odds Ratio (95% CI)	Weight (%
Tripathy et al. 2010	18592	-	0.79 (0.62, 1.01)	12.56
Azad et al. 2010	30628	+	0.95 (0.79, 1.15)	19.21
More et al. 2012	15071	+	1.08 (0.90, 1.31)	19.24
Lewycka et al. 2013	9551	-	1.11 (0.91, 1.35)	17.47
Fottrell et al. 2013	17640	+	1.06 (0.86, 1.32)	15.30
Tripathy et al. 2016	7100	-	1.10 (0.89, 1.35)	16.22
Overall (I-squared = 21	4%; 95% CI: 0.0,65.8; p = 0.273)	٥	1.02 (0.93, 1.12)	100.00

#### Fig 2. Meta-analysis of the effect of women's groups on facility-based delivery.

https://doi.org/10.1371/journal.pmed.1002467.g002



# Fig 3. Meta-analysis of the effect of women's groups on birth attendant washing hands prior to delivery for home deliveries.

https://doi.org/10.1371/journal.pmed.1002467.g003

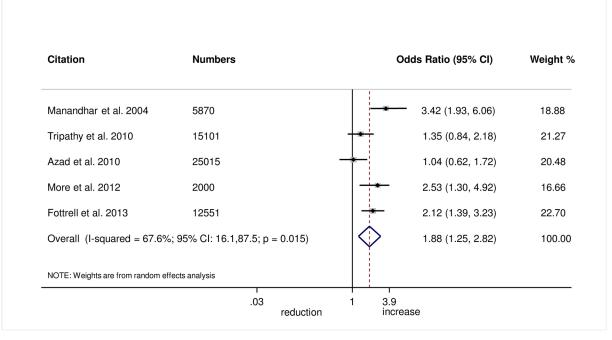
evidence that women's groups improved the use of safe delivery kits (OR 2.92, 95% CI 2.02–4.22;  $I^2 = 63.7\%$ , 95% CI 4.4%–86.2%; Fig 5) (GRADE criteria: moderate; S1 Table).

Wrapping of the newborn within 10 minutes of birth was measured in 5 trials, and we found evidence of improvement in this practice with women's groups (OR 1.27, 95% CI 1.02–1.60;  $I^2 = 0.0\%$ , 95% CI 0.0%–79.2%; Fig 6) (GRADE criteria: moderate; S1 Table). We also found some evidence of increases in delayed bathing (OR 1.47, 95% CI 1.09–1.90;  $I^2 = 68\%$ , 95% CI 29.2%–85.6%; Fig 7) (GRADE criteria: low; S1 Table).

There was no evidence that the intervention helped to improve breastfeeding within 1 hour of birth (OR 1.08, 95% CI 0.85–1.39;  $I^2 = 76.6\%$ , 95% CI 50.9%–88.8%; Fig 8) (GRADE criteria: low; S1 Table) or exclusive breastfeeding in the first 6 weeks of life (OR 1.18, 95% CI 0.93–1.48;  $I^2 = 72.9\%$ , 95% CI 37.8–88.2; Fig 9) (GRADE criteria: low; S1 Table).

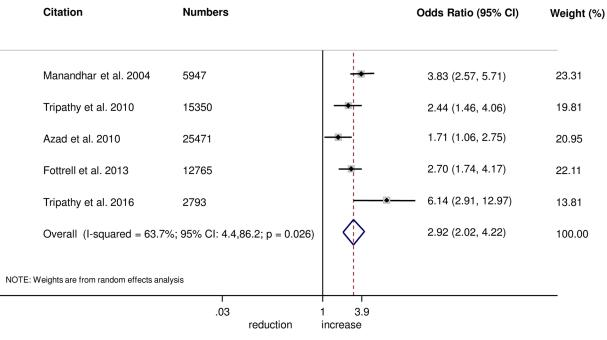
#### Effect of women's group attendance on improving selected behaviours

We anticipated a positive relationship between exposure to the intervention and behaviour change, such that there would be a difference in the uptake of preventive and care-seeking behaviours between (1) women who attended groups in the intervention arm versus women in the control arm and (2) women who did not attend groups in the intervention arm versus women in the control arm. We expected that women who attended group meetings in the intervention arm would be more likely to modify their behaviours than women who were also in the intervention arm but did not attend group meetings. In most studies, and for the majority of behaviours, it was more likely that women who reported attending at least 1 group meeting were more likely to practise the behaviour in question. Detailed results can be found in Table 4.



# Fig 4. Meta-analysis of the effect of women's groups on cutting the umbilical cord with a sterile instrument for home deliveries.

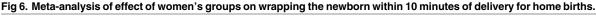
https://doi.org/10.1371/journal.pmed.1002467.g004



#### Fig 5. Meta-analysis of the effect of women's groups on use of a safe delivery kit for home deliveries.

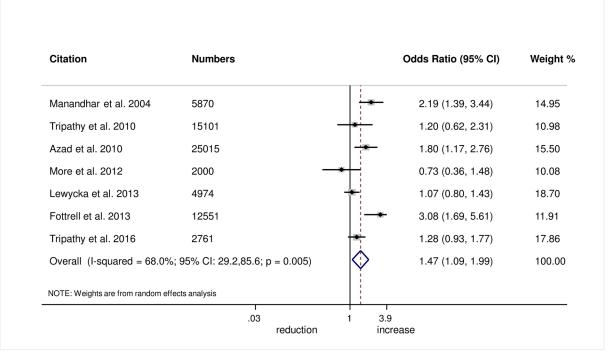
https://doi.org/10.1371/journal.pmed.1002467.g005

Citation	Numbers	Odds Ratio (95% CI)	Weight %
Tripathy et al. 2010	15101	1.38 (0.74, 2.59)	13.07
Azad et al. 2010	25015	1.78 (0.58, 5.44)	4.12
Lewycka et al. 2013	4974	1.15 (0.85, 1.54)	58.81
Fottrell et al. 2013	12551	1.36 (0.84, 2.22)	21.60
Tripathy et al. 2016	2761	3.12 (0.73, 13.42)	2.41
Overall (I-squared = 0%	; 95% CI: 0.0, 79.2; p = 0.659)	1.27 (1.02, 1.60)	100.00
NOTE: Weights are from randon	n effects analysis		



Results suggested improvements for group attendees compared to non-attendees in increased antenatal care visits with a skilled provider in the first Bangladesh trial (OR comparing non-attendees to control: 0.78, 95% CI 0.55–1.13; OR comparing attendees to control: 1.72, 95% CI 1.11–2.66; *p*-value of adjusted Wald test comparing equality of parameters: p < 0.001) and the second Bangladesh trial (OR comparing non-attendees to control: 1.31, 95% CI 0.96–1.80; OR comparing attendees to control: 2.01, 95% CI 1.46–2.77; Wald test p < 0.001). Improvements for group attendees compared to non-attendees were also present in the rural Malawi trial (OR comparing non-attendees to control: 0.66, 95% CI 0.35–1.26; OR comparing attendees to control: 0.66, 95% CI 0.35–1.26; OR comparing attendees to control: 0.79, 95% CI 0.42–1.50; Wald test p = 0.019).

Facility delivery was more likely for group attendees compared to non-attendees for four trials. The first India trial demonstrated improved rates of facility delivery in group attendees compared to non-attendees (OR comparing non-attendees to control: 0.73, 95% CI 0.56–0.96; OR comparing attendees to control: 0.86, 95% CI 0.65–1.14; *p*-value of adjusted Wald test comparing equality of parameters: p = 0.027). The second Bangladesh trial also demonstrated a difference between attendees and non-attendees (OR comparing non-attendees to control: 1.13, 95% CI 0.91–1.40; OR comparing attendees to control: 0.99, 95% CI 0.80–1.24; Wald test p = 0.024). The JOHAR trial [13] in rural India also found a difference in facility-based deliveries when comparing group attendees and non-attendees (OR comparing non-attendees to control: 0.89, 95% CI 0.52–1.52; OR comparing attendees to control: 1.17, 95% CI 0.70–1.95; Wald test p = 0.017). Results from the trial in rural Malawi trial also suggest that facility deliveries were more likely for group attendees compared to non-attendees (OR comparing non-attendees to control: 0.99, 95% CI 0.48–2.03; OR comparing attendees to control: 1.17, 95% CI 0.57–2.40; Wald test p = 0.014).



# Fig 7. Meta-analysis of the effect of women's groups on delaying bathing of a newborn for at least 24 hours after delivery for home deliveries.

https://doi.org/10.1371/journal.pmed.1002467.g007

Hand washing by the birth attendant prior to delivery was more likely for group attendees compared to non-attendees for all trials, except in the urban Indian trial and the JOHAR trial in rural India. Use of a safe delivery kit was more likely for group attendees compared to non-attendees in all trials except the JOHAR trial in rural India. Cutting the umbilical cord with a sterilised instrument was more likely for group attendees compared to non-attendees in all studies except the Bangladesh trials and the urban Indian trial.

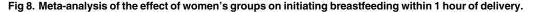
Results suggested improvements for group attendees compared to non-attendees in wrapping the newborn within 10 minutes of delivery for the first Bangladesh trial (OR comparing non-attendees to control: 1.76, 95% CI 0.58–5.36; OR comparing attendees to control: 2.85, 95% CI 0.91–8.91; *p*-value of adjusted Wald test comparing equality of parameters: p < 0.001) and the second Bangladesh trial (OR comparing non-attendees to control: 1.30, 95% CI 0.79– 2.12; OR comparing attendees to control: 1.49, 95% CI 0.91–2.45; Wald test p = 0.033). Not bathing a newborn within 24 hours of birth was more likely for group attendees compared to non-attendees for all trials except the Malawi trial and the JOHAR trial.

Breastfeeding a newborn within an hour of delivery was more likely for group attendees compared to non-attendees for the two rural Bangladesh trials and the first Indian trial. However, exclusively breastfeeding an infant for the first 6 weeks of life was more likely for group attendees in all trials except the first Bangladesh and the Malawi trial.

### Discussion

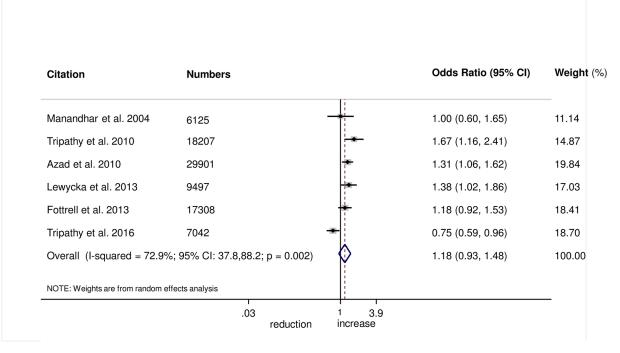
This meta-analysis suggests that women's groups practising PLA improved home delivery and home care practices during birth and the postnatal period. We found evidence that women's

Citation	Numbers		Odds Ratio (95% C	) Weight (
Manandhar et al. 2004	6125		1.69 (0.78, 3.65)	7.05
Tripathy et al. 2010	18207		1.41 (0.59, 3.38)	5.93
Azad et al. 2010	29901		1.06 (0.69, 1.65)	13.15
More et al. 2012	15075		1.02 (0.89, 1.16)	21.00
Lewycka et al. 2013	9497	-	0.85 (0.65, 1.10)	17.94
Fottrell et al. 2013	17308	-	1.78 (1.34, 2.37)	17.23
Tripathy et al. 2016	7042	-	0.72 (0.55, 0.94)	17.70
Overall (I-squared = 76.6%	%; 95% CI: 50.9,88.8; p = 0.000)	$\Diamond$	1.08 (0.85, 1.39)	100.00
NOTE: Weights are from random e	ffects analysis			
	.03 reduction	1 3.9 increase		



groups improved clean delivery practices for home deliveries, including the use of safe delivery kits, hand washing with soap by birth attendants prior to delivery, and clean cord cutting. We also found evidence that groups improved home care practices including wrapping newborn infants within 10 minutes of delivery and delaying the bathing of infants for at least 24 hours after delivery. There was no evidence that groups improved the uptake of facility deliveries, antenatal care, early breastfeeding, or exclusive breastfeeding for at least 6 weeks following delivery. Most of the estimates for the separate behaviours had a high degree of heterogeneity. The lack of consistency in improving behaviours across all trials was unsurprising given that groups were involved in a process where women identified, prioritised, and implemented solutions for problems that differed between settings and groups.

The previous meta-analysis that assessed the effect of groups on neonatal mortality suggested that the effect of the intervention was partly dependent on the proportion of pregnant women attending groups, and on the population coverage of the groups [7]. Our analysis tested whether the uptake of different behaviours was dependent on group attendance, and found improvements in some of the behaviours for women who attended groups compared to women who did not. Interestingly, although the first Bangladesh trial did not show any differences between the intervention and control arm in either neonatal mortality or the different care practices, results from our analysis demonstrated that attendees in the intervention arm were more likely to improve care practices compared to non-attendees in the intervention arm. This suggests that population coverage is an important factor in improving newborn health. Although not all outcomes measured suggested an improvement for group attendees compared to non-attendees, it is possible that some behaviours were not emphasised in the





group meetings for some of the trials. It is also possible that some women did not attend meetings where particular behaviours were discussed. Finally, it is possible that we did not have an adequate sample size to test for these effects, given that the original trial papers were powered to detect a reduction in neonatal mortality and not a difference in behaviours, some of which would have had much higher intracluster correlation coefficients [13,30].

The main limitation of our analyses was the high degree of heterogeneity for most of the selected behaviours. This may be due to the limited number of trials involving women's groups and the contextual heterogeneity of the settings in which they were conducted. Behaviours identified and promoted by groups as part of their solutions to improve maternal and newborn health were likely to be different in different settings, given that 5 of the trials took place in rural South Asia, 1 trial in urban India, and 1 trial in rural Malawi. The mechanisms that influenced improvements in neonatal and maternal health in these different settings are also likely to have been affected by local social and cultural norms and by environmentally specific conditions. For example, neonatal mortality rates are higher in winter in rural India, which may have resulted in more women's groups identifying thermal care as an important practice, compared to groups in the Malawi trial [13,31].

Another potential limitation of this study was that most of the behaviours documented in the surveillance system were self-reported, and women in the intervention arm may have been more likely to report socially desirable behaviours compared to women in the control arm. This is a general limitation of self-reported data from trials that attempt to modify behaviours. Women in the intervention arm may also have been more likely to remember whether a care practice was used compared to women in the control arm. If women in the control arm were also less likely to practise the acceptable behaviour, this could have introduced bias. The sensitivity analysis testing the MAR assumption for the multiple imputation verified that our estimates were likely to be unbiased by missing data. Table 4. Differences in odds ratios (95% CIs) between (1) women who attended groups in the intervention arm versus women in the control arm and (2) women who did not attend groups in the intervention arm versus women in the control arm.

Health behaviour	Odds ratio (95% CI): intervention arm versus control arm									
	Manandhar et al. 2004 [19]	Tripathy et al. 2010 [10]	Azad et al. 2010 [11]	More et al. 2012 [17]	Lewycka et al. 2013 [20]	Fottrell et al. 2013 [12]	Tripathy et al. 2016 [ <u>13]</u>			
Care-seeking behavio	urs									
Mother had at least 4 a	intenatal care visits w	ith a skilled provide	r or at a health	facility						
Intervention arm non- attendees	4.67 (2.41, 9.03)	0.78 (0.45, 1.35)	0.78 (0.55, 1.13)	0.95 (0.79, 1.15)	0.66 (0.35, 1.26)	1.31 (0.96, 1.80)	0.66 (0.25, 1.75			
Intervention arm attendees	5.20 (2.66, 10.18)	0.72 (0.42, 1.25)	1.72 (1.11, 2.66)	1.18 (0.77, 1.81)	0.79 (0.42, 1.50)	2.01 (1.46, 2.77)	0.57 (0.22, 1.47			
Delivered in institution	n/health facility									
Intervention arm non- attendees	1	0.73 (0.56, 0.96)	0.98 (0.81, 1.18)	0.87 (0.66, 1.23)	0.99 (0.48, 2.03)	1.13 (0.91, 1.40)	0.89 (0.52, 1.52			
Intervention arm attendees	1	0.86 (0.65, 1.14)	1.04 (0.74, 1.46)	1.05 (0.53, 2.07)	1.17 (0.57, 2.40)	0.99 (0.80, 1.24)	1.17 (0.70, 1.95			
Home care behaviours	s—clean delivery									
Birth attendant washe	d hands									
Intervention arm non- attendees	4.03 (1.90, 8.57)	2.51 (1.30, 4.85)	1.25 (0.70, 2.23)	1.20 (0.81, 1.80)	_2	1.90 (1.17, 3.10)	0.77 (0.25, 2.39			
Intervention arm attendees	6.11 (2.84, 13.15)	4.29 (2.22, 8.30)	2.59 (1.35, 4.99)	0.81 (0.24, 2.75)	2	2.89 (1.75, 4.79)	1.14 (0.38, 3.41			
Safe delivery kit used										
Intervention arm non- attendees	2.65 (1.70, 4.12)	2.00 (1.17, 3.39)	1.71 (1.07, 2.74)	_3	3	2.20 (1.40, 3.44)	2.17 (0.87, 5.44			
Intervention arm attendees	6.06 (3.90, 9.42)	3.70 (2.16, 6.30)	2.27 (1.35, 3.83)	_3	3	2.72 (1.37, 5.85)	1.04 (0.43, 2.43			
Cord cut with sterile b	lade									
Intervention arm non- attendees	2.79 (1.56, 4.99)	1.22 (0.70, 2.12)	1.03 (0.62, 1.72)	1.08 (0.60, 1.93)	_3	1.80 (1.12, 2.88)	3			
Intervention arm attendees	4.69 (2.60 8.45)	2.47 (1.40, 4.35)	1.89 (0.68, 5.25)	0.76 (0.09, 6.79)	3	3.04 (1.50, 6.15)	<sup>3</sup>			
Home care behaviours	s—thermal care									
Kept warm within 10 n	ninutes of delivery									
Intervention arm non- attendees	3	1.47 (0.79, 2.75)	1.76 (0.58, 5.36)	3	0.28 (0.07, 1.24)	1.30 (0.79, 2.12)	1			
Intervention arm attendees	3	1.40 (0.75, 2.64)	2.85 (0.91, 8.91)	3	0.32 (0.07, 1.41)	1.49 (0.91, 2.45)	1			
Not bathed within 24 h	ours of birth									
Intervention arm non- attendees	1.53 (0.92, 2.56)	0.94 (0.48, 1.83)	1.79 (1.17, 2.74)	4	0.68 (0.19, 2.47)	2.47 (1.33, 4.60)	0.84 (0.34, 2.12			
Intervention arm attendees	3.36 (2.02, 6.00)	1.98 (1.01, 3.85)	2.73 (1.68, 4.43)	4	0.71 (0.20, 2.56)	4.78 (2.55, 8.95)	1.24 (0.51, 3.02			
Infant feeding										
Child was breastfed w	ithin 1 hour of deliver	ТУ –								
Intervention arm non- attendees	1.61 (0.74, 3.49)	1.22 (0.49, 3.05)	1.05 (0.68, 1.64)	1.12 (1.02, 1.23)	2.15 (0.62, 4.45)	1.68 (1.25, 2.26)	1.26 (0.60, 2.65			
Intervention arm attendees	1.80 (0.83, 3.92)	1.89 (0.76, 4.71)	1.34 (0.82, 2.18)	1.18 (0.82, 1.69)	2.30 (0.66, 7.96)	1.98 (1.46, 2.68)	1.54 (0.75, 3.19			
Child was exclusively	breastfed for 6 weeks	following birth								
Intervention arm non- attendees	0.89 (0.53, 1.47)	1.47 (1.06, 2.16)	1.30 (1.05, 1.62)	5	1.38 (0.33, 5.73)	1.07 (0.83, 1.38)	0.48 (0.21, 1.07			

(Continued)

#### Table 4. (Continued)

Health behaviour	Odds ratio (95% CI): intervention arm versus control arm							
	Manandhar et al. 2004 [19]	Tripathy et al. 2010 [10]	Azad et al. 2010 [11]	More et al. 2012 [17]	Lewycka et al. 2013 [20]	Fottrell et al. 2013 [12]	Tripathy et al. 2016 [ <u>13]</u>	
Intervention arm attendees	1.20 (0.70, 2.07)	2.29 (1.55, 3.39)	1.48 (1.10, 1.99)	5	1.22 (0.29, 5.06)	1.43 (1.10, 1.86)	0.72 (0.32, 1.60)	

Attendees are women who were assigned to the intervention arm who attended at least 1 women's group meeting; non-attendees are women who were assigned to the intervention arm but did not attend any women's group meetings. Odds ratios are for these groups compared to women assigned to the control arm. Values in bold indicate behaviours that were affected by women's group attendance or trial arm allocation (p < 0.05) and for which there was a difference between the odds ratios for attendees and non-attendees (p < 0.05 on Wald test comparing 2 parameters).

<sup>1</sup>Models would not converge.

<sup>2</sup>Outcome not discussed in women's groups meetings.

<sup>3</sup>Outcome not measured for this trial.

<sup>4</sup>It was not possible to compute estimates due to the category for attended in the 'allocated, attended' variable having too few newborns that were not bathed early.

<sup>5</sup>There were too few breastfed children to estimate results.

https://doi.org/10.1371/journal.pmed.1002467.t004

Our findings suggest that home care behaviours over which women and their families had greater control, including the use of clean delivery practices and appropriate thermal care, were more amenable to change than behaviours involving access to routine health services. Given findings from a previous study that found that clean delivery practices were associated with a reduction in neonatal mortality, it seems possible that the groups' ability to improve clean delivery practices reduced cases of neonatal sepsis and that better thermal care practices reduced the danger of hypothermia, an important contributing factor to mortality [21]. The data on care seeking are less clear. Lack of improvement in most care-seeking practices may have been due to concerns around the availability, affordability, or quality of care in these areas [32–35].

We cannot rule out other mechanisms through which women's groups may work, but these could not be examined in this study. For example, groups may change antenatal risk behaviours in diet, infection prevention, and substance use. Groups may also help families make more timely decisions about appropriate care seeking based on better information about the quality of care in local facilities. Finally, groups may also work by shifting a family's ideas about complications from fatalism to response, and by improving access to resources and help in finding transport and care options [14–16].

Although our analysis identified improvements in some behaviours, there are still many unknowns. Attempting to understand the causal pathways behind the success or failure of complex interventions is important, and UK Medical Research Council guidance recommends a rigorous process evaluation to help gain insight into such mechanisms [36]. It is now possible to identify where more insight into the mechanisms behind the women's groups success could be useful. For example, it may be useful to collect information on the number of group meetings attended by each individual participant, as this would provide better estimates of the dose response to exposure. In addition, recording the problems and strategies discussed at each meeting attended by individual women would provide a more sensitive measure of exposure.

Trials included in this meta-analysis took place between 2001 and 2012, which was a period of rapid change for maternal and neonatal health [37,38]. Not only did mortality decrease, there were also significant changes in behaviours on the pathway to mortality reduction. Importantly, there were substantial increases in facility deliveries and skilled birth attendance [1]. It is likely that different behaviours were emphasised at different time points between 2001

and 2012. For example, in 2005 the Indian government started the Janani Suraksha Yojana programme, a conditional cash transfer encouraging women to deliver in public health facilities. The Janani Suraksha Yojana has been responsible for increasing the proportion of deliveries occurring in facilities from 38% in 2005 to 74% in 2013 [39]. Likewise, in Malawi, facility deliveries increased nationally from 55% to 91% between 2000 and 2015 [40]. Results from the rural Indian trial taking place between 2005 and 2008 showed that groups did not have an impact on improving the proportion of women delivering in health facilities, but the JOHAR trial (2009–2012) found that groups improved the uptake of facility-based delivery. This may highlight one of the benefits of 'agile' interventions such as participatory women's groups, which are dialogue-based rather than dependent on a fixed set of messages: they are flexible by design, which allows groups to respond to changes in the social environment and health system. The flexibility of women's groups in offering context-specific solutions to problems suggests that this approach may also be appropriate for settings with a medium to high proportion of facility deliveries. For example, findings from a trial in Vietnam suggest that PLA using local stakeholder groups composed of health workers and other community workers may reduce neonatal mortality in areas with mainly facility-based deliveries and moderate levels of mortality [41].

A recent meta-analysis of community-based approaches to improve neonatal mortality found that community interventions had negligible effects in settings where mortality rates were less than 32 per 1,000 live births [42]. Findings from this meta-analysis also suggested that community interventions are less effective when facility-based deliveries are greater than 44% [42]. The authors further explained that in such contexts, unhealthy home care practices are easily addressable risk factors. These findings are supported by results of our-meta-analysis that showed improvements in crucial home care practices including clean deliveries and appropriate thermal care.

All trials included in this meta-analysis were conducted by University College London's Institute for Global Health, with separate partner organisations responsible for leading the interventions and data collection. Lessons learned from the initial trials were used to improve subsequent studies. As an example, in the first Bangladesh trial, the population coverage of women's groups was probably insufficient to achieve results. To address this, coverage was increased and a second trial conducted. Questions may arise as to the reproducibility of findings from the studies included in this meta-analysis, and whether PLA will be effective when brought to scale. These are valid concerns that are being addressed in scale-up initiatives, for example with accredited social health activists (ASHAs) and their supervisors supported by the National Health Mission in rural India. Results from the non-randomised, controlled evaluation of this initiative will help us better understand whether PLA will be effective when brought to scale.

The Global Strategy for Women's, Children's and Adolescents' Health is a roadmap for ending preventable deaths ('survive'), ensuring health and well-being ('thrive'), and expanding enabling environments ('transform') [43]. The UN Secretary General has made 'community empowerment' the priority for the transformative component of this agenda [44]. Findings from our meta-analysis suggest that women's groups practising PLA can improve care pathways that are key to reducing maternal and neonatal morbidity and mortality. Future research can help to assess whether such interventions can be used to address health-related issues along the continuum of care for women, children, and adolescents.

### Supporting information

**S1 Box. List of adjusted covariates used in different models.** (DOCX)

**S1** Table. Results of GRADE scoring system used for chosen behavioural outcomes. (DOCX)

S2 Table. Prevalence of behaviours among women allocated to the control arm, women allocated to the intervention arm and not attending women's groups, and women allocated to the intervention arm and attending women's groups. (DOCX)

**S1 Dataset. List of variables and associated value labels for dataset.** (XLSX)

**S2 Dataset. Main dataset including all relevant variables.** (XLSX)

### **Author Contributions**

Conceptualization: Nadine Seward, Anthony Costello, Audrey Prost.

Data curation: Nadine Seward, Melissa Neuman, Audrey Prost.

Formal analysis: Nadine Seward, Melissa Neuman.

Funding acquisition: Anthony Costello.

**Investigation:** Nadine Seward, Tim Colbourn, David Osrin, Sonia Lewycka, Kishwar Azad, Anthony Costello, Sushmita Das, Edward Fottrell, Abdul Kuddus, Dharma Manandhar, Nirmala Nair, Bejoy Nambiar, Neena Shah More, Tambosi Phiri, Prasanta Tripathy.

Methodology: Nadine Seward, Melissa Neuman, Audrey Prost.

Project administration: Nadine Seward.

Resources: Audrey Prost.

Supervision: Nadine Seward, Audrey Prost.

Validation: Nadine Seward.

Visualization: Nadine Seward.

- Writing original draft: Nadine Seward.
- Writing review & editing: Nadine Seward, Melissa Neuman, Tim Colbourn, David Osrin, Sonia Lewycka, Kishwar Azad, Anthony Costello, Sushmita Das, Edward Fottrell, Abdul Kuddus, Dharma Manandhar, Nirmala Nair, Bejoy Nambiar, Neena Shah More, Tambosi Phiri, Prasanta Tripathy, Audrey Prost.

#### References

- Lawn J, Blencowe H, Oza S, You D, Lee ACC, Waiswa P, et al. Every Newborn: progress, priorities, and potential beyond survival. Lancet. 2014; 384(9938):189–205. https://doi.org/10.1016/S0140-6736 (14)60496-7 PMID: 24853593
- Lawn J, Cousens S, Zupan J. 4 million neonatal deaths: When? Where? Why? Lancet. 2005; 365 (9462):891–900. https://doi.org/10.1016/S0140-6736(05)71048-5 PMID: 15752534
- United Nations Children's Fund, World Health Organization, World Bank Group, United Nations. Levels and trends in child mortality: report 2015. Estimates developed by the UN Inter-agency Group for Child Mortality Estimation. New York: United Nations Children's Fund; 2015.
- Bhutta ZA, Das JK, Bahl R, Lawn JE, Salam RA, Paul VK, et al. Can available interventions end preventable deaths in mothers, newborn babies, and stillbirths, and at what cost? Lancet. 2014; 384 (9940):347–70. https://doi.org/10.1016/S0140-6736(14)60792-3 PMID: 24853604

- Lassi Z, Haider B, Bhutta Z. Community-based intervention packages for reducing maternal and neonatal morbidity and mortality and improving neonatal outcomes. Cochrane Database Syst Rev. 2010; 11: CD007754.
- Kirkwood B, Manu A, Asbroek A, Soremekun S, Weobong B, Gyan T, et al. Effect of the Newhints home-visits intervention on neonatal mortality rate and care practices in Ghana: a cluster-randomised controlled trial. Lancet. 2013; 381(9884):2184–92. <u>https://doi.org/10.1016/S0140-6736(13)60095-1</u> PMID: 23578528
- Prost A, Colbourn T, Seward N, Azad K, Coomarasamy A, Copas A, et al. Women's groups practising participatory learning and action to improve maternal and newborn health in low-resource settings: a systematic review and meta-analysis. Lancet. 2013; 381(9879):1736–46. https://doi.org/10.1016/ S0140-6736(13)60685-6 PMID: 23683640
- 8. World Health Organization, United Nations Children's Fund. Every Newborn: an action plan to end preventable newborn deaths. Geneva: World Health Organization; 2014 [cited 2017 Nov 7]. http://www.everynewborn.org/Documents/Full-action-plan-EN.pdf.
- Barnett S, Nair N, Tripathy P, Borghi J, Rath S, Costello A. A prospective key informant surveillance system to measure maternal mortality—findings from indigenous populations in Jharkhand and Orissa, India. BMC Pregnancy Childbirth. 2008; 8:6. https://doi.org/10.1186/1471-2393-8-6 PMID: 18307796
- Tripathy P, Nair N, Barnett S, Rajendra M, Josephine B, Shibanand R, et al. Effect of a participatory intervention with women's groups on birth outcomes and maternal depression in Jharkhand and Orissa, India: a cluster-randomised controlled trial. Lancet. 2010; 375(9721):1182–92. https://doi.org/10.1016/ S0140-6736(09)62042-0 PMID: 20207411
- Azad K, Barnet S, Banerjee B, Shaha S, Khan K, Rego AR, et al. Effect of scaling up women's groups on birth outcomes in three rural districts in Bangladesh: a cluster-randomised controlled trial. Lancet. 2010; 375(9721):1193–202. https://doi.org/10.1016/S0140-6736(10)60142-0 PMID: 20207412
- Fottrell E, Azad K, Kuddus A, Younes L, Shaha S, Nahar T, et al. The effect of increased coverage of participatory women's groups on neonatal mortality in Bangladesh: a cluster randomized trial. JAMA Pediatr. 2013: 167(9):816–25. https://doi.org/10.1001/jamapediatrics.2013.2534 PMID: 23689475
- Tripathy P, Nair N, Sinha R, Rath S, Gope RK, Rath S, et al. Effect of participatory women's groups facilitated by Accredited Social Health Activists on birth outcomes in rural eastern India: a cluster-randomised controlled trial. Lancet Glob Health. 2016; 4(2):e119–28. https://doi.org/10.1016/S2214-109X (15)00287-9 PMID: 26823213
- Rosato M, Mwansambo C, Lewycka S, Kazembe P, Phiri T, Malamba F, et al. MaiMwana women's groups: a community mobilisation intervention to improve mother and child health and reduce mortality in rural Malawi. Malawi Med J. 2010; 22(4):112–9. PMID: 21977831
- Rath S, Nair N, Tripathy PK, Barnett S, Rath S, Mahapatra R, et al. Explaining the impact of a women's group led community mobilisation intervention on maternal and newborn health outcomes: the Ekjut trial process evaluation. BMC Int Health Hum Rights. 2010; 10:25. <u>https://doi.org/10.1186/1472-698X-10-25 PMID: 20969787</u>
- Morrison J, Thapa R, Hartley S, Osrin D, Manandhar M, Tumbahangphe K, et al. Understanding how women's groups improve maternal and newborn health in Makwanpur, Nepal: a qualitative study. Int Health. 2010; 2(1):25–35. https://doi.org/10.1016/j.inhe.2009.11.004 PMID: 24037047
- More N, Bapat U, Das S, Alcock G, Patil S, Porel M, et al. Community mobilisation in Mumbai slums to improve perinatal care and outcomes: a cluster randomized controlled trial. PLoS Med. 2012; 9(7): e1001257. https://doi.org/10.1371/journal.pmed.1001257 PMID: 22802737
- Lewycka S, Mwansambo C, Kazembe P, Phiri T, Mganga A. A cluster-randomised controlled trial of the community effectiveness of two interventions in rural Malawi to improve health care and to reduce maternal, newborn and infant mortality. Trials. 2010; 11:88. <u>https://doi.org/10.1186/1745-6215-11-88</u> PMID: 20849613
- Manandhar D, Osrin D, Shrestha B, Mesko N, Morrison J, Tumbahangphe KM, et al. Effect of a participatory intervention with women's groups on birth outcomes in Nepal: cluster-randomised controlled trial. Lancet. 2004; 364(9438):970–9. <u>https://doi.org/10.1016/S0140-6736(04)17021-9</u> PMID: 15364188
- Lewycka S, Mwansambo C, Rosato M, Kazembe P, Phiri T, Mganga A, et al. Effect of women's groups and volunteer peer counselling on rates of mortality, morbidity, and health behaviours in mothers and children in rural Malawi (MaiMwana): a factorial, cluster-randomised controlled trial. Lancet. 2013; 381 (9879):1721–35. https://doi.org/10.1016/S0140-6736(12)61959-X PMID: 23683639
- Seward N, Osrin D, Li L, Costello A, Pulkki-Brannstrom AM, Houweling T, et al. Association between clean delivery kit use, clean delivery practices, and neonatal survival: pooled analysis of data from three sites in South Asia. PLoS Med. 2012; 9(2):e1001180. https://doi.org/10.1371/journal.pmed.1001180 PMID: 22389634

- Atkins D, Best D, Briss PA, Eccles M, Falck-Ytter Y, Flottorp S, et al. Grading quality of evidence and strength of recommendations. BMJ. 2004; 328(7454):1490. https://doi.org/10.1136/bmj.328.7454.1490 PMID: 15205295
- 23. Stata Statistical Software. Release 12. College Station (Texas): StataCorp; 2009.
- Lee K, Carlin J. Multiple imputation for missing data: fully conditional specification versus multivariate normal imputation. Am J Epidemiol. 2010; 171(5):624–32. https://doi.org/10.1093/aje/kwp425 PMID: 20106935
- Sterne J, White I, Carlin J, Spratt M, Royston P, Kenward M, et al. Multiple imputation for missing data in epidemiological and clinical research: potential and pitfalls. BMJ. 2009; 338:b2393. <u>https://doi.org/10. 1136/bmj.b2393</u> PMID: 19564179
- 26. Rubin D. Multiple imputation for nonresponse in surveys. New York: John Wiley & Sons; 1987.
- Carpenter J, Kenward M, White I. Sensitivity analysis after multiple imputation under missing at random: a weighting approach. Stat Methods Med Res. 2007; 16(3):259–75. https://doi.org/10.1177/ 0962280206075303 PMID: 17621471
- Carpenter J, Pocock S, Lamm C. Coping with missing data in clinical trials: a model-based approach applied to asthma trials. Stat Med. 2002; 21(8):1043–66. PMID: <u>11933033</u>
- Heraud-Bousquet V, Larsen C, Carpenter J, Desenclos J, Le Strat Y. Practical considerations for sensitivity analysis after multiple imputation applied to epidemiological studies with incomplete data. BMC Med Res Methodol. 2012; 12:73. https://doi.org/10.1186/1471-2288-12-73 PMID: 22681630
- Pagel C, Prost A, Lewycka S, Das S, Colbourn T, Mahapatra R, et al. Intracluster correlation coefficients and coefficients of variation for perinatal outcomes from five cluster-randomised controlled trials in low and middle-income countries: results and methodological implications. Trials. 2011; 12(1):151.
- **31.** Roy SS, Mahapatra R, Rath S, Bajpai A, Singh V, Rath S, et al. Improved neonatal survival after participatory learning and action with women's groups: a prospective study in rural eastern India. Bull World Health Organ. 2013; 91(6):426–33B. https://doi.org/10.2471/BLT.12.105171 PMID: 24052679
- Paul V, Sachdev H, Mavalankar D, Ramachandran P, Sankar MJ, Bhandari N, et al. Reproductive health, and child health and nutrition in India: meeting the challenge. Lancet. 2011; 377(9762):332–49. https://doi.org/10.1016/S0140-6736(10)61492-4 PMID: 21227494
- Rubayet S, Shahidullah M, Hossain A, Corbett E, Moran AC, Mannan I, et al. Newborn survival in Bangladesh: a decade of change and future implications. Health Policy Plan. 2012; 27(Suppl 3):iii40–56.
- Pradhan YV, Upreti SR, Pratap NKC, Ashish KC, Khadka N, Syed U, et al. Newborn survival in Nepal: a decade of change and future implications. Health Policy Plan. 2012; 27(Suppl 3):iii57–71.
- Zimba E, Kinney MV, Kachale F, Waltensperger KZ, Blencowe H, Colbourn T, et al. Newborn survival in Malawi: a decade of change and future implications. Health Policy Plan. 2012; 27(Suppl 3):iii88–103.
- Moore GF, Audrey S, Barker M, Bond L, Bonell C, Hardeman W, et al. Process evaluation of complex interventions: Medical Research Council guidance. BMJ. 2015; 350:h1258. https://doi.org/10.1136/bmj. h1258 PMID: 25791983
- Lawn J, Kinney M, Black R, Pitt C, Simon C, Kate K, et al. Newborn survival: a multi-country analysis of a decade of change. Health Policy Plan. 2012; 27(Suppl 3):iii6–28.
- Alkema L, Chou D, Hogan D, Zhang S, Moller A-B, Gemmill A, et al. Global, regional, and national levels and trends in maternal mortality between 1990 and 2015, with scenario-based projections to 2030: a systematic analysis by the UN Maternal Mortality Estimation Inter-Agency Group. Lancet. 2016; 387 (10017):462–74. https://doi.org/10.1016/S0140-6736(15)00838-7 PMID: 26584737
- Sabde Y, Diwan V, Randive B, Chaturvedi S, Sidney K, Salazar M, et al. The availability of emergency obstetric care in the context of the JSY cash transfer programme in Madhya Pradesh, India. BMC Pregnancy Childbirth. 2016; 16(1):116. https://doi.org/10.1186/s12884-016-0896-x PMID: 27193837
- 40. National Statistical Office of Malawi, ICF. Malawi Demographic and Health Survey 2015–2016. Rockville (Maryland): ICF; 2017.
- Persson LÅ, Nga NT, Målqvist M, Thi Phuong Hoa D, Eriksson L, Wallin L, et al. Effect of facilitation of local maternal-and-newborn stakeholder groups on neonatal mortality: cluster-randomized controlled trial. PLoS Med. 2013; 10(5):e1001445. https://doi.org/10.1371/journal.pmed.1001445 PMID: 23690755
- 42. Hanson C, Kujala S, Waiswa P, Marchant T, Schellenberg J. Community-based approaches for neonatal survival: meta-analyses of randomized trial data. Bull World Health Organ. 2017; 95(6):453–64C. https://doi.org/10.2471/BLT.16.175844 PMID: 28603312
- Every Woman Every Child. Global Strategy for Women's, Children's and Adolescents' Health (2016– 2030). Geneva: World Health Organization; 2015.
- Marston C, Hinton R, Kean S, Baral S, Ahuja A, Costello A, et al. Community participation for transformative action on women's, children's and adolescents' health. Bull World Health Organ. 2016; 94 (5):376–82. https://doi.org/10.2471/BLT.15.168492 PMID: 27152056